UNITED STATES SECURITIES AND EXCHANGE COMMISSION Washington, D.C. 20549

			FORM 10-K	,	
(Mark O	ne)				
x	ANNUAL REPORT PU 1934	RSUANT TO	SECTION 13 OR 15(d) OF THE SECURITIES EXCHANGE ACT (OF
		For the fisc	cal year ended Dece	mber 31, 2020	
			or		
	TRANSITION REPORT OF 1934	PURSUANT	TO SECTION 13 OR	15(d) OF THE SECURITIES EXCHANGE A	CT
		For the t	ransition period fro	m to	
		Comm	ission File Number	001-37565	
		Nov	oCure Lii	mited	
			of Registrant as Specif		
	Jersey (State or Other Jui	risdiction of		98-1057807 (I.R.S. Employer	
	Incorporation or Or	gamzauom)	No. 4 The Forum Grenville Street	Identification No.)	
		(Address of	St. Helier, Jersey JE2 4 Principal Executive Offices, in		
	Reg	•	e number, including area co		
		Securities reg	gistered pursuant to Sectio	n 12(b) of the Act:	
	Title of each	class	Trading Symbol(s)	Name of each exchange on which registered	
	Ordinary shares, no par	value per share	NVCR	NASDAQ Global Select Market	
		Securities reg	gistered pursuant to Sectio	n 12(g) of the Act:	
			None (Title of Class)		
ı	ndicate by check mark if the rec	jistrant is a well-k	nown seasoned issuer, as	defined in Rule 405 of the Securities Act. Yes 🗷 No	
I	ndicate by check mark if the reg	jistrant is not requ	ired to file reports pursuan	t to Section 13 or Section 15(d) of the Act. Yes $\ \square$ No	0 🗷
Exchang	-	ling 12 months (o	r for such shorter period th	ed to be filed by Section 13 or 15(d) of the Securities at the registrant was required to file such reports), and	
to Rule		5 of this chapter)		very Interactive Data File required to be submitted pursuonths (or for such shorter period that the registrant was	uant
compan		ny. See the defini	tions of "large accelerated	accelerated filer, a non-accelerated filer, a smaller repor filer," "accelerated filer," "smaller reporting company" an	
Large a	accelerated filer			Accelerated filer	
Non-ac	celerated filer			Smaller reporting company	
				Emerging Growth Company	
				elected not to use the extended transition period for to Section 13(a) of the Exchange Act.	

Indicate by check mark whether the registrant has filed a report on and attestation to its management's assessment of the effectiveness of its internal control over financial reporting under Section 404(b) of the Sarbanes-Oxley Act (15 U.S.C. 7262(b)) by the registered public accounting firm that prepared or issued its audit report.

Indicate by check mark whether the registrant is a shell company (as defined in Rule 12b-2 of the Exchange Act). Yes $\ \square$ No $\ \boxtimes$

The aggregate market value of the outstanding common equity of the registrant held by non-affiliates as of the last business day of the registrant's most recently completed second fiscal quarter was \$2,773,948,801.

The number of shares of the registrant's ordinary shares outstanding as of February 22, 2021 was 102,411,738.

DOCUMENTS INCORPORATED BY REFERENCE

Portions of the registrant's definitive proxy statement for its 2020 annual meeting of shareholders are incorporated by reference into Items 10, 11, 12, 13, and 14 of Part III of this Form 10-K. Such definitive proxy statement will be filed with the Securities and Exchange Commission within 120 days after the end of the registrant's fiscal year ended December 31, 2020.

TABLE OF CONTENTS

		Page				
Cautionary Note Regarding Forward-Looking Statements						
Summary	of Risk Factors	iv				
	PART I					
Item 1.	Business	1				
Item 1A.	Risk Factors	20				
Item 1B.	Unresolved Staff Comments	45				
Item 2.	Properties	45				
Item 3.	Legal Proceedings	46				
Item 4.	Mine Safety Disclosures	46				
PART II						
Item 5.	Market for Registrant's Common Equity, Related Stockholder Matters and Issuer Purchases of Equity Securities	48				
Item 6.	Selected Financial Data	49				
Item 7.	Management's Discussion and Analysis of Financial Condition and Results of Operations	50				
Item 7A.	Quantitative and Qualitative Disclosures About Market Risk					
Item 8.	Financial Statements	63				
Item 9.	Changes in and Disagreements With Accountants on Accounting and Financial Disclosure	101				
Item 9A.	Controls and Procedures	101				
Item 9B.	Other Information	101				
	PART III					
Item 10.	Directors, Executive Officers and Corporate Governance	102				
Item 11.	Executive Compensation	102				
Item 12.	Security Ownership of Certain Beneficial Owners and Management and Related Stockholder Matters	102				
Item 13.	Certain Relationships and Related Transactions, and Director Independence	102				
Item 14.	Principal Accountant Fees and Services	102				
	PART IV					
Item 15.	Exhibits and Financial Statement Schedules	103				
Item 16.	6. Form 10-K Summary					
SIGNATURES						

CAUTIONARY NOTE REGARDING FORWARD-LOOKING STATEMENTS

In addition to historical facts or statements of current condition, this report contains forward-looking statements within the meaning of Section 27A of the Securities Act of 1933, as amended, and Section 21E of the Securities Exchange Act of 1934, as amended. Forward-looking statements contained in this report are based on our current plans, expectations, hopes, beliefs, intentions or strategies concerning future developments and their impact on us. Forward-looking statements contained in this report constitute our expectations or forecasts of future events as of the date this report was filed with the Securities and Exchange Commission and are not statements of historical fact. You can identify these statements by the fact that they do not relate strictly to historical or current facts. Such statements may include words such as "anticipate," "will," "estimate," "expect," "project," "intend," "should," "plan," "believe," "hope," and other words and terms of similar meaning in connection with any discussion of, among other things, future operating or financial performance, strategic initiatives and business strategies, regulatory or competitive environments, our intellectual property and research and development related to our Tumor Treating Fields ("TTFields") delivery systems marketed under various brand names, including "Optune," "Optune Lua," and software, tools and other items to support and optimize the delivery of TTFields (collectively, the "Products"). In particular, these forward-looking statements include, among others, statements about:

- our research and development, clinical trial and commercialization activities and projected expenditures;
- the further commercialization of our Products for current and future indications;
- our business strategies and the expansion of our sales and marketing efforts in the United States ("U.S.") and in other countries;
- the market acceptance of our Products for current and future indications by patients, physicians, third-party
 payers and others in the healthcare and scientific community;
- our plans to pursue the use of our Products for the treatment of indications other than glioblastoma ("GBM") and malignant pleural mesothelioma ("MPM");
- our estimates regarding revenues, expenses, capital requirements and needs for additional financing;
- our ability to obtain regulatory approvals for the use of our Products in indications other than GBM and MPM;
- our ability to acquire from third-party suppliers the supplies needed to manufacture our Products;
- our ability to manufacture adequate supply;
- our ability to secure and maintain adequate coverage from third-party payers to reimburse us for our Products for current and future indications;
- our ability to receive payment from third-party payers for use of our Products for current and future indications;
- · our ability to maintain and develop our intellectual property position;
- our ability to manage the risks associated with business disruptions caused by natural disasters, extreme
 weather events, pandemics such as the COVID-19 (coronavirus) or international conflict or other disruptions
 outside of our control;
- our cash needs; and
- our prospects, financial condition and results of operations.

These forward-looking statements involve a number of risks and uncertainties (some of which are beyond our control) or other assumptions that may cause actual results or performance to be materially different from those expressed or implied by these forward-looking statements. Should one or more of these risks or uncertainties materialize, or should any of our assumptions prove incorrect, actual results may vary in material respects from

those projected in these forward-looking statements. Factors which may cause such differences to occur include those risks and uncertainties set forth under Part I, Item IA, Risk Factors, of this Annual Report on Form 10-K, as well as other risks and uncertainties set forth from time to time in the reports we file with the U.S. Securities and Exchange Commission the ("SEC"). We do not intend to update publicly any forward-looking statement, whether as a result of new information, future events or otherwise, except as required by law.

Summary of Risk Factors

The following is a summary of some of the risks and uncertainties that could materially adversely affect our business, financial condition and results of operations. You should read this summary together with the more detailed description of each risk factor contained below.

Risks relating to the manufacturing, marketing and sales of our products

- We currently have only two products approved for use for specific indications. Our ability to expand our
 product line and their uses requires regulatory approval, which is costly and requires significant time and
 effort to obtain.
- To date, we have generated only limited operating profits, and we have a history of incurring substantial operating losses. As we expand, we may experience difficulties managing our growth.
- To obtain approvals for new products and indications and to continue to market our existing products, we are required to conduct preclinical and clinical trials and other testing. Our clinical trials could be delayed or otherwise adversely affected by many factors, including difficulties in enrolling patients and problems with third-party providers. Continued testing of our products may not yield successful results and could reveal currently unknown safety hazards associated with our products. We may choose to, or may be required to, suspend, repeat or terminate our clinical trials if they are not conducted in accordance with regulatory requirements, the results are negative or inconclusive or the trials are not well designed.
- Our products do not have a significant history in the marketplace, as a result we may have difficulty:
 - developing an adequate sales and marketing organization or contracting with third parties to assist us in doing so;
 - achieving market acceptance of our products by healthcare professionals, patients and/or thirdparty payers; and
 - securing and maintaining adequate coverage and reimbursement from third-party payers, including governmental agencies in the countries where we market our products.
- We depend on single-source suppliers for some of our components, the loss of which could prevent or delay shipments of our products to customers or delay our clinical trials.
- Quality control problems with respect to materials supplied by third-party suppliers could prevent or delay shipments of our products to customers or delay our clinical trials.
- We face competition from numerous competitors.
- Because of the specialized nature of our business, the termination of relationships with our key employees, consultants and advisors may be detrimental to our business.
- Product liability suits, whether or not meritorious, could be brought against us and result in expensive and time-consuming litigation, payment of substantial damages and/or expenses and an increase in our insurance rates.
- Other future litigation and regulatory actions could have a material adverse impact on the Company.
- We are subject to fluctuations in global economic, political, environmental, and industry conditions, some of which may be unfavorable, including as a result of the COVID-19 pandemic.
- Our products and infrastructure face certain risks, including from cyber security breaches and data leakage. We are also subject to privacy and data security laws.

Risks relating to the regulation of our business


- Legislative and regulatory changes in the U.S. and in other countries regarding healthcare and governmentsponsored programs may adversely affect us.
- We are subject to extensive post-marketing regulation by the U.S. Federal Drug Administration ("FDA") and comparable authorities in other jurisdictions, which could cause us to incur significant costs to maintain compliance.
- Modifications to our products may require regulatory approvals and our regulators may not agree with our
 conclusions regarding whether new approvals are required. Regulatory authorities may require us to cease
 promoting or to recall the modified versions of our products until such approvals are obtained.
- In addition to FDA requirements, we will spend considerable time and money complying with other federal, state, local and foreign rules, regulations and guidance.
- If we, our collaborative partners, our contract manufacturers, or our component suppliers fail to comply with regulations, the manufacturing and distribution of our products could be interrupted.
- Our products could be subject to recalls that could harm our reputation and financial results.
- If our products cause or contribute to a death or a serious injury, or malfunction in certain ways, we will be subject to medical device reporting regulations, which can result in voluntary corrective actions or agency enforcement actions.
- We are not permitted to promote the use of our products for unapproved or off-label uses.
- The United Kingdom's exit from the EU could adversely impact our business.
- Changes in tax or other laws, regulations or treaties, or adverse determinations by governmental authorities could increase our tax burden or subject our shareholders to additional taxes.
- We are affected by and subject to environmental laws and regulations that could be costly to comply with or that may result in costly liabilities.
- Safety issues concerning lithium-ion batteries could have a material adverse impact on our business.

Risks relating to intellectual property

- If we fail to protect, sustain, further build and enforce our intellectual property rights, competitors may be able to develop competing therapies.
- Intellectual property litigation and disputes may cause us to incur substantial costs, divert attention from the
 management of our business, harm our reputation, or require us to remove certain products from the
 market.
- Changes in U.S. patent law could impair our ability to protect our delivery systems.

Risks relating to our ordinary shares and capital structure

- The market price for our ordinary shares may be volatile, which could result in substantial losses.
- Our ordinary shares are issued under the laws of Jersey, which may not provide the level of legal certainty and transparency afforded by incorporation in a U.S. state.
- U.S. shareholders may not be able to enforce civil liabilities against us.
- We have borrowed a significant amount of debt and have the ability to borrow additional debt in the future.
- Transactions relating to our convertible notes may dilute the ownership interest of existing shareholders, or may otherwise depress the price of our ordinary shares.



ITEM 1. BUSINESS

Overview

We are a global oncology company with a proprietary platform technology called Tumor Treating Fields ("TTFields"), which are electric fields tuned to specific frequencies that disrupt cancer cell division. Our key priorities are to drive commercial adoption of Optune and Optune Lua, our commercial TTFields delivery systems, and to advance clinical and product development programs intended to extend overall survival in some of the most aggressive forms of cancer.

Optune is approved by the U.S. Food and Drug Administration ("FDA") under the Premarket Approval ("PMA") pathway for the treatment of adult patients with newly diagnosed gioblastoma ("GBM") in combination with temozolomide, a chemotherapy drug, and for adult patients with GBM following confirmed recurrence after chemotherapy as monotherapy treatment. We also have approval or a CE certificate to market Optune for the treatment of GBM in the European Union ("EU"), Japan and certain other countries. We market Optune in the U.S., Austria, Germany, Israel, Japan, Sweden and Switzerland, which we refer to as our "active markets." With respect to GBM, our sales and marketing efforts are principally focused on driving adoption with both neuro-oncologists and radiation oncologists. We are expanding our commercial operations into France with an initial focus on developing key opinion leader relationships in GBM and establishing a path to reimbursement for our Products.

Optune Lua is approved by the FDA under the Humanitarian Device Exemption ("HDE") pathway to treat malignant pleural mesothelioma ("MPM") in combination with standard chemotherapies. We have received CE certification to market Optune Lua (under the name "NovoTTF-100L") in the EU and Switzerland. We currently market Optune Lua in the U.S., and are evaluating plans to expand access to our therapy for MPM patients in other markets. With respect to MPM, our commercial efforts are principally focused on generating awareness and on establishing a dialogue with third-party payers around access to Optune Lua.

We believe the mechanism of action behind TTFields therapy may be broadly applicable to solid tumor cancers. Currently, we are conducting phase 3 pivotal trials evaluating the use of TTFields in brain metastases from non-small cell lung cancer ("brain metastases"), non-small cell lung cancer ("NSCLC"), ovarian cancer and pancreatic cancer. In 2020, we enrolled our first patient in our global phase 4 TRIDENT trial to test the potential survival benefit of initiating Optune concurrent with radiation therapy versus following radiation therapy in patients with newly diagnosed GBM. We are also conducting phase 2 pilot trials evaluating the use of TTFields in liver cancer and gastric cancer, as well as testing the potential incremental survival benefit of TTFields delivered using high-intensity arrays versus standard arrays. We anticipate expanding our clinical pipeline over time to study the safety and efficacy of TTFields for additional solid tumor indications and combinations with other cancer treatment modalities. In the second quarter of 2021, we plan to launch the KEYNOTE B36 trial ("KEYNOTE B36"), a phase 2 pilot trial to study TTFields with pembrolizumab in first-line NSCLC through our clinical trial collaboration with MSD (a tradename of Merck & Co., Inc.).

Our therapy is delivered through a medical device and we continue to advance our Products with the intention to extend survival and maintain quality of life for patients. We have several product development programs underway that prioritize impact on both TTFields dose and patient ease of use. Our intellectual property portfolio contains over 185 issued patents and numerous patent applications pending worldwide. We believe we own global commercialization rights to our Products in oncology and are well-positioned to extend those rights into the future as we continue to find innovative ways to improve our Products.

In 2018, we granted Zai Lab (Shanghai) Co., Ltd. ("Zai") a license to commercialize Optune in China, Hong Kong, Macau and Taiwan ("Greater China") under a License and Collaboration Agreement (the "Zai Agreement"). The Zai Agreement also establishes a development partnership intended to accelerate the development of TTFields in multiple solid tumor cancer indications. For additional information, see Note 12 to the Consolidated Financial Statements.

Our ordinary shares are quoted on the NASDAQ Global Select Market under the symbol "NVCR." We were incorporated in the Bailiwick of Jersey in 2000. Our principal operations are located in Switzerland, the U.S. and Israel.

Our therapy

When cancer develops, rapid and uncontrolled division of unhealthy cells occurs. Electrically charged proteins within the cell are critical for cell division, making the rapidly dividing cancer cells vulnerable to electrical

interference. TTFields therapy is a cancer treatment that uses electric fields tuned to specific frequencies to disrupt cancer cell division.

All cells are surrounded by a bilipid membrane, which separates the interior of the cell, or cytoplasm, from the space around it. This membrane prevents low frequency electric fields from entering the cell. TTFields, however, have a unique frequency range, between 100 to 500 kHz, enabling the electric fields to penetrate the cancer cell membrane. As healthy cells differ from cancer cells in their division rate, geometry and electric properties, the frequency of TTFields can be tuned to specifically affect the cancer cells while leaving healthy cells mostly unaffected.

Whether cells are healthy or cancerous, cell division, or mitosis, is the same. When mitosis starts, charged proteins within the cell, or microtubules, form the mitotic spindle. The spindle is built on electric interaction between its building blocks. During division, the mitotic spindle segregates the chromosomes, pulling them in opposite directions. As the daughter cells begin to form, electrically polarized molecules migrate towards the midline to make up the mitotic cleavage furrow. The furrow contracts and the two daughter cells separate. TTFields can interfere with these conditions. When TTFields are present in a dividing cancer cell, they cause the electrically charged proteins to align with the directional forces applied by the field, thus preventing the mitotic spindle from forming. Electrical forces also interrupt the migration of key proteins to the cell midline, disrupting the formation of the mitotic cleavage furrow. Interfering with these key processes disrupts mitosis and can lead to cell death.

Our track record of fundamental scientific research extends across two decades and, in all of our preclinical research to date, TTFields has demonstrated a consistent anti-mitotic effect. Research is ongoing to further refine our understanding of the multi-pronged mechanism of action of TTFields. In addition to its anti-mitotic effect, TTFields has been shown to inhibit DNA damage repair, to induce autophagy, to reduce cell migration and invasion, to increase cell membrane permeability and disrupt the blood-brain barrier, and to induce immunogenic cell death. Beyond our internal research efforts, we provide independent researchers with preclinical laboratory bench systems, known as inovitro™ and inovivo™, and we grant funding to support basic and translational research on TTFields. We also support independent research through our Investigator-Sponsored Trials and Preclinical Material Transfer Agreement programs in order to enhance our understanding of the optimal use of TTFields.

TTFields is intended principally for use in combination with other standard-of-care cancer treatments. There is a growing body of evidence that supports TTFields' broad applicability with certain other cancer therapies, including radiation therapy, certain chemotherapies and certain immunotherapies. In our clinical research and commercial experience to date, TTFields has exhibited no systemic toxicity, with mild to moderate skin irritation being the most common side effect.

Our technology

TTFields therapy is delivered through a portable medical device. The complete delivery system, called Optune or Optune Lua, includes a portable electric field generator, arrays, rechargeable batteries and accessories. Sterile, single-use arrays are placed directly on the skin in the region surrounding the tumor and connected to the electric field generator to deliver therapy. Arrays are changed when hair growth or the hydrogel reduces array adhesion to the skin. The therapy is designed to be delivered continuously throughout the day and night, and efficacy is strongly correlated to time on therapy. When the device is turned on, TTFields are continuously generated within the specific region of the body covered by the arrays. Healthy tissues located outside of this region remain unaffected by the therapy. The electric field generator can be run from a standard power outlet or carried with a battery in a specially designed bag that we provide to patients.

We plan to use the same field generator technology across all indications for which our Products are approved. We plan to specifically target individual solid tumor types by optimizing field generator parameters such as frequency and power output. Our arrays have been developed and are in use, either commercially or clinically, for application on the head, chest and abdomen.

Through engineering efforts, we plan to continue to advance our Products to optimize TTFields therapy for patients. We have several product development programs underway intended to extend survival and maintain quality of life. Our development programs will prioritize impact on both TTFields dose and patient ease of use and are primarily focused on enhancements to the field generator, arrays and software applications. We are developing a third generation device to optimize the use of electric fields to treat tumors, next generation arrays to be more flexible and deliver higher intensities, next generation array layout planning software, and patient-centered software to support larger patient populations in multiple indications. Over time, we may have the opportunity to optimize the energy delivered to individual patients, potentially improving efficacy. Any enhancements will be subject to applicable regulatory reviews and approvals.

Our commercial business

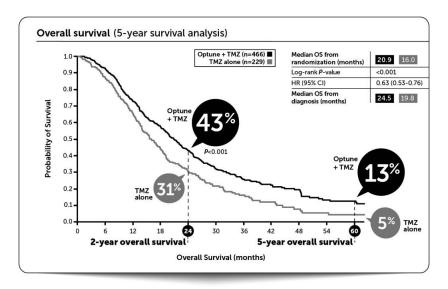
Optune is currently marketed in our active markets for the treatment of GBM, the most common form of primary brain cancer and an aggressive disease for which there are few effective treatment options. Optune Lua is currently marketed in the U.S. for the treatment of MPM, a rare cancer that has been strongly linked to asbestos exposure. Our first commercial priority in each active market is to generate awareness of our Products and our clinical trial data

Treatment of newly diagnosed GBM

In 2015, we received FDA approval to market Optune for the treatment of adult patients with newly diagnosed supratentorial GBM in combination with temozolomide. The FDA approved Optune for newly diagnosed GBM based on the EF-14 trial ("EF-14"), which was a randomized, phase 3 pivotal clinical trial which compared, post radiation, Optune plus temozolomide versus temozolomide alone for the treatment of newly diagnosed GBM. The primary endpoint of the trial was progression-free survival and a powered secondary endpoint was overall survival.

In EF-14, Optune plus temozolomide demonstrated unprecedented five-year survival results. Median overall survival was extended by nearly five months (median overall survival of 20.9 months versus 16.0 months for temozolomide alone). Median progression-free survival was extended by 2.7 months to 6.7 months for Optune plus temozolomide from 4.0 months for temozolomide alone. The final EF-14 data were published in JAMA in 2017.

The following graph presents the overall survival data in the intent-to-treat population from our five-year analysis:



The extension of progression-free and overall survival in patients receiving Optune in combination with temozolomide in EF-14 was not specific to any prognostic subgroup or tumor genetic marker and was consistent regardless of MGMT methylation status, extent of resection, age, performance status or gender. Optune was safely combined with temozolomide with no significant increase in serious adverse events compared with temozolomide alone. The most common side effect related to Optune was mild to moderate skin irritation.

Quality of life data from a pre-specified analysis of EF-14 demonstrated that patients treated with Optune and temozolomide maintained quality of life over time and across predefined daily-functioning domains. Both healthcare professionals and patients reported stable quality of life evaluation scores up to one year of Optune use. Physical, role, social, emotional and cognitive functioning for patients treated with Optune and temozolomide all remained stable and comparable with patients treated with temozolomide alone.

In 2018, the National Comprehensive Cancer Network Clinical Practice Guidelines in Oncology® (NCCN Guidelines®) for Central Nervous Systems Cancers were updated to include alternating electric fields therapy (Optune) in combination with temozolomide following standard brain radiation therapy with concurrent temozolomide as a Category 1 recommended postoperative adjuvant treatment option for patients with newly diagnosed supratentorial GBM.

A post-hoc analysis of EF-14 showed that more time on Optune predicted increased survival in GBM patients. An Optune monthly usage threshold as low as 50 percent correlated with significantly improved outcomes in patients

treated with Optune together with temozolomide compared to patients treated with temozolomide alone. The greater the patients' monthly usage of Optune, the better their outcomes. Patients who used Optune more than 90 percent of the time (n=43) had the greatest chance of survival: a median survival of 24.9 months from randomization and a five-year probability of survival of 29.3 percent.

In 2019, a separate post-hoc analysis of EF-14 showed that higher intensities at the tumor bed were associated with increased survival in GBM patients. Patients treated with Optune at higher intensities (greater than or equal to 1.06 V/cm; n=119) had a median overall survival of 24.3 months compared to a median overall survival of 21.6 months for patients treated with Optune at lower intensities (less than 1.06 V/cm; n=221).

In these analyses, both time on therapy and higher levels of energy (power loss density) were associated with improved overall survival, independent of each other. In addition, patients who used Optune at least 18 hours per day at higher energy levels (n=78) had a median overall survival of 25.1 months (95% CI 20.8-39.4).

Treatment of recurrent GBM

We initially received FDA approval for Optune in 2011 for use as a monotherapy treatment for adult patients with GBM, following confirmed recurrence after chemotherapy. The FDA approved Optune based on the EF-11 trial ("EF-11"), a randomized, phase 3 pivotal clinical trial.

EF-11 was a multi-center, active controlled clinical trial of 237 adults with recurrent GBM. Participants received either Optune as a monotherapy (n=120) or the physician's choice of chemotherapy (n=117). Chemotherapies chosen for the active control arm included mainly bevacizumab, nitrosoureas and temozolomide. The primary endpoint was superiority in overall survival. Overall survival for patients treated with Optune alone and active chemotherapy was 6.6 months and 6.0 months, respectively (p=0.27: HR = 0.86). The trial demonstrated that Optune provided clinically comparable survival with an overall better quality of life.

More objective radiological responses were observed in the Optune group than in the active control chemotherapy group (14 patients versus 7 patients). Three patients in the Optune alone arm had a complete response versus no patients in the active chemotherapy arm.

In 2020, the FDA-mandated EF-19 post-approval registry trial confirmed the effectiveness and safety of Optune as monotherapy and further strengthened Optune's clinical profile in recurrent GBM. The EF-19 trial studied Optune as a monotherapy for the treatment of recurrent GBM in 192 patients compared to the 117 recurrent GBM patients who received best standard of care chemotherapy in Novocure's EF-11 registration trial. Optune as monotherapy reduced the risk of death with fewer adverse events compared to best standard of care chemotherapy. For patients who received at least one course of therapy, Optune prolonged survival by a median 1.7 months. No new safety signals were noted.

Treatment of MPM

In 2019, we received FDA approval via the HDE pathway to market Optune Lua (then known as NovoTTF-100L) for the treatment of adult patients with unresectable, locally advanced or metastatic MPM concurrent with pemetrexed and platinum-based chemotherapy. The FDA approved Optune Lua for MPM based on the STELLAR trial ("STELLAR"). STELLAR was a single-arm, open-label, multi-center trial designed to test the safety and efficacy of Optune in combination with pemetrexed combined with cisplatin or carboplatin in patients with unresectable, previously untreated MPM. The trial was powered to prospectively determine the overall survival in patients treated with Optune Lua plus chemotherapy. Secondary endpoints included overall response rate (per mRECIST criteria), progression-free survival and safety.

STELLAR investigated safety and efficacy among 80 patients treated with Optune Lua plus standard of care chemotherapy. In STELLAR, the median overall survival was 18.2 months (95% CI, 12.1-25.8 months) across all patients treated with Optune Lua plus chemotherapy. The median overall survival was 21.2 months for patients with epithelioid MPM (n=53) and 12.1 months for patients with non-epithelioid MPM (n=27). 62% of patients enrolled in STELLAR who used Optune Lua plus chemotherapy were still alive at one year, with 42% of patients alive at two years. The disease control rate in patients with at least one follow-up CT scan performed (n=72) was 97%. 40% of patients had a partial response, 57% had stable disease, and 3% had progressive disease. The median progression-free survival was 7.6 months (95% CI, 6.7-8.6 months).

There was no increase in serious systemic adverse events when Optune Lua was added to chemotherapy. Mild-to-moderate skin irritation was the only device-related side effect with Optune Lua. The STELLAR data were published in *The Lancet Oncology* in 2019.

Our commercial markets

We have built a commercial organization and market Optune for the treatment of GBM in the U.S., Austria, Germany, Israel, Japan, Sweden and Switzerland, which we refer to as our active markets. We have also built a commercial organization to market Optune Lua for the treatment of MPM in the U.S.

In 2021, we estimate that approximately:

- 15,000 people will be diagnosed with GBM or tumors that typically progress to GBM in the U.S. Of this
 population, we estimate that approximately 11,200 patients are candidates for treatment with Optune based
 upon the rate of disease progression and medical eligibility. We estimate that approximately 8,200 of eligible
 patients will actively seek treatment.
- 4,600 people will be diagnosed with GBM or tumors that typically progress to GBM in Germany. Of this
 population, we estimate that approximately 3,400 patients are candidates for treatment with Optune based
 upon the rate of disease progression and medical eligibility. We estimate that approximately 2,500 of eligible
 patients will actively seek treatment.
- 2,200 people will be diagnosed with GBM or tumors that typically progress to GBM in Japan. Of this
 population, we estimate that approximately 1,600 patients are candidates for treatment with Optune based
 upon the rate of disease progression and medical eligibility. We estimate that approximately 1,200 of eligible
 patients will actively seek treatment.
- 1,600 people will be diagnosed with GBM or tumors that typically progress to GBM in our other active
 markets: Austria, Israel, Sweden and Switzerland. Of this population, we estimate that approximately 1,200
 patients are candidates for treatment with Optune based upon the rate of disease progression and medical
 eligibility. We estimate that approximately 900 of eligible patients will actively seek treatment.

In 2021, we estimate that approximately 3,000 people are diagnosed with malignant mesothelioma in the U.S. each year. Of this population, we estimate that approximately 1,600 patients are candidates for treatment with Optune Lua based upon the rate of disease progression and medical eligibility.

We believe there are many more patients who could benefit from treatment with TTFields than are currently on therapy. We continue to focus on increasing penetration for GBM in our active markets and on successfully expanding our MPM business in the U.S. In the future, we anticipate strategically expanding into additional geographic markets and additional indications, pending regulatory approval.

Commercial execution

As of December 31, 2020, we had 84 sales force colleagues globally. Healthcare providers must undergo a certification training in order to prescribe our Products.

As of December 31, 2020, we trained more than 3,700 GBM prescribers in our active markets. With respect to the treatment of GBM, our sales and marketing efforts are principally focused on driving adoption with both neuro-oncologists and radiation oncologists. In certain countries, neurosurgeons and medical oncologists also drive adoption. We continue to focus on driving key academic center engagement in our active markets.

As of December 31, 2020, we trained more than 130 MPM prescribers in the U.S. With respect to the treatment of MPM, our sales and marketing efforts are principally focused on certification training, supporting the required Institutional Review Board approval process, and driving awareness among radiation oncologists and thoracic oncologists. We believe the benefit of our education efforts will extend beyond MPM to future indications treated by the same prescribers and that radiation oncologists will continue to play an increasingly important role in driving adoption of our Products in both current and future indications.

We currently operate as a direct-to-patient distributor of our Products in all active markets except for Japan. In Japan, we distribute Optune through hospitals and provide patient support services under a contractual arrangement with the hospital. Once an eligible patient is identified by a certified prescriber, the healthcare provider's office submits a prescription order form and supporting documentation to us. We employ a team of Device Support Specialists who provide technical training to the patient and any caregivers. Once treatment is initiated, we provide 24/7 technical support for patients and caregivers as well as assistance with insurance reimbursement. We also provide the healthcare provider and the patient with a usage report for monitoring patient

time on therapy. We believe we have the experience, expertise and infrastructure to scale our sales and marketing efforts in our active markets. In addition to our commercial organization, we believe we have established a scalable supply chain.

Billing and reimbursement

We provide our Products directly to patients following receipt of a prescription order and a signed patient service agreement (except in Japan as described above). The number of active patients on therapy and the amount of net revenue recognized per active patient are our principal revenue drivers. An active patient is a patient who is receiving treatment under a commercial prescription order as of the measurement date, including patients who may be on a temporary break from treatment and who plan to resume treatment in less than 60 days. Growth in the number of active patients is a factor of both new patient starts and treatment duration. Median treatment duration differs based upon the patient's clinical diagnosis.

We bill payers a single monthly fee for a month of therapy and we bear the financial risk of securing payment from third-party payers and patients in all markets except for Japan. We distribute our Products through hospitals in Japan with the hospitals receiving reimbursement from the government-mandated insurance program and in turn contracting with us for the equipment, supplies and services necessary to treat patients with our Product.

Currently, the monthly list price for our therapy in the U.S. is \$21,000 and we have set list prices in our other active markets that are approximately equivalent to this price, subject to currency fluctuations. We typically negotiate discounts from our list price with healthcare payers, and in certain cases we accept government-mandated discounts from our list prices in order to secure reimbursement for our Products.

We continue to work with payers to expand access to Optune for patients with GBM. As of December 31, 2020, we have received national reimbursement for Optune in Austria, Germany, Israel, Japan, Sweden and Switzerland, where coverage becomes effective on April 1, 2021.

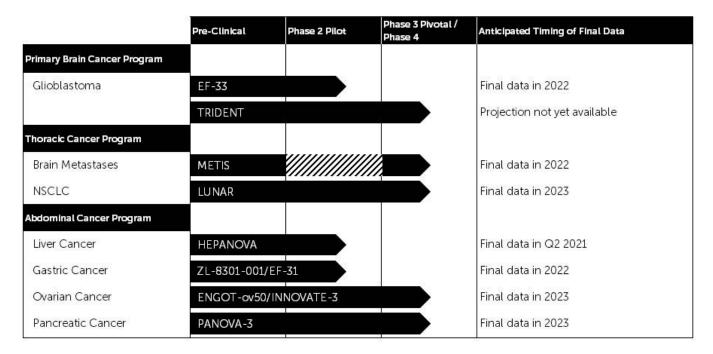
In the U.S., a substantial majority of Americans with private health insurance had coverage of Optune for newly diagnosed GBM and/or recurrent GBM as of December 31, 2020. As of September 2019, Americans who are beneficiaries of the Medicare fee-for-service program also have coverage of Optune for newly diagnosed GBM. Our team is focused on working through the typical administrative ramp-up with Medicare to ensure that we realize the full financial benefit as soon as possible. We are actively appealing Medicare fee-for-service coverage denials up to and including the Administrative Law Judge ("ALJ") process with Centers for Medicare and Medicaid Services ("CMS").

We are engaged in an initial dialogue with certain payers regarding access to Optune Lua for patients with MPM. We anticipate that MPM claims during initial commercialization will go through an appeal process with payers, similar to our early experience with GBM. We anticipate that our ability to gain meaningful coverage for Optune Lua will be dependent on inclusion in the relevant clinical guidelines for MPM.

Our development pipeline

Based on the results of our preclinical research, we have developed a pipeline strategy to advance TTFields through phase 2 pilot, phase 3 pivotal trials and phase 4 post-marketing studies across multiple solid tumor types. We anticipate expanding our clinical pipeline over time to include additional solid tumor cancer indications.

Current Development Pipeline



The solid tumor cancers subject to our phase 2 pilot, phase 3 pivotal, and phase 4 post-marketing trials, as well as the trials themselves, are described in greater detail below.

Glioblastoma

We continue to conduct research in our approved indications to further advance the scientific evidence supporting the use of TTFields in GBM and to gather additional information about our therapy's optimal use.

EF-33 phase 2 pilot trial

In 2020, we enrolled the first patient in our EF-33 trial, an open-label, single-arm phase 2 pilot clinical trial to study if Optune delivered at 200 kHz to the brain using high-intensity arrays in the treatment of recurrent GBM significantly improves the clinical outcomes of patients compared to using standard transducer arrays. The primary endpoint is progression-free survival. Secondary endpoints include overall survival, progression-free survival rate at six months, overall survival rate at one year and two years, overall radiological response, and severity and frequency of adverse events. All comparisons will be made against historical control data from the EF-11 study. EF-33 is expected to enroll 25 patients and we anticipate data will be available in 2022.

TRIDENT phase 4 post-marketing trial

In 2020, we enrolled the first patient in our TRIDENT trial ("TRIDENT"), a phase 4 post-marketing trial testing the potential survival benefit of initiating Optune concurrent with radiation therapy in patients with newly diagnosed GBM. The primary endpoint is overall survival. Secondary endpoints include progression-free survival, survival rates at one and two years, overall radiological response, severity and frequency of adverse effects, pathological changes in resected GBM tumors post treatment, quality of life, and correlation of overall survival to TTFields dose. TRIDENT is designed to accrue 950 patients with 24 months minimum follow-up after the last patient enrolled.

Brain metastases

Metastatic cancer is cancer that has spread from the place where it first started to another place in the body. In metastasis, cancer cells break away from where they first formed (the primary cancer), travel through the blood or lymph system, and form new tumors (the metastatic tumors) in other parts of the body. The exact incidence of brain metastases is unknown because no national cancer registry documents brain metastases, and estimates from scientific literature vary greatly based on the study methodology applied. It is estimated that between 100,000 and

240,000 new cases are diagnosed in the U.S. each year with brain metastases estimated to occur in between 10% to 40% of all cancer patients.

Brain metastases are commonly treated with a combination of surgery and radiation. Chemotherapy is often given for the primary tumor, but many chemotherapy agents do not cross the blood brain barrier and are thus ineffective in the treatment of brain metastases. When brain metastases appear, they are either surgically removed or treated with radiation using stereotactic radiosurgery ("SRS") when possible. Whole brain radiation therapy, although effective in delaying progression or recurrence of brain metastases when given either before or after SRS, is associated with neurotoxicity with a significant decline in cognitive functioning. Thus, whole brain radiation therapy is often delayed until later in the disease course and is often used as a last resort. This practice results in a window of unmet need after localized surgery and SRS are used and before whole brain radiation therapy is administered to delay or prevent the additional spread of brain metastases.

METIS phase 3 pivotal trial

In 2016, we enrolled the first patient in our METIS trial ("METIS"), a phase 3 pivotal trial testing the effectiveness of SRS plus TTFields compared to SRS alone in patients with brain metastases resulting from NSCLC. It is estimated that between 20 to 40% of patients with NSCLC develop brain metastases, with an estimated 38,000 to 77,000 patients diagnosed each year in the U.S. with brain metastases resulting from NSCLC. The primary endpoint of METIS is time to first intracranial progression. Secondary endpoints include, among others, time to neurocognitive failure, overall survival and radiological response rate following study treatments. The study is designed to accrue 270 patients with data analyzed 12 months after the last patient in. We anticipate data will be available in 2022.

Non-small cell lung cancer

Lung cancer is the most common cause of cancer-related death worldwide, and NSCLC accounts for approximately 85% of all lung cancers. It is estimated that approximately 193,000 patients are diagnosed with NSCLC each year in the U.S.

Physicians use different combinations of surgery, radiation and pharmacological therapies to treat NSCLC, depending on the stage of the disease. Surgery, which may be curative in a subset of patients, is usually used in early stages of the disease. Since 1991, radiation with a combination of platinum-based chemotherapy drugs has been the first line standard of care for locally advanced or metastatic NSCLC. Certain immune checkpoint inhibitors have recently been approved for the first line treatment of NSCLC and the standard of care in this setting appears to be evolving rapidly. The standard of care for second line treatment is also evolving and may include platinum-based chemotherapy for patients who received immune checkpoint inhibitors as their first line regimen, pemetrexed, docetaxel or immune checkpoint inhibitors.

EF-15 phase 2 pilot trial

In 2013, we published the results of our phase 2 pilot trial, the EF-15 trial ("EF-15"), evaluating the safety and efficacy of TTFields in the treatment of advanced NSCLC. EF-15 focused on the effects of treatment with TTFields in combination with standard of care pemetrexed chemotherapy. Results of the pemetrexed Phase 3 FDA registration trial were used as a historical control in this trial.

A total of 42 patients were recruited to the study with a minimum follow-up of six months. Efficacy results based on 41 evaluable patients showed both progression-free survival and overall survival for patients receiving TTFields in combination with pemetrexed increased compared to historical control data for pemetrexed alone. Median time to in-field progression in the TTFields-treated group was 6.5 months (compared to 2.9 months in the historical control) and median overall survival was 13.8 months (compared to 8.3 months in the historical control). Adverse events reported in this combination study were comparable to those reported with pemetrexed alone, suggesting minimal added toxicities due to TTFields.

KEYNOTE B36 phase 2 pilot trial

In July 2020, we entered into a clinical trial collaboration with MSD, a trade name of Merck & Co., Inc. through a subsidiary, to develop TTFields together with MSD's anti-PD-1 therapy pembrolizumab for treatment of first-line NSCLC, expanding our research in the lung cancer space. We plan to conduct a phase 2 pilot study. KEYNOTE B36, evaluating TTFields concomitant with pembrolizumab for first-line treatment of intrathoracic advanced or

metastatic, PD-L1 positive NSCLC. KEYNOTE B36 is expected to enroll its first patient in the second quarter of 2021.

LUNAR phase 3 pivotal trial

In 2017, we enrolled the first patient in our LUNAR trial ("LUNAR"), a phase 3 pivotal trial testing the effectiveness of TTFields in combination with immune checkpoint inhibitors or docetaxel versus immune checkpoint inhibitors or docetaxel alone for patients with stage 4 NSCLC who progressed during or after platinum-based therapy. It is estimated that approximately 46,000 patients receive second-line treatment for stage 4 NSCLC each year in the U.S. The primary endpoint is superior overall survival of patients treated with TTFields plus immune checkpoint inhibitors or docetaxel versus immune checkpoint inhibitors or docetaxel alone. We believe our protocol incorporates the evolving standard of care for second-line treatment of NSCLC. TTFields is intended principally for use in combination with other standard-of-care treatments, and LUNAR was designed to generate data that contemplates multiple outcomes, all of which we believe will be clinically meaningful.

LUNAR is designed to enroll 534 patients with data analyzed 18 months after the last patient in. We anticipate final data will be available in 2023. The protocol specifies an enrollment-driven interim analysis at 432 patients, which we anticipate will occur in the fourth quarter of 2021.

Liver cancer

Liver cancer is a leading cause of cancer deaths worldwide and is the sixth leading cause of cancer deaths annually in the U.S. The incidence of liver cancer is approximately 42,000 new cases annually in the U.S. The five-year survival rate with existing standards of care is less than 20%.

Hepatocellular carcinoma is the most widespread type of cancer that originates from the liver. Advanced liver cancer has spread either to the lymph nodes or to other organs and, because these cancers are widespread, they cannot be treated with surgery. The current common standard treatment for patients with advanced disease and those who progressed on loco-regional therapy is systemic therapy with sorafenib, lenvatinib, or atezolizumab plus bevacizumab.

HEPANOVA phase 2 pilot trial

In 2018, we opened our HEPANOVA trial, a single-arm, phase 2 pilot clinical trial in liver cancer testing the safety and efficacy of TTFields in combination with sorafenib for the treatment of advanced hepatocellular cancer that are not eligible for standard local therapies or surgery. The primary endpoint is overall response rate, and secondary endpoints include progression-free and overall survival at one year. We have completed enrollment of 25 patients at multiple centers across Europe and anticipate data will be available in the second quarter of 2021.

Gastric cancer

Gastric cancer is the third leading cause of cancer deaths worldwide and the third leading cause of cancer deaths in China. The incidence of gastric cancer is approximately 478,500 new cases annually in China, and approximately 26,000 new cases annually in the U.S. The five-year overall survival rate of gastric cancer is approximately 36%.

Current therapies include surgery, chemotherapy, radiotherapy and targeted therapy. A commonly used chemotherapy regimen in treating gastric cancer is XELOX, a combination of oxaliplatin and capecitabine. In patients diagnosed with advanced gastric cancer that is no longer operable, combination chemotherapy extends progression-free survival and overall survival to 3-6 months and 8-14 months, respectively.

EF-31 phase 2 pilot trial

In 2020, we opened our EF-31 trial, a single-arm, phase 2 pilot clinical trial in gastric cancer in partnership with Zai testing the safety and efficacy of TTFields and XELOX chemotherapy as first-line treatment for patients with unresectable gastric adenocarcinoma or gastroesophageal junction adenocarcinoma. The primary endpoint is investigator-assessed objective response rate, and secondary endpoints include progression-free and overall survival. The trial is expected to enroll a total of 28 patients in multiple centers across Greater China, and we anticipate data will be available in 2022.

Ovarian cancer

In the U.S., ovarian cancer ranks fifth in cancer deaths among women, with approximately 24,000 women diagnosed each year. Ovarian cancer incidence increases with age, and the median age at time of diagnosis is 63 years old.

Physicians use different combinations of surgery and pharmacological therapies to treat ovarian cancer, depending on the stage of the disease. Surgery is usually used in early stages of the disease and is usually combined with chemotherapy, including paclitaxel and platinum-based chemotherapy. Unfortunately, the majority of patients are diagnosed at an advanced stage when the cancer has spread outside of the ovaries to include regional tissue involvement and/or metastases. Platinum-based chemotherapy remains part of the standard of care in advanced ovarian cancer, but most patients with advanced ovarian cancer will have tumor progression or, more commonly, recurrence. Almost all patients with recurrent disease ultimately develop platinum resistance, and the prognosis for this population remains poor.

INNOVATE phase 2 pilot trial

In 2018, we published the results of our phase 2 pilot trial in recurrent ovarian cancer, the INNOVATE trial ("INNOVATE"), examining TTFields in combination with standard of care chemotherapy. INNOVATE was a multicenter, non-randomized, open-label trial designed to test the feasibility, safety and preliminary efficacy of TTFields in combination with weekly paclitaxel. The paclitaxel control arm from the bevacizumab phase 3 FDA registration trial was used as a historical control in this trial.

A total of 31 patients were recruited to the study with a minimum follow-up of six months. Safety results suggested that TTFields in combination with weekly paclitaxel may be tolerable and safe as second-line treatment for patients with recurrent ovarian cancer. Median progression-free survival in the TTFields-treated group was 8.9 months (compared to 3.9 months in the paclitaxel-alone historical control), and median overall survival was not yet reached. The one-year survival rate was 61%. Efficacy results based on the 31 evaluable patients suggested more than doubling of the progression-free survival and an improvement in overall survival among patients who received TTFields therapy with paclitaxel compared to paclitaxel alone.

INNOVATE-3 phase 3 pivotal trial

In 2019, we enrolled the first patient in our INNOVATE-3 trial ("INNOVATE-3"), a phase 3 pivotal trial testing the effectiveness of TTFields with paclitaxel in patients with platinum-resistant ovarian cancer. It is estimated that approximately 16,000 patients are diagnosed with platinum-resistant ovarian cancer each year in the U.S. The primary endpoint of INNOVATE-3 is overall survival. Secondary endpoints include progression-free survival, objective response rate, severity and frequency of adverse events, time to undisputable deterioration in health-related quality of life or death, and quality of life. The study is designed to accrue 540 patients with data analyzed 18 months after the last patient in. We anticipate final data in 2023. The protocol specifies an enrollment-driven interim analysis at last patient in, which we anticipate will occur in the third quarter of 2021.

The European Network for Gynaecological Oncological Trial groups ("ENGOT") and The GOG Foundation, Inc. ("GOG"), third-party clinical trial networks, are collaborating with us on the trial. ENGOT and GOG were involved in the development of the trial, and the collaborations are intended to facilitate enrollment of INNOVATE-3 at leading cancer centers in Europe and the United States.

Pancreatic cancer

Pancreatic cancer is one of the most lethal cancers and is the third most frequent cause of death from cancer in the U.S. While overall cancer incidence and death rates are remaining stable or declining, the incidence and death rates for pancreatic cancer are increasing. It is estimated that approximately 53,000 patients are diagnosed with pancreatic cancer each year in the U.S. Pancreatic cancer has a five-year relative survival rate in the single digits, at just 10 percent.

Physicians use different combinations of surgery, radiation and pharmacological therapies to treat pancreatic cancer, depending on the stage of the disease. For patients with locally advanced pancreatic cancer involving encasement of arteries but no extra-pancreatic disease, the standard of care is surgery followed by chemotherapy with or without radiation. Unfortunately, the majority of locally advanced cases are diagnosed once the cancer is no longer operable, generally leaving chemotherapy with or without radiation as the only treatment option.

PANOVA phase 2 pilot trial

In 2018, we published the results of our phase 2 pilot trial in advanced pancreatic adenocarcinoma, the PANOVA trial ("PANOVA"), examining TTFields in combination with standard of care chemotherapy.

PANOVA was a multicenter, non-randomized, open-label trial. The trial included 40 patients with locally advanced or metastatic pancreatic cancer whose tumors could not be removed surgically and who had not received chemotherapy or radiation therapy prior to the clinical trial. Patients were enrolled between 2014 and 2016 in two cohorts: The first cohort of 20 patients received TTFields with standard doses of gemcitabine alone. The second cohort of 20 patients received TTFields with standard doses of nab-paclitaxel plus gemcitabine.

In the first cohort, efficacy results showed that progression-free survival and overall survival of patients treated with TTFields combined with gemcitabine were more than double those of gemcitabine-treated historical controls. Median progression-free survival in the TTFields-treated group was 8.3 months (compared to 3.7 months in the gemcitabine historical control), with locally advanced patients reaching a median progression-free survival of 10.3 months and patients with metastatic disease reaching a median progression-free survival of 5.7 months. The median overall survival for all patients was 14.9 months (compared to 6.7 months in the gemcitabine historical control). Median overall survival was not reached in locally advanced patients and 86% of patients were alive at end of follow up. Patients with metastatic disease experienced a median overall survival of 8.3 months. One-year survival was 55% (compared to 22% in the gemcitabine historical control). Of 11 patients with available CT scans, 5 (45%) had a partial response (compared to 7% with gemcitabine alone), 5 (45%) had stable disease, which means that the cancer is neither decreasing nor increasing in extent or severity, and 1 (10%) had progressive disease.

In the second cohort, efficacy results showed that progression-free survival and overall survival of patients treated with TTFields combined with nab-paclitaxel plus gemcitabine were more than double those of nab-paclitaxel plus gemcitabine-treated historical controls. Median progression-free survival in the TTFields-treated group was 12.7 months (compared to 5.5 months in the nab-paclitaxel plus gemcitabine historical control) and median overall survival was not yet reached. The one-year survival rate was 72% (compared to 35% in nab-paclitaxel plus gemcitabine historical control). Of the 15 patients with available CT scans, 6 (40%) had a partial response (compared to 23% with the nab-paclitaxel plus gemcitabine alone), 7 (47%) had stable disease and 2 (13%) had progressive disease.

Safety results from both cohorts suggested that TTFields plus first-line chemotherapies nab-paclitaxel and/or gemcitabine may be tolerable and safe in patients with advanced pancreatic cancer. Patients reported no serious adverse events related to TTFields.

PANOVA-3 phase 3 pivotal trial

In 2018, we enrolled the first patient in our PANOVA-3 trial ("PANOVA-3"), a phase 3 pivotal trial testing the effectiveness of TTFields with nab-paclitaxel and gemcitabine versus nab-paclitaxel and gemcitabine alone as a front-line treatment for unresectable locally advanced pancreatic cancer. It is estimated that approximately 43,000 patients are diagnosed with unresectable pancreatic cancer each year in the U.S. The primary endpoint of PANOVA-3 is overall survival. Secondary endpoints include progression-free survival, local progression-free survival, objective response rate, one-year survival rate, quality of life, pain-free survival, resectability rate and toxicity.

The study is designed to accrue 556 patients with data analyzed 18 months after the last patient in. We anticipate final data will be available in 2023. The protocol specifies an enrollment-driven interim analysis at last patient in, which we now anticipate will occur in 2022.

Zai License and Collaboration Agreement

In 2018, we announced a strategic collaboration with Zai. The collaboration agreement grants Zai a license to commercialize our Products in Greater China and establishes a development partnership intended to accelerate the development of TTFields in multiple solid tumor cancer indications. Zai has launched Optune for the treatment of newly diagnosed GBM in Hong Kong and for the treatment of newly diagnosed and recurrent GBM in mainland China. Zai has also launched Optune Lua for the treatment of MPM in Hong Kong and intends to file a Marketing Authorization Application in mainland China in 2021. For additional information, see Note 12 to the Consolidated Financial Statements.

Manufacturing and supply chain

We outsource production of all of our system components to qualified partners. Disposable array manufacturing, the dominant activity in our manufacturing supply chain, includes several specialized processes. Production of the durable system components follows standard electronic medical device methodologies.

We have supply agreements in place with our third-party manufacturing partners. While we currently obtain some critical materials for use in certain jurisdictions from single source suppliers, we have developed or are in the process of developing and obtaining regulatory approval for second sources for critical materials in all jurisdictions. We hold safety stocks of single source components in quantities that we believe are sufficient to protect against possible supply chain disruptions. We anticipate that the diversification of our supply chain will both ensure a continuity of supply and reduce costs.

Intellectual property

We believe we own global commercialization rights to our Products in oncology and are well-positioned to extend those rights into the future as we continue to find innovative ways to improve our Products. Our robust global patent and intellectual property portfolio consists of over 185 issued patents covering various aspects of TTFields and our Products. In the U.S., our patents have expected expiration dates between 2021 and 2037. We have also filed over 125 additional patent applications worldwide, including 45 new U.S. patent applications in 2020, that, if issued, may protect aspects of our platform beyond the current last-to-expire patent in the relevant market. These pending applications cover innovations relating to our arrays, field generators and software platform, in addition to other topics related to TTFields. Our reliance on intellectual property involves certain risks, as described under the heading "Risk factors—Risks relating to intellectual property."

In addition to our patent portfolio, we further protect our intellectual property by maintaining the confidentiality of our trade secrets, know-how and other confidential information. Given the length of time and expense associated with bringing delivery systems candidates through development and regulatory approval to the market place, the healthcare industry has traditionally placed considerable importance on obtaining patent protection and maintaining trade secrets, know-how and other confidential information for significant new technologies, products and processes.

Our policy is to require each of our employees, consultants and advisors to execute a confidentiality agreement before beginning their employment, consulting or advisory relationship with us. These agreements generally provide that the individual must keep confidential and not disclose to other parties any confidential information developed or learned by the individual during the course of their relationship with us except in limited circumstances. These agreements also generally provide that we own, or the individual is required to assign to us, all inventions conceived by the individual in the course of rendering services to us. Despite measures taken to protect our intellectual property, unauthorized parties may copy certain aspects of our products or obtain and use information that we believe is proprietary.

Pursuant to our strategic collaboration with Zai, we granted Zai a license to commercialize TTFields in Greater China. For additional information, see Note 12 to the Consolidated Financial Statements.

In 2015, we entered into a settlement agreement with the Technion Research and Development Foundation to resolve certain potential disputes regarding intellectual property developed by our founder and previously assigned to us.

In 2005, we granted an exclusive license to a third party, NovoBiotic LLC, to certain of our key intellectual property for use outside the field of oncology. In December 2020, we entered into an agreement with Novobiotic LLC that terminated all pre-existing agreements between the parties, including any restrictions on our use of intellectual property outside the field of oncology.

Competition

The market for cancer treatments is intensely competitive, subject to rapid change and significantly affected by new product and treatment introductions and other activities of industry participants. The general bases of competition are overall effectiveness, side effect profile, cost, availability of reimbursement and general market acceptance of a product as a suitable cancer treatment.

Our intellectual property portfolio is continuously expanding as we find new and unique ways to improve TTFields therapy. We believe these intellectual property rights would provide an obstacle to the introduction of state of the art

TTFields delivery systems by a competitor. However, competitors may be able to offer less sophisticated TTFields delivery systems that utilize technology described in expired patents and/or choose to market their system(s) in countries where we have limited or no enforceable intellectual property rights. Competitors could also pursue alternative technologies for the application of TTFields into a patient that we did not foresee or protect. We are aware of a few third parties in the United States and China developing devices and filing for intellectual property protection related to TTFields.

Even after the expiration of our U.S. patents, we believe that potential U.S. market entrants applying low-intensity, alternating electric fields to solid tumors in the U.S. will have to undertake their own clinical trials and regulatory submissions to prove equivalence to our Products, a necessary step in receiving regulatory approvals for a competing product.

Presently, the traditional biotechnology, pharmaceutical and medical technology industries expend significant resources in developing novel and proprietary therapies for the treatment of solid tumors, including GBM, MPM and other indications that we are currently investigating. As we work to increase market acceptance of our Products, we compete with companies commercializing or investigating other anti-cancer therapies, some of which are in clinical trials for GBM or MPM that currently specifically exclude patients who have been or are being treated with our Products. The introduction of competing therapies could materially impact our business and financial results.

Government regulation

In the U.S., our Products and our operations are subject to extensive regulation by the FDA under the Federal Food, Drug, and Cosmetic Act ("FDCA"). In the EU member states where we market our Products and operate, we are currently subject to, inter alia, the Medical Device Directive ("MDD") as implemented into national legislation by the EU member states. From May 26, 2021, the MDD will be replaced and repealed by the Medical Device Regulation ("MDR"), which will apply directly in all EU member states. In Switzerland, our Products and operations are subject to, inter alia, the Medical Devices Ordinance, which implements the MDD into Swiss law (See "Foreign approvals and CE mark" below). In Japan, our Products and operations are subject to regulation by the Pharmaceuticals and Medical Device Agency ("PMDA") under the Pharmaceuticals and Medical Devices Act ("PMD Act"). In addition, our Products must meet the requirements of a large and growing body of national, regional and international standards that govern the preclinical and clinical testing, manufacturing, labeling, certification, storage, recordkeeping, advertising, promotion, export and marketing and distribution, among other things, of our Products for current and future indications.

In the U.S., advertising and promotion of medical devices, in addition to being regulated by the FDA, is also regulated by the Federal Trade Commission and by state regulatory and enforcement authorities. In the EU, advertising and promotion is subject to not only the general provisions of the MDD or MDR, but also general EU advertising rules on misleading and comparative advertising and unfair commercial practices, as implemented at the EU member state level, such as the Heilmittelwerbegesetz in Germany. Promotional activities for FDA-regulated products of other companies have been the subject of government enforcement actions brought under healthcare laws and consumer protection statutes. In addition, we are required to meet analogous regulatory requirements in countries outside the U.S., which can change rapidly with relatively short notice. Competitors can also initiate litigation alleging false advertising for our promotional efforts under the Lanham Act, or under similar state laws.

Our research, development and clinical programs, as well as our manufacturing and marketing operations, are also subject to extensive regulation.

Failure by us or by our suppliers to comply with applicable regulatory requirements can result in enforcement action by the FDA or other regulatory authorities, which may result in any number of regulatory enforcement actions, or civil or criminal liability.

Food and Drug Administration

The FDA regulates the development, testing, manufacturing, labeling, storage, recordkeeping, promotion, marketing, distribution and service of medical devices in the U.S. to ensure that medical products distributed domestically are safe and effective for their intended uses. In addition, the FDA regulates the export of medical devices manufactured in the U.S. to international markets and the importation of medical devices manufactured abroad. The FDA has broad post-market and regulatory enforcement powers to ensure compliance with the FDCA.

The FDA governs the following activities that we perform or that are performed on our behalf:

product design, development and manufacture;

- product safety, testing, labeling and storage;
- record keeping procedures;
- product marketing, sales and distribution; and
- post-marketing surveillance, complaint handling, medical device reporting, reporting of deaths, serious injuries or device malfunctions and repair or recall of products.

We have registered three of our facilities with the FDA. We are subject to announced and unannounced inspections by the FDA to determine our compliance with the Quality System Regulation ("QSR") and other regulations and these inspections include the manufacturing facilities of our suppliers.

FDA's premarket clearance and approval requirements

Unless an exemption applies, before we can commercially distribute medical devices in the U.S., we must obtain, depending on the type of device, either prior 510(k) clearance or premarket approval ("PMA") from the FDA. The FDA classifies medical devices into one of three classes. Devices deemed to pose lower risks are placed in either class I or II, which typically requires the manufacturer to submit to the FDA a premarket notification requesting permission to commercially distribute the device. This process is generally known as 510(k) clearance. Some low-risk devices are exempted from this requirement. Devices deemed by the FDA to pose the greatest risks, such as life-sustaining, life-supporting or implantable devices, or devices deemed not substantially equivalent to a previously cleared 510(k) device, are placed in class III, generally requiring PMA.

Premarket approval (PMA) pathway

Optune and Optune Lua are classified as Class III devices as they are deemed to be life-sustaining devices. Accordingly, we were required to receive PMA for Optune, which the FDA granted in April 2011 and October 2015 for the treatment of recurrent and newly diagnosed supratentorial GBM, respectively, in adult patients. We expect that we will be required to receive PMA for the use of our Products for future indications.

A PMA must be supported by extensive data, including from technical tests, preclinical studies and clinical trials, manufacturing information and intended labeling to demonstrate, to the FDA's satisfaction, the safety and effectiveness of a medical device for its intended use. During the PMA review period, the FDA will typically request additional information or clarification of the information already provided. Also, an advisory panel of experts from outside the FDA may be convened to review and evaluate the application and provide recommendations to the FDA as to the approvability of the device. The FDA may or may not accept the panel's recommendation. In addition, the FDA will generally conduct a pre-approval inspection of the manufacturing facility or facilities to ensure compliance with the QSR. Prior to approval of the Optune PMA for the treatment of recurrent GBM, we and our critical component suppliers were each inspected by the FDA.

New PMAs or PMA supplements are required for modifications that affect the safety or effectiveness of our delivery systems, including, for example, certain types of modifications to a delivery system's indication for use, manufacturing process, labeling and design. PMA supplements often require submission of the same type of information as a PMA, except that the supplement is limited to information needed to support any changes from the device covered by the original PMA and may not require any or as extensive clinical data as the original PMA required, or the convening of an advisory panel. The FDA requires a company to make the determination as to whether a new PMA or PMA supplement application is to be filed. If a company determines that neither a new PMA nor a PMA supplement application is required for modifications, it must nevertheless notify the FDA of these modifications in its PMA Annual Report. The FDA may review a company's decisions when reviewing the PMA Annual Report and require the filing of an application.

As is typical with medical device companies, we have received approval for a number of post-approval PMA supplements for GBM, including for modifications to Optune's electric field generator, arrays, software, manufacturing processes and labeling. Future modifications may be considered by us as the need arises, some of which we may deem to require a PMA supplement application and others to require reporting in our PMA Annual Report.

For class III devices intended to treat disease affecting 8,000 individuals or less per year in the U.S., called Humanitarian Use Devices ("HUD"), the FDA has a separate marketing authorization pathway called the HDE.

Approval basis for an HDE is a "reasonable assurance of safety" and that the probable benefit to health outweighs risk of injury from its use, which means a traditional phase 3 pivotal trial usually is not required to support approval.

In 2019, the FDA approved Optune Lua (then known as "NovoTTF-100L") for the treatment of MPM under the HDE pathway. Devices approved through an HDE application are subject to certain requirements, including specific labeling restrictions and the requirement that a facility's institutional review board ("IRB") or Local Committee approve the use of the device before it can be distributed in that facility. In addition, there is a general prohibition on profiting from sales of devices approved under the HDE standard. As part of the approval process, we applied for an exemption from this limitation, which the FDA granted. Otherwise, HDE approved devices are generally required to follow the same requirements as PMA approved devices.

Clinical trials

Clinical trials are generally required to support approval of a PMA or HDE. Such trials generally require an Investigational Device Exemption ("IDE") approval from the FDA for a specified number of patients and study sites, unless the product is deemed a non-significant risk device eligible for more abbreviated IDE requirements. Clinical trials are subject to extensive monitoring, recordkeeping and reporting requirements. Clinical trials must be conducted under the oversight of an IRB for the relevant clinical trial sites and must comply with FDA regulations, including those relating to current Good Clinical Practices ("cGCPs"). To conduct a clinical trial, we also are required to obtain the patients' informed consent in form and substance that complies with both FDA requirements and state and federal privacy and human subject protection regulations. We, the FDA or the respective IRB could suspend a clinical trial at any time for various reasons, including a belief that the risks to study subjects outweigh the anticipated benefits. Even if a trial is completed, the results of clinical testing may not adequately demonstrate the safety and efficacy of the device or may otherwise not be sufficient to obtain FDA approval to market the product in the U.S.

Post-approval studies are also typically required as a condition of PMA to reinforce the reasonable assurance of safety and effectiveness. Such studies are conducted in the post-market setting with the approved device, often to address the long-term use of the device or other discrete questions that may have been raised based on the clinical data from the IDE clinical study. The FDA required a post-approval registry study as a condition of approval for Optune for recurrent GBM. We have completed this study and the study data have been submitted for presentation at an upcoming medical conference.

Foreign approvals and CE mark

Market access, sales and marketing of medical devices outside of the U.S. are subject to foreign regulatory requirements that vary widely from country to country. In the European Economic Area ("EEA"), for Novocure's devices these include the requirement to obtain a CE Certificate and to affix a CE mark to our Products. In the EEA, whether or not we have obtained FDA approval, our delivery systems must be subject to conformity assessment procedure involving an EEA notified body, a private organization accredited by an EEA member state to conduct conformity assessment procedures under the MDD/MDR. Apart from low risk medical devices (Class I with no measuring function and which are not sterile), where the manufacturer can issue a declaration of conformity based on a self-assessment of the conformity of its products with the MDD's Essential Requirements or the MDR's General Safety and Performance Requirements, a conformity assessment procedure requires the intervention of a notified body. The notified body typically audits and examines the device's technical documentation, including the clinical evaluation, and the quality system for the manufacture, design and final inspection of our devices before issuing a CE Certificate demonstrating compliance with the relevant requirements or the quality system requirements laid down in the relevant Annexes to the MDD/MDR. Following the issuance of this CE Certificate, we can draw up a declaration of conformity and affix the CE mark to the delivery systems covered by this CE Certificate. The time required to CE mark our delivery systems or to obtain approval from other non-U.S. authorities may be longer or shorter than that required for FDA approval. Moreover, the MDR, which becomes applicable on May 26, 2021, imposes new stricter requirements that we must comply with in order to renew the CE Certificates for our Products when these expire or May 25, 2025, whichever comes first. In Switzerland, pursuant to the Mutual Recognition Agreement ("MRA") in place between the EEA and Switzerland, our Products bearing a CE mark may currently be exported from the EEA to Switzerland. However, this MRA is only valid until May 25, 2021 and if no new MRA has been agreed to by then, Switzerland will be considered a third country with respect to medical devises. In the EEA, before carrying out a clinical investigation with a device to assess its safety or performance when in accordance with its intend use, the sponsor must receive a positive opinion from the local ethics committee and approval from the national competent authority in the relevant EEA member states in which the clinical investigation will be conducted. When a CE marked medical device is used in a clinical study in accordance with its intended use,

the approval of the national competent authorities is not required for the use of such medical device in the study. In Japan, we must obtain approvals from the Ministry of Health, Labour, and Welfare ("MHLW") to market our delivery systems. Each regulatory approval process outside of the U.S. includes all the risks associated with FDA regulation, as well as country-specific regulations.

Pervasive and continuing regulation

After a device is placed on the market, numerous regulatory requirements apply depending upon the country in which the device is being marketed. These may include:

- product listing and establishment registration, which helps facilitate FDA inspections and other regulatory action;
- QSR, which requires manufacturers, including third-party manufacturers, to follow stringent design, testing, control, documentation and other quality assurance procedures during all aspects of the manufacturing process for products marketed in the U.S.;
- labeling regulations and FDA and equivalent competent authority in other jurisdictions requiring promotion be truthful and non-misleading and prohibiting the promotion of products for uncleared, unapproved or offlabel uses;
- approval of product modifications that affect the safety or effectiveness of one of our delivery systems that has been approved or is the subject of a CE Certificate;
- Medical Device Reporting regulations of the FDCA and medical device vigilance, which require that
 manufacturers comply with FDA or equivalent competent authority requirements in other jurisdictions to
 report if their device may have caused or contributed to a death or serious injury, or has malfunctioned in a
 way that would likely cause or contribute to a death or serious injury if the malfunction of the device or a
 similar device were to recur;
- post-approval restrictions or conditions, including post-approval study commitments;
- post-market surveillance regulations, which apply when necessary to protect the public health or to provide additional safety and effectiveness data for the device;
- the FDA's and equivalent competent authority's recall authority, whereby they can ask, or under certain conditions order, device manufacturers to recall from the market a product that is in violation of governing laws and regulations;
- · regulations pertaining to voluntary recalls; and
- notices of corrections or removals.

Our delivery systems could be subject to voluntary recall if we, the FDA or another applicable regulatory authority determine, for any reason, that our delivery systems pose a risk of injury or are otherwise defective. Moreover, the FDA and other applicable regulatory authorities can order a mandatory recall if there is a reasonable probability that our delivery system would cause serious adverse health consequences or death.

The FDA has broad post-market and regulatory enforcement powers. We are subject to unannounced inspections by the FDA to determine our compliance with the QSR and other regulations and these inspections include the manufacturing facilities of our subcontractors. We are also subject to FDA's broad regulatory enforcement power around promotional activities. Failure by us or by our suppliers to comply with applicable regulatory requirements can result in enforcement action by the FDA or other applicable regulatory authorities, which may result in sanctions, including, but not limited to:

- untitled letters, warning letters, fines, injunctions, consent decrees and civil penalties;
- unanticipated expenditures to address or defend such actions;
- customer notifications for repair, replacement and/or refunds;

- recall, detention or seizure of our delivery systems;
- operating restrictions or partial suspension or total shutdown of production;
- refusing or delaying our requests for approval of delivery system candidates or a modified version of Optune;
- withdrawal of PMA/HDE approvals or suspension, variation or withdrawal of CE Certificates that have already been granted;
- refusal to grant export approval for our delivery systems; or
- civil and/or criminal prosecution by the U.S. Department of Justice or other enforcement authorities outside
 of the U.S.

To date, our facility and those of our critical suppliers have been inspected by the FDA in order to obtain FDA approval of our Products. No inspectional observations were identified and no FDA Form 483s were issued following these inspections.

DME accreditation and licensing and other requirements

In the U.S., we are subject to accreditation and licensing requirements as a DME supplier in most states and must meet the supplier standards of Medicare, Medicaid and other federal healthcare programs. Certain states require that DME providers maintain an in-state location. Although we believe we are in compliance with all applicable federal and state regulations regarding accreditation and licensure requirements and similar requirements in other jurisdictions, if we are found to be noncompliant, we could lose our accreditation or licensure in such states or our supplier rights under such federal healthcare programs, which could prohibit us from selling our current or future delivery systems to patients in such state or to that federal healthcare program.

Healthcare regulatory matters

In addition to FDA restrictions on the marketing of medical devices, several other U.S. federal and state laws have been applied to restrict certain business practices in the healthcare industry and penalize unlawful conduct. These laws include the federal Anti-Kickback Statute, the federal prohibition on physician self-referrals (commonly known as the "Stark Law") and the federal False Claims Act.

The U.S. federal Anti-Kickback Statute is a criminal, intent-based statute that prohibits, among other things, knowingly and willfully offering, paying, soliciting or receiving any remuneration to induce or in return for purchasing, leasing, ordering, recommending or arranging for the purchase, lease, order or recommendation of any healthcare item or service that may be paid for, in whole or in part, by Medicare, Medicaid or another federal healthcare program. Among other arrangements, this statute has been interpreted to apply to financial arrangements between medical device manufacturers on one hand and prescribers and purchasers on the other. Although there are a number of statutory exceptions and regulatory safe harbors that protect certain common activities from prosecution under the law, the exceptions and safe harbors are drawn narrowly and practices that involve the provision of remuneration intended to induce ordering, purchasing, leasing or recommending of a medical device may be subject to scrutiny if they do not qualify for an exception or safe harbor. In some cases, our practices may not meet all of the technical elements for protection under a federal Anti-Kickback Statute exception or safe harbor. Similarly, as a supplier, we are also subject to the federal beneficiary anti-inducement statute, which prohibits us from offering any remuneration to a beneficiary of Medicare or Medicaid that is likely to influence that beneficiary's choice of therapy, unless an exception applies. This can include, but is not limited to, the provision of inappropriate financial assistance to purchase our Products. Recent government investigations and enforcement actions have focused on the provision of financial assistance to patients by providers and suppliers. As noted, there are established exceptions from liability, but we cannot guarantee that all of our practices will fall squarely within those exceptions.

As a DME supplier, we also are subject to the Stark law, which is a strict liability law that prohibits Medicare payments for certain "designated health services" ("DHS") including DME ordered by physicians who, personally or through an immediate family member, have an ownership interest in or a compensation arrangement with the furnishing DHS entity. The Stark law contains a number of specific exceptions that, if met, permit physicians who have certain financial relationships with a DHS entity to make referrals to that entity and for that entity to bill Medicare for such services.

The False Claims Act prohibits any person from knowingly presenting, or causing to be presented, a false claim for payment to the federal government, or knowingly making, or causing to be made, a false statement to get a false claim paid. The government has pursued numerous cases under the False Claims Act in connection with the off-label promotion of medical products and various other health care law violations. Notably, the government may assert that a claim including items or services resulting from a violation of the federal Anti-Kickback Statute constitutes a false or fraudulent claim for purposes of the federal civil False Claims Act.

The majority of states also have statutes or regulations similar to the federal Anti-Kickback Statute, Stark Law and False Claims Act laws, which apply to items and services reimbursed under Medicaid and other state programs, or, in several states, that apply regardless of the payer (e.g., including private/commercial payors or cash-pay scenarios).

Numerous federal and state laws and regulations, including the Health Insurance Portability and Accountability Act of 1996 as amended by the Health Information Technology for Economic and Clinical Health Act ("HITECH" and collectively "HIPAA"), govern the collection, dissemination, use, security and privacy of individually identifiable health information. We believe we are in substantial compliance with such applicable laws and regulations, including HIPAA.

HIPAA also includes a number of federal criminal provisions, including for healthcare fraud and for false statements relating to healthcare matters. The healthcare fraud provision prohibits knowingly and willfully executing a scheme to defraud any healthcare benefit program, including private third-party payers. The false statements provision prohibits knowingly and willfully falsifying, concealing or covering up a material fact or making any materially false, fictitious or fraudulent statement in connection with the delivery of or payment for healthcare benefits, items or services. Many states have similar healthcare fraud laws or insurance fraud laws that apply to claims for healthcare reimbursement.

Sanctions under these federal and state laws may include civil monetary penalties, exclusion of a manufacturer's products from reimbursement under government programs, criminal fines and imprisonment.

Legislation similar to the federal Anti-Kickback Statute, the Stark Law and False Claims Act has been adopted in foreign countries, including a number of EU member states.

In the EU, the General Data Protection Regulation ("GDPR") has applied since May 25, 2018. The GDPR harmonizes data privacy laws and rules for the processing of personal data, including patient and employee data, across the EU and repeals and replaces Directive 95/46/EC of the European Parliament and of the Council of October 24, 1995, and applicable national laws. The GDPR has added a number of strict data protection and security requirements for companies processing personal data of EU residents, including when such data is transferred outside the EU.

In the U.S., the federal Physician Payment Sunshine Act ("Sunshine Act") requires certain manufacturers of drugs, medical devices, biologicals or medical supplies that participate in U.S. federal health care programs to track and then report certain payments and transfers of value given to "Covered Recipients." The term "Covered Recipients" currently includes U.S.-licensed physicians and teaching hospitals, and, for reports submitted on or after January 1, 2022, physician assistants, nurse practitioners, clinical nurse specialists, certified nurse anesthetists, and certified nurse-midwives. The Sunshine Act requires that manufacturers collect this information on a yearly basis and then report it to Centers for Medicare & Medicaid Services by the 90th day of each subsequent year. We have adopted policies and codes of conduct regarding our interactions with Covered Recipients and believe we are in material compliance with the Sunshine Act. However, our failure to adhere to these requirements could materially adversely impact our business and financial results. Additionally, a number of states have transparency reporting requirements similar to (and in some cases broader than) the Sunshine Act, and regulations similar to the Sunshine Act have been adopted in foreign countries including a number of EU member states.

In addition, the U.S. Foreign Corrupt Practices Act ("FCPA") prohibits corporations and individuals from engaging in certain activities to obtain or retain business outside the U.S. or to influence a person working in an official capacity in a foreign country. It is illegal to pay, offer to pay or authorize the payment of anything of value to any official of another country, government staff member, political party or political candidate in an attempt to obtain or retain business or to otherwise influence a person working in that capacity. Legislation similar to the FCPA has been adopted in foreign countries, including a number of EU member states.

Human Capital Resources

As of December 31, 2020, we had 1,023 employees, compared to 782 employees as of December 31, 2019. We believe relations with our employees are good.

To achieve commercial success for our Products, we believe we must continue to develop and grow our sales and marketing, patient support and research and development teams, along with the necessary staff to support it. This need accounts for the significant increase in the number of employees in 2020. Developing and managing a growing organization is a difficult, expensive and time consuming process. To be successful we must:

- recruit and retain adequate numbers of effective and experienced sales and marketing, patient support and research and development personnel;
- effectively train our personnel on the benefits and risks of our Products and healthcare compliance;
- establish and maintain successful and compliant education programs that educate health care providers so they can appropriately inform their patients about our Products; and
- manage geographically disbursed business operations.

We compete with other medical device, pharmaceutical and life sciences companies to recruit, hire, train and retain the personnel that we anticipate we will need. Because our current Products require, and we anticipate our future Products will require, physician training and education, we expect that our sales and marketing and patient support teams will continue to grow substantially as we expand our approved indications and markets.

Available information

Our corporate website address is www.novocure.com. Our website is an inactive textual reference and nothing on our website is incorporated by reference in this Annual Report. Our Annual Reports on Form 10-K, Quarterly Reports on Form 10-Q, Current Reports on Form 8-K, and amendments to reports filed pursuant to Sections 13(a) and 15(d) of the Securities Exchange Act of 1934, as amended, or the Exchange Act, are available free of charge on our website as soon as reasonably practicable after we electronically file such material with, or furnish it to, the SEC. These filings are also available on the SEC's website at www.sec.gov.

We may use our website as a means of disclosing material information and for complying with our disclosure obligations under Regulation Fair Disclosure promulgated by the SEC. Accordingly, investors should monitor our website, in addition to following our press releases, SEC filings, public conference calls, webcasts and our social media accounts.

ITEM 1A. RISK FACTORS

An investment in our ordinary shares involves a high degree of risk. Investors and prospective investors should carefully consider all of the information in this Annual Report on Form 10-K, including the risks and uncertainties described below. Any of the following risks could have a material adverse effect on our business, prospects, financial condition and results of operations. In any such case, the trading price of our ordinary shares could decline, and you could lose all or part of your investment. In assessing these risks, you should also refer to the other information contained in this Annual Report on Form 10-K, including our consolidated financial statements and the related notes thereto.

Risks relating to our business and our Products

Our business and prospects depend heavily on Optune, which is currently approved only for the treatment of GBM, and Optune Lua, which is currently approved only for the treatment of MPM. If we are unable to increase sales of our Products, obtain further regulatory approvals and commercialize our Products for the treatment of additional indications, or are significantly delayed or limited in doing so, our business and prospects will be materially harmed.

To date we have received FDA regulatory approval under the PMA pathway and certain approvals in other jurisdictions for the use of Optune for the treatment of adult patients with newly diagnosed GBM in combination with temozolomide (a form of chemotherapy) and for the treatment of adult patients with recurrent GBM as monotherapy. Optune is CE Certified according to Council Directive 93/42/EEC concerning medical devices ("MDD"), and has a CE mark affixed for the treatment of GBM in the EU. We have also received FDA approval under the HDE pathway to market Optune Lua for unresectable, locally advanced or metastatic, MPM in combination with standard chemotherapies. Optune Lua is also CE Certified for the same indication in the EU and Switzerland under the name "NovoTTF-100L" (references in this Annual Report to Optune Lua includes NovoTTF-100L in the appropriate EU and Swiss contexts). However, such approvals and maintaining the CE Certificates of Conformity, and related CE marking, of our Products, as applicable, do not guarantee future revenues for these indications. Further, until we receive FDA and analogous approval in other jurisdictions for the use of our Products for other indications, almost all of our revenues will derive from sales and royalties from sales of Optune for the treatment of newly diagnosed and recurrent GBM and Optune Lua for MPM. The commercial success of our Products and our ability to generate and maintain revenues from the sale of our Products will depend on a number of factors, including:

- our ability to develop and obtain additional regulatory approvals and further commercialize our Products for additional indications;
- the acceptance of our Products by patients and the healthcare community, including physicians and thirdparty payers (both private and governmental), as therapeutically effective and safe;
- the accomplishment of various scientific, engineering, clinical, regulatory and other goals, which we sometimes refer to as milestones, on our anticipated timeline;
- the relative cost, safety and efficacy of alternative therapies;
- our ability to obtain and maintain sufficient coverage or reimbursement by private and governmental thirdparty payers and to comply with applicable health care laws and regulations;
- the ability of our third-party manufacturers to manufacture our Products in sufficient quantities with acceptable quality;
- our ability to provide marketing, distribution and customer support for our Products;
- the presence of competitive products in our active indications;
- results of future clinical studies relating to our Products or other competitor products for similar indications;
- compliance with applicable laws and regulatory requirements, in particular in the EU;
- the maintenance of our existing regulatory approvals; and
- the consequences of any reportable adverse events involving our Products.

In addition, the promotion of our Products is limited to approved indications, which vary by geography, and the label for Optune is limited in certain respects (for example, it is not approved for use in the brain stem, is not approved for use as monotherapy in newly diagnosed GBM and is limited for use by adults ages 22 and older), which may reduce the number of patients to whom it may be prescribed. Similarly, the label for Optune Lua also contains certain limitations that may adversely affect adoption, including the requirement in the United States to display on all marketing materials that the efficacy of the product has not been established, a limitation of use by adults ages 22 and older only, and the absence of Phase 3 clinical data.

Our ability to generate future revenues will also depend on achieving regulatory approval of, and eventual commercialization of, our Products for additional indications, which is not guaranteed. Our near-term prospects are substantially dependent on our ability to obtain regulatory approvals on the timetable we have anticipated, and thereafter to further successfully commercialize our Products for additional indications. Regulatory changes or actions in areas in which we operate or propose to operate may further affect our ability to obtain regulatory approvals on our anticipated timetable. If we are not able to receive such approvals, meet other anticipated milestones, or further commercialize our Products, or are significantly delayed or limited in doing so, our business and prospects will be materially harmed and we may need to reduce expenses by delaying, reducing or curtailing the development of our Products and we may need to raise additional capital to fund our operations, which we may not be able to obtain on favorable terms, if at all.

To date, we have generated only limited operating profits, and we have a history of incurring substantial operating losses.

We were founded in 2000 and have only recently started generating limited operating profits. We have otherwise had a history of incurring substantial operating losses. We anticipate continuing to incur significant costs associated with commercializing our Products for approved indications including product sales, marketing, manufacturing, and distribution expenses. We expect our research, development, and clinical trial expenses to increase in connection with our ongoing activities and as additional indications enter late-stage clinical development and as we advance our product development. Our expenses could increase beyond expectations if, for example, we are required by the FDA, or other regulatory agencies or similar governing bodies, to change manufacturing processes for our Products or to perform clinical, nonclinical or other types of studies in addition to those that we currently anticipate. Our revenues are dependent, in part, upon the size of the markets in the jurisdictions in which we receive regulatory approval, the accepted price for our Products and the ability to obtain reimbursement at the accepted applicable price. If the number of addressable patients is not as significant as we estimate, the indications approved by regulatory authorities are narrower than we expect or the eligible population for treatment is narrowed by competition, regulatory approvals, physician choice or treatment guidelines, we may not generate significant revenues. If we are not able to generate significant revenues, we may never be sustainably profitable.

Our clinical trials could be delayed or otherwise adversely affected by many factors, including difficulties in enrolling patients.

Clinical testing can be costly and take many years, and the outcome is uncertain and susceptible to varying interpretations. Moreover, success in preclinical and early clinical trials does not ensure that large-scale trials will be successful or predict final results. Acceptable results in early trials may not be replicable in later trials. A number of companies in the oncology industry have suffered significant setbacks in advanced clinical trials, even after promising results in earlier trials. Negative or inconclusive results or adverse events or incidents during a clinical trial could cause the clinical trial to be redone or terminated. In addition, failure to construct appropriate clinical trial protocols could result in the test or control group experiencing a disproportionate number of adverse events or incidents and could cause a clinical trial to be suspended, redone or terminated.

The timely completion of clinical trials depends, among other things, on our ability to enroll a sufficient number of patients who remain in the trial until its conclusion. We may experience difficulties in patient enrollment in our clinical trials for a variety of reasons, including:

- the severity of the disease under investigation;
- the limited size and nature of the patient population;
- the patient eligibility criteria defined in our protocol and other clinical trial protocols;
- the nature of the trial protocol, including the attractiveness of, or the discomforts and risks associated with, the treatments received by enrolled subjects;

- difficulties and delays in clinical trials that may occur as a result of the COVID-19 pandemic;
- the ability to obtain IRB approval at clinical trial locations;
- clinicians' and patients' perceptions as to the potential advantages, disadvantages and side effects of our Products in relation to other available therapies, including any new drugs or treatments that may be approved for the indications we are pursuing;
- availability of other clinical trials that exclude use of our Products;
- the possibility or perception that enrolling in a Product's clinical trial may limit the patient's ability to enroll in future clinical trials for other therapies due to protocol restrictions;
- the possibility or perception that our software is not secure enough to maintain patient privacy;
- patient referral practices of physicians;
- the ability to monitor patients adequately during and after treatment;
- the availability of appropriate clinical trial investigators, support staff and proximity of patients to clinical sites;
- physicians' or our ability to obtain and maintain patient consents; and
- the risk that patients enrolled in clinical trials will choose to withdraw from or otherwise not be able to complete a clinical trial.

If we have difficulty enrolling and retaining a sufficient number or diversity of patients to conduct our clinical trials as planned, or encounter other difficulties, we may need to delay, terminate or modify ongoing or planned clinical trials, any of which would have an adverse effect on our business.

If we are unable to continue the development of an adequate sales and marketing organization or contract with third parties to assist us, we may not be able to successfully commercialize our Products for current and future indications.

To achieve commercial success for our Products, we must continue to compliantly develop and grow our sales and marketing organization and, as necessary, enter into sales and distribution relationships with third parties to market and sell our Products. Developing and managing a sales and marketing organization is a difficult, expensive and time consuming process. We may not be able to successfully develop adequate sales and marketing capabilities to achieve our growth objectives. We compete with other medical device, pharmaceutical and life sciences companies to recruit, hire, train and retain the sales and marketing personnel that we anticipate we will need, and the nature of our Products may make it more difficult to compete for sales and marketing personnel. In addition, because our current Products require, and we anticipate our future Products will require, physician training and education, our sales and marketing organization must grow substantially as we expand our approved indications and markets. As a consequence, our expenses associated with building up and maintaining our sales force and marketing capabilities may be disproportionate to the revenues we may be able to generate on sales of our Products.

If we are unable to establish adequate sales and marketing capabilities or successful sales and distribution relationships, we may fail to realize the full revenue potential of our Products for current and future indications, and we may not be able to achieve the necessary growth in a cost-effective manner or realize a positive return on our investment. In our current and future sales and distribution agreements with other companies, we generally do not and may not have control over the resources or degree of effort that any of these third parties may devote to our Products, and if they fail to devote sufficient time and resources to the marketing of our Products, or if their performance is substandard, our revenues may be adversely affected.

The success of our business may be dependent on the actions of our collaborative partners.

Our global business strategy includes, in part, the consummation of collaborative arrangements with companies who will support the development and commercialization of our products and technology. For example, we have exclusively licensed rights to commercialize our Products in the field of oncology in Greater China to Zai pursuant to an agreement that also establishes a development partnership for Tumor Treating Fields ("TTFields") in multiple

solid tumor indications. Zai is responsible for the development and commercialization of our Products in Greater China at its sole cost with certain assistance from us.

When we collaborate with a third party for development and commercialization of a Product in a particular territory, we can expect to relinquish some or all of the control over the future success of that Product to the third party in that territory. In addition, our collaborative partners may have the right to abandon research or development projects and terminate applicable agreements, including payment obligations, prior to or upon the expiration of the agreed-upon terms. We may not be successful in establishing or maintaining collaborative arrangements on acceptable terms or at all, collaborative partners may terminate funding before completion of projects, our Products may not achieve the criteria for milestone payments, our collaborative arrangements may not result in successful product commercialization, our Products may not receive acceptable pricing and we may not derive any revenue from such arrangements. Additionally, our collaborators may not perform their obligations as expected or in compliance with applicable laws and acts or omissions by collaborators may create liability for us in the jurisdictions in which we operate. Any disagreements with collaborators, including disagreements over proprietary rights, contract interpretation or the preferred course of development or commercialization, might cause delays or termination of the research, development or commercialization of Products, might lead to additional responsibilities for us with respect to developing or commercializing Products, or might result in litigation or arbitration, any of which would be timeconsuming and expensive. To the extent that we are not able to develop and maintain collaborative arrangements, we would need to devote substantial capital to undertake development and commercialization activities on our own in order to further expand our global reach, and we may be forced to limit the territories in which we commercialize our Products.

We may not be successful in achieving market acceptance of our Products by healthcare professionals, patients and/or third-party payers in the timeframes we anticipate, or at all, which could have a material adverse effect on our business, prospects, financial condition and results of operations.

Our business model is predicated on achieving market acceptance of our Products as a monotherapy or in combination with well-established cancer treatment modalities like surgery, radiation and pharmacological therapies. We may not achieve market acceptance of our Products for current or future indications within the timeframes we have anticipated, or at all, for a number of different reasons, including the following factors:

- it may be difficult to gain broad acceptance of our Products because they are new technologies and involve
 a novel mechanism of action and, as such, physicians may be reluctant to prescribe our Products without
 prior experience or additional data or training;
- physicians may be reluctant to prescribe our Products due to their perception that the clinical trials are not appropriately designed as they are, for example, unblinded;
- physicians at large academic universities and medical centers may prefer to enroll patients into clinical trials instead of prescribing our Products;
- it may be difficult to gain broad acceptance at community hospitals where the number of patients seeking treatment may be more limited than at larger medical centers, and such community hospitals may not be willing to invest in the resources necessary for their physicians to become trained to use our Products, which could lead to reluctance to prescribe our Products;
- patients may be reluctant to elect to use our Products for various reasons, including a perception that the
 treatment is untested or difficult to use (for example, they will need to shave the areas on their bodies where
 the arrays are applied) or a perception that our software is not secure;
- our Products may have side effects (for example, dermatitis where the arrays are placed) and our Products cannot be worn in all circumstances (for example, they cannot get wet and are difficult to wear in high temperatures); and
- the price of our Products includes a monthly fee for use of the delivery system and therefore, as the
 duration of the treatment course increases, the overall price will increase correspondingly and, when used
 in combination with other treatments, the overall cost of treatment will be greater than using a single type of
 treatment.

In particular, our Products may not achieve market acceptance for current or future indications because of the following additional factors:

- achieving patient acceptance could be difficult because we are targeting devastating diseases with poor
 prognoses, and not all patients with potentially short lifespans are willing to comply with requirements of
 treatment with our Products, such as the need to use our Products for at least 18 hours per day, carrying
 around a device and shaving the area where the arrays are worn, and other patients may forego our
 Products for financial, privacy, cosmetic, visibility or mobility reasons;
- achieving patient compliance is difficult because the recommended average daily use of our currently
 marketed Products is at least 18 hours a day, requiring patients to wear the delivery system nearly
 continuously, which to some extent restricts physical mobility because the battery must be frequently
 exchanged and recharged, and the patient or a caregiver must ensure that it remains continuously operable
 and this may also impact the pool of patients to whom physicians may be willing to prescribe our Products;
- certain patients are contraindicated to using our Products due to a variety of factors, including, but not limited to, those who have an active implanted medical device, those who have a skull defect, and those who are sensitive to conductive hydrogels;
- there are certain perceived limitations to our study designs or data obtained from our clinical trials;
- efficacy may also be limited in instances where patients take a break from the delivery system when
 experiencing skin rashes, while bathing or swimming (because our Products should not get wet), or while
 traveling; and
- certain adverse events reported in clinical trials by patients treated with our Products as monotherapy include medical device site reaction, headache, malaise, muscle twitching, fall and skin ulcer; additional adverse events reported in clinical trials by patients treated with our Products in combination with chemotherapies in addition to the above, were thrombocytopenia, nausea, constipation, vomiting, fatigue and other side effects consistent with treatment with chemotherapies.

In addition, even if we are successful in achieving market acceptance of our Products for GBM or MPM, we may be unsuccessful in achieving market acceptance of our Products for other indications, such as brain metastases, NSCLC, pancreatic cancer, ovarian cancer and other solid tumor cancers, because certain radiation, chemotherapies and/or systemic medical therapies may become or remain the preferred standard of care for these indications.

There may be other factors that are presently unknown to us that also may negatively impact our ability to achieve market acceptance of our Products. If we do not achieve market acceptance of our Products in the timeframes we anticipate, or are unable to achieve market acceptance at all, our business, prospects, financial condition and results of operations could be materially adversely affected.

Failure to secure and maintain adequate coverage and reimbursement from third-party payers could adversely affect acceptance of our Products and reduce our revenues.

We expect that the vast majority of our revenues will come from third-party payers either directly to us in markets where we provide our Products or plan to provide our delivery system candidates to patients or indirectly via payments made to hospitals or other entities providing our Products or which may in the future provide our delivery system candidates to patients.

In the U.S., private payers cover the largest segment of the population, with the remainder either uninsured or covered by governmental payers. The majority of the third-party payers outside the U.S. are government agencies, government sponsored entities or other payers operating under significant regulatory requirements from national or regional governments.

Third-party payers may decline to cover and reimburse certain procedures, supplies or services. Additionally, some third-party payers may decline to cover and reimburse our Products for a particular patient even if the payer has a favorable coverage policy addressing our Products or previously approved reimbursement for our Products. Additionally, private and government payers may consider the cost of a treatment in approving coverage or in setting reimbursement for the treatment.

Private and government payers around the world are increasingly challenging the prices charged for medical products and services. Additionally, the containment of healthcare costs has become a priority of governments around the world. Adoption of additional price controls and cost-containment measures, and adoption of more restrictive policies in jurisdictions with existing controls and measures, could further limit our revenues and operating results. If third-party payers do not consider our Products or the combination of our Products with additional treatments to be cost-justified under a required cost-testing model, they may not cover our Products for their populations or, if they do, the level of reimbursement may not be sufficient to allow us to sell our Products on a profitable basis.

Reimbursement for the treatment of patients with medical devices around the world is governed by complex mechanisms established on a national or sub-national level in each country. These mechanisms vary widely among countries and evolve constantly, reflecting the efforts of these countries to reduce public spending on healthcare. As a result, obtaining and maintaining reimbursement for the treatment of patients with medical devices has become more challenging globally. We cannot guarantee that the use of our Products will receive reimbursement approvals and cannot guarantee that our existing reimbursement approvals will be maintained in any country.

We provide financial assistance to certain patients in certain markets who qualify based on established financial and other criteria. Primarily, we provide financial assistance to patients where we have or are actively pursuing coverage and reimbursement. This financial assistance is intended to defray out-of-pocket costs for our Products for patients who begin treatment but who are unable to pay for the costs of their treatment not covered by insurance. Our costs associated with this program could increase if payers increase the cost-sharing burden of patients or we do not obtain coverage and reimbursement and we elect to continue providing financial assistance in those markets. Additionally we provide charitable donations to foundations that can then provide financial assistance to those receiving health care coverage from federal or state funded programs. Enforcement actions and changes to government regulations related to manufacturer-sponsored and independent charitable patient assistance programs could reduce our ability to support patients financially in the future.

Our failure to secure or maintain adequate coverage or reimbursement for our Products by third-party payers in the U.S. or in the other jurisdictions in which we market our Products could have a material adverse effect on our business, revenues and results of operations and cause our stock price to decline.

We may not be successful in securing and maintaining reimbursement codes necessary to facilitate accurate and timely billing for our Products or physician services attendant to our Products.

Third-party payers, healthcare systems, government agencies or other groups often issue reimbursement codes to facilitate billing for products and physician services used in the delivery of healthcare. Within the U.S., the billing codes most directly related to our Products are contained in the Healthcare Common Procedure Coding System ("HCPCS code set"). The HCPCS code set contains Level I codes that describe physician services, also known as Common Procedural Terminology codes ("CPT codes") and Level II codes that primarily describe products. CMS is responsible for issuing the HCPCS Level II codes. The American Medical Association issues HCPCS Level I codes.

We have secured unique HCPCS Level II codes that describe Optune and we are able to use these codes in the U.S. to bill third-party payers. Loss of these codes or any alteration in the reimbursement amounts attached to these codes would materially impact our operating results. We do not have a unique HCPCS Level II code for Optune Lua at this time.

No CPT codes currently exist to describe physician services related to the delivery of therapy using our Products. We may not be able to secure CPT codes for physician services related to our Products based on the relatively low incidence of GBM. Our future revenues and results may be affected by the absence of CPT codes, as physicians may be less likely to prescribe the therapy when there is no certainty that adequate reimbursement will be available for the time, effort, skill, practice expense and malpractice costs required to provide the therapy to patients.

Outside the U.S., but excluding Germany, we have not secured codes to describe our Products or to document physician services related to the delivery of therapy using our Products. The failure to obtain and maintain these codes could affect the future growth of our business.

There is no assurance that Medicare or the Medicare Administrative Contractors will provide, or continue to provide, coverage or adequate payment rates for our Products.

We anticipate that a significant portion of patients using our Products will be beneficiaries under the Medicare feefor-service program. Failure to secure or maintain coverage or maintain adequate reimbursement from Medicare would reduce our revenues and may also affect the coverage and reimbursement decisions of other third-party payers in the U.S. and elsewhere.

Medicare classifies Optune as durable medical equipment ("DME"). Medicare has the authority to issue national coverage determinations or to defer coverage decisions to its regional Medicare Administrative Contractors ("MACs"). The fact that only two MACs administer the entire DME program may negatively affect our ability to petition individual medical policy decision-makers at the MACs for coverage. The absence of a positive coverage determination or a future restriction to existing coverage from Medicare or the DME MACs would materially affect our future revenues.

Additionally, Medicare has the authority to publish the reimbursement amounts for DME products. Medicare has published a reimbursement amount for Optune that falls below the median reimbursement that we have established with non-Medicare payers. Medicare may in the future publish reimbursement amounts for our Products that do not reflect then-current prices for our Products or Medicare may decrease existing reimbursement amounts published for our Products. Medicare fee schedules are frequently referenced by private payers in the U.S. and around the world. Medicare's publication of reimbursement amounts for our Products that are below our Products' established prices could materially reduce our revenues and operating results with respect to non-Medicare payers in the U.S. and our other active markets.

Medicare has assigned the billing codes describing Optune to the DME category for products that require frequent and substantial servicing. DME items in this billing category are billed monthly and payment is not capped after a time period. If Medicare revises its payment category classifications for our Products, this action could materially reduce our revenues and operating results.

CMS requires prior authorization for certain DME items. Claims for such items that did not receive prior authorization before they were furnished to a beneficiary will be automatically denied. In the event Medicare adds one of our Products to the list of items requiring prior authorization, our ability to bill and secure reimbursement for patients who would otherwise be covered to use our Product under the Medicare fee-for-service program may be reduced.

CMS has recently issued a new final rule (Medicare Coverage of Innovative Technology (CMS-3372-F) ("MCIT") that further revises reimbursement coverage criteria for newly approved medical devices. Under the MCIT rule, Medicare will require MACs to provide coverage for medical devices for four years after FDA approval, provided that the device has received an FDA "breakthrough" designation. We are assessing the potential impact of this rule on our business and cannot provide any assurance that we can access this expanded coverage for our future products.

The Medicare fee-for-service program has denied coverage for all claims prior to the September 1, 2019 effective date for the DME MAC LCD, which provides coverage for Optune for the treatment of newly diagnosed GBM subject to certain conditions and restrictions. We expect that Medicare will continue to deny essentially all claims that do not meet the coverage policy terms. Although we are actively appealing these coverage denials, we are unable to bill the vast majority of our existing Medicare fee-for-service patients for amounts not paid by Medicare. Therefore, we are absorbing and may continue to absorb the costs of treatment for amounts not paid by Medicare.

We appeal Medicare coverage denials through the Medicare appeals process: redetermination by a MAC, reconsideration by a Qualified Independent Contractor, hearing before an Administrative Law Judge ("ALJ") at the Office of Medicare Hearings and Appeals, review by the Medicare Appeals Council, and judicial review in U.S. District Court. Currently, there is a considerable backlog of appeals at the ALJ level and there are significant delays in the assignment of ALJ cases. We cannot provide any assurance that our outstanding ALJ appeals will be favorably decided. Further, we anticipate that, even if we are successful in winning our appeals, we will experience a significant delay in securing reimbursement for Medicare patients when Medicare's DME MACs deny coverage for patients who start therapy.

We depend on single-source suppliers for some of our components. The loss of these suppliers could prevent or delay shipments of our Products, delay our clinical trials or otherwise adversely affect our business.

In certain jurisdictions, we source some of the components of our Products from only a single vendor. If any one of these single-source suppliers were to fail to continue to provide components to us on a timely basis, or at all, our business and reputation could be harmed. Our policy is to seek and maintain second-source suppliers, but we can provide no assurance that we will secure or maintain such suppliers. We have developed or are in the process of developing and obtaining regulatory approval for second sources for components in all jurisdictions. Various steps must be taken before securing these suppliers, including qualifying these suppliers in accordance with regulatory requirements, but we may never receive such approvals. The risks associated with the failure of our suppliers to

comply with strictly enforced regulatory requirements as described below are exacerbated by our dependence on single-source suppliers.

If we experience any deficiency in the quality of, delay in or loss of availability of any components supplied to us by third-party suppliers, or if we switch suppliers or components, we may face additional regulatory delays and the manufacture and delivery of our Products would be interrupted for an extended period of time, which could materially adversely affect our business, prospects, financial condition and results of operations. If we are required to obtain prior regulatory approval from the FDA or regulatory authorities or similar governing bodies in other jurisdictions or to conduct a new conformity assessment procedure and obtain new CE Certificates of Conformity in the EU to use different suppliers or components for our Products, regulatory approval or the CE Certificates of Conformity for our Products may not be received on a timely basis, or at all, which would have a material adverse effect on our business, prospects, financial condition and results of operations.

Quality control problems with respect to delivery systems and components supplied by third-party suppliers could have a material adverse effect on our reputation, our clinical trials or the commercialization of our Products and, as a result, a material adverse effect on our business, prospects, financial condition and results of operations.

Our Products, which are manufactured by third parties, are highly technical and are required to meet exacting specifications. Any quality control problems that we experience with respect to the delivery systems and components supplied by third-party suppliers could have a material adverse effect on our reputation, our attempts to complete our clinical trials, our operating expenses or the commercialization of our Products. The failure of our suppliers to comply with strictly enforced regulatory requirements could expose us to regulatory action, including warning letters, product recalls, suspension or termination of distribution, product seizures or civil penalties. If we experience any delay in the receipt or deficiency in the quality of products supplied to us by third-party suppliers, or if we have to switch to replacement suppliers, we may face additional regulatory delays and the manufacture and delivery of our Products would be interrupted for an extended period of time, which would materially adversely affect our business, prospects, financial condition and results of operations.

If the third parties on which we rely to conduct our preclinical and clinical trials and to assist us with research and development do not perform as contractually required or expected, we may not be able to obtain regulatory approvals for or commercialize our Products.

We do not have the ability to independently conduct certain of our preclinical and development activities or any of our clinical trials for our Products; therefore, we must rely on third parties, such as contract research organizations, medical institutions, clinical investigators, contract laboratories and collaborative partners, to conduct such trials. We and these third parties are required to comply with current good clinical practices ("cGCPs"), which are regulations and guidelines enforced by the FDA under the medical device Quality System Regulation ("QSR") and comparable regulatory authorities in other jurisdictions for clinical development. We and these third parties are also required to comply with current good laboratory practices ("cGLPs"), which are regulations and guidelines enforced by the FDA and comparable regulatory authorities in other jurisdictions for nonclinical laboratory studies. If we or any of these third parties fail to comply with applicable cGLP and cGCP regulations, the data generated in our nonclinical studies and clinical trials may be deemed unreliable and the FDA or regulatory authorities in other jurisdictions may require us to perform additional nonclinical or clinical trials before approving our applications. We cannot be certain that, upon inspection or review of our data, such regulatory authorities will determine that any of our nonclinical studies or clinical trials comply with the applicable cGLP or cGCP regulations.

Additionally, any third parties conducting our preclinical, clinical and other development programs are not and will not be our employees and, except for remedies available to us under our agreements with such third parties, we cannot control whether or not they devote sufficient time and resources to our ongoing preclinical, clinical and other development programs. If these third parties do not successfully carry out their contractual duties or regulatory obligations or meet expected deadlines, if these third parties need to be replaced or if the quality or accuracy of the data they obtain is compromised due to the failure to adhere to our clinical protocols or regulatory requirements or for other reasons, our development activities or clinical trials may be extended, delayed, suspended or terminated, and we may not be able to obtain regulatory approval for our Products or successfully commercialize our Products on a timely basis, if at all, and our business, prospects and results of operations may be adversely affected.

Continued testing of our Products may not yield successful results and could reveal currently unknown safety hazards associated with our Products.

Our research and development programs are designed to test the safety and efficacy of our Products and TTFields through extensive preclinical and clinical testing. Even if our ongoing and future preclinical and clinical trials are completed as planned, we cannot be certain that their results will support our claims or that the FDA and other regulatory authorities will agree with our conclusions. Success in preclinical studies and early clinical trials does not ensure that later clinical trials will be successful, and we cannot be sure that the later trials will replicate the results of prior trials and preclinical studies. The clinical trial process may fail to demonstrate that our delivery system candidates are safe and effective for the proposed indicated uses, which could cause us to abandon a delivery system candidate and may delay development of others. It is also possible that patients enrolled in clinical trials will experience adverse side effects that have not been previously observed. In addition, our preclinical studies and clinical trials for our delivery system candidates involve a relatively small patient population and, as a result, these studies and trials may not be indicative of future results.

We may experience numerous unforeseen events during, or as a result of, the testing process that could delay or prevent further commercialization of our Products, including the following:

- Preclinical and clinical testing for our Products may not produce the desired effect, may be inconclusive or
 may not be predictive of safety or efficacy results obtained in future clinical trials, following long-term use or
 in much larger populations;
- unanticipated adverse events or other side effects that are not currently known may occur during our clinical trials that may preclude additional regulatory approval or result in additional limitations to commercial use if approved; and
- the data collected from our clinical trials may not reach statistical significance or otherwise not be sufficient to support FDA or other regulatory approval.

If unacceptable side effects arise in the development of our Products for future indications, we could suspend or terminate our clinical trials or the FDA or other regulatory authorities could order us to cease clinical trials or deny approval of our delivery system candidates for any or all targeted indications, narrow the approved indications for use or otherwise require restrictive product labeling or marketing or require further clinical trials, which may be time-consuming and expensive and may not produce results supporting FDA or other regulatory approval of our Products in a specific indication. Treatment-related side effects could also affect patient recruitment or the ability of enrolled patients to complete the trial or result in potential product liability claims. In addition, these side effects may not be appropriately recognized or managed by the treating medical staff. We expect to have a need to train medical personnel using our delivery system candidates to understand the side effect profiles for our clinical trials and upon any commercialization of our Products for future indications. Inadequate training in recognizing or managing the potential side effects of our Products could result in patient injury or death. Any of these occurrences may harm our business, prospects and financial condition significantly.

Any delay or termination of our clinical trials will delay the filing of submissions for regulatory approvals of our Products and ultimately our ability to commercialize our Products and generate revenues. Furthermore, we may abandon our Products for indications that we previously believed to be promising. Any of these events could have a material adverse effect on our business, prospects, financial condition and results of operations and cause our stock price to decline.

We face competition from numerous competitors, which may make it more difficult for us to achieve significant market penetration and which may allow our competitors to develop additional oncology treatments to compete with our Products.

The oncology market is intensely competitive, subject to rapid change and significantly affected by new product introductions and other market activities of industry participants. Our Products primarily compete with radiation and pharmacological therapies. We may face additional competition as advancements are made in the field of anticancer therapies and as we enter additional oncological markets. To date, we have conducted clinical trials where our Products are used in combination with a certain subset of other anti-cancer therapies. Many of our competitors are large, well-capitalized companies with significantly greater market share and resources than we have. As a consequence, they are able to spend more aggressively on product development, marketing, sales and other initiatives than we can. Many of these competitors could have:

significantly greater name recognition and experience;

- established distribution networks and/or relationships with government agencies, healthcare professionals, patients and third-party payers;
- additional product lines, and the ability to offer rebates or bundle products to offer higher discounts or more competitive pricing or other incentives to gain a competitive advantage; and
- greater financial and human resources for research and development, sales and marketing, patent litigation and/or acquisitions.

Although we believe our Products represent a treatment modality that can be used in combination with other cancer treatment modalities, our current and future competitors may at any time develop additional drugs or devices for the treatment of GBM, MPM, or other solid tumors that could be more effective from a therapeutic or cost-basis perspective than using our Products. In our currently-approved indications, if current or future competitors develop a product that proves to be superior or comparable to our Products, our revenues may decline. In addition, some of our competitors may compete by lowering the price of their cancer treatments. If these competitors' products were to gain acceptance by healthcare professionals, patients or third-party payers, a downward pressure on prices could result. If prices were to fall, we may not be able to improve our gross margins or sales growth sufficiently to be sustainably profitable. For future indications, other companies could view us as a competitor and attempt to block our market entry or otherwise hinder our Product growth in a market. We are aware of a few third parties in the United States and China developing devices and filing for intellectual property protection related to TTFields. Competitors could also pursue alternative technologies for the application of TTFields into a patient that we did not foresee or protect.

As we expand, we may experience difficulties managing our growth.

Our anticipated growth will place a significant strain on our management and on our operational and financial resources and systems. We could face challenges inherent in efficiently managing a more complex business with an increased number of employees over large geographic distances, including the need to implement appropriate systems, policies, benefits and compliance programs. Failure to manage our growth effectively could materially adversely affect our business. Additionally, our anticipated growth will increase the demands placed on our third-party suppliers, resulting in an increased need to carefully monitor the available supply of components and services and to scale up our quality assurance programs. There is no guarantee that our suppliers will be able to support our anticipated growth. Any failure by us to manage our growth effectively could have an adverse effect on our ability to achieve our development and commercialization goals.

Because of the specialized nature of our business, the termination of relationships with our key employees, consultants and advisors may prevent us from successfully operating our business, including developing our Products, conducting clinical trials, commercializing our Products and obtaining any necessary financing.

We are highly dependent on the members of our executive team, the loss of whose services may adversely impact the achievement of our objectives. While we have entered into employment agreements with each of our key executives, any of them could leave our employment at any time. We do not have "key person" insurance on any of our employees. The loss of the services of one or more of our current employees might impede the achievement of our business objectives.

The competition for qualified personnel in the oncology and medical device fields is intense, and we rely heavily on our ability to attract and retain qualified scientific, technical and managerial personnel. Our future success depends upon our ability to attract, retain and motivate highly skilled employees. In order to commercialize our Products successfully, we will be required to expand our workforce, particularly in the areas of research and development and clinical trials, sales and marketing and supply chain management. These activities will require the addition of new personnel and the development of additional expertise by existing management personnel. We face intense competition for qualified individuals from numerous pharmaceutical, biopharmaceutical and biotechnology companies, as well as academic and other research institutions. We may not be able to attract and retain these individuals on acceptable terms or at all. Failure to do so could materially harm our business.

Product liability suits, whether or not meritorious, could be brought against us due to alleged defective delivery systems or for the misuse of our Products, which could result in expensive and time-consuming litigation, payment of substantial damages and/or expenses and an increase in our insurance rates.

If our current or future delivery systems are defectively designed or manufactured, contain defective components or are misused, or if someone claims any of the foregoing, whether or not meritorious, we may become subject to

substantial and costly litigation. For example, we may be sued if our Products cause or are perceived to cause injury or are found to be otherwise unsuitable during clinical testing, manufacturing, marketing or sale. This may occur if our Products are misused or damaged, have a sudden failure or malfunction (including with respect to safety features) or are otherwise impaired due to wear and tear. Even absent a product liability suit, malfunctions of our Products or misuse by physicians or patients would need to be remedied swiftly in order to maintain continuous use and ensure efficacy of our Products.

Any product liability claims may include allegations of defects in manufacturing, defects in design, a failure to warn of dangers inherent in the delivery system, negligence, strict liability or a breach of warranties. Claims could also be asserted under state consumer protection acts. If we cannot successfully defend ourselves against product liability claims, we may incur substantial liabilities or be required to limit commercialization of our Products. Even successful defense may require significant financial and management resources. Regardless of the merits or eventual outcome, liability claims may result in:

- · decreased demand for our Products;
- injury to our reputation;
- withdrawal of clinical trial participants and inability to continue clinical trials;
- initiation of investigations by regulators;
- · costs to prepare for and defend the related litigation;
- a diversion of management's time and our resources;
- substantial monetary awards to trial participants or patients;
- product recalls, withdrawals or labeling, marketing or promotional restrictions;
- · loss of revenues;
- · exhaustion of any available insurance and our capital resources;
- · the inability to commercialize any delivery system candidate; and
- · a decline in our share price.

Product liability claims could divert management's attention from our core business, be expensive to defend and result in sizable damage awards against us. We may not have sufficient insurance coverage for all claims. Any product liability claims brought against us, with or without merit, could increase our product liability insurance rates or prevent us from securing continuing coverage, could harm our reputation in the industry and could reduce revenues. Product liability claims in excess of our insurance coverage would be paid out of cash reserves, if any, which could have a material adverse effect on our business, prospects, financial condition and results of operations and cause our stock price to decline. Even if our agreements with our third-party manufacturers and suppliers entitle us to indemnification against losses, such indemnification may not be available or adequate should any claim arise.

Other future litigation and regulatory actions could have a material adverse impact on the Company.

From time to time, we may be subject to litigation and other legal and regulatory proceedings relating to our business or investigations or other actions by governmental agencies, including as described in Part I, Item 3 "Legal Proceedings" of this Annual Report on Form 10-K. No assurances can be given that the results of these or new matters will be favorable to us. An adverse resolution of lawsuits, arbitrations, investigations or other proceedings or actions could have a material adverse effect on our financial condition and results of operations, including as a result of non-monetary remedies. Defending ourselves in these matters may be time-consuming, expensive and disruptive to normal business operations and may result in significant expense and a diversion of management's time and attention from the operation of our business, which could impede our ability to achieve our business objectives. Additionally, any amount that we may be required to pay to satisfy a judgment, settlement, fine or penalty may not be covered by insurance. Subject to the Jersey Companies Law, our articles of association permit us to indemnify any director against any liability, to purchase and maintain insurance against any liability for any director and to provide any director with funds (whether by loan or otherwise) to meet expenditures incurred or to be incurred by such director in defending any criminal, regulatory or civil proceedings or in connection with an application for relief (or to enable any such director to avoid incurring such expenditure). In addition, we have entered into indemnification agreements with each of our directors and officers to indemnify them against certain liabilities and expenses arising from their being a director or officer to the maximum extent permitted by Jersey law.

In the event we are required to make such payments to our directors and officers, there can be no assurance that any of these payments will not be material.

Global economic, political and industry conditions constantly change and unfavorable conditions may have a material adverse effect on our business and results of operations.

We are a global company with worldwide operations. Volatile economic, political and market conditions, such as political or economic instability, civil unrest, majority hostilities or acts of terrorism in the regions in which we operate may have a negative impact on our operating results and our ability to achieve our business objectives. We may not have insight into economic and political trends that could emerge and negatively affect our business. In addition, significant or volatile changes in exchange rates between the U.S. dollar and other currencies may have a material adverse impact upon our liquidity, revenues, costs and operating results.

In particular, we have research facilities located in Israel, and certain key suppliers manufacture their goods in one physical location in Israel. Due to the high-conflict nature of this area, Israel could be subject to additional political, economic and military confines, which could result in a material adverse effect on our operations. Parties with whom we do business have sometimes declined to travel to Israel during periods of heightened unrest or tension, forcing us to make alternative arrangements when necessary. In addition, the political and security situation in Israel may result in parties with whom we have agreements involving performance in Israel claiming that they are not obligated to perform their commitments under those agreements pursuant to force majeure provisions in the agreements.

Additionally, natural disasters and public health emergencies, such as extreme weather events and the COVID-19 pandemic, could have a significant adverse effect on our business, including interruption of our commercial and clinical operations, supply chain disruption, endangerment of our personnel, fewer patient visits, increased patient drop-out rates, delays in recruitment of new patients, and other delays or losses of materials and results.

The COVID-19 pandemic could materially adversely impact our business, including our clinical trials.

As the COVID-19 pandemic continues around the globe, we have experienced and will likely continue to experience disruptions that could severely impact our business and clinical trials, which could include:

- delays and/or difficulties in onboarding active patients and enrolling patients in our clinical trials;
- delays and/or difficulties in clinical site initiation, including difficulties in recruiting clinical site investigators and clinical site staff;
- declines in prescriptions written due to a perception that our Products are difficult to administer remotely or
 if patients are unwilling to travel to treatment sites or receive in-home treatment assistance from us or other
 caregivers;
- reductions in third-party reimbursements, which could materially affect our revenue, as most of our patients
 rely on third-party payers to cover the cost of our Products and a material number of our patients could lose
 access to their private health insurance plan if they or someone in their family lose their job;
- diversion of healthcare resources away from conducting clinical trials, including the diversion of hospitals serving as our clinical trial sites and hospital staff supporting the conduct of our clinical trials;
- interruption of key clinical trial activities, such as clinical trial site monitoring, due to limitations on travel imposed or recommended by federal or state governments, employers and others;
- delays in receiving approval from local regulatory authorities or IRBs to initiate our planned clinical trials;
- · delays in clinical sites receiving the supplies and materials needed to conduct our clinical trials;
- interruption in global shipping that may affect the transport of active patient and clinical trial materials;
- changes in local regulations as part of a response to the COVID-19 outbreak that may require us to change
 the ways in which our clinical trials are conducted, which may result in unexpected costs, or to discontinue
 the clinical trials altogether;
- delays in necessary interactions with local regulators, ethics committees and other important agencies and contractors due to limitations in employee resources or forced furlough of government employees;
- disruption of our supply chain as our suppliers and common carriers are unable to meet our requirements to provide us the materials we need for clinical trial and active patient care needs;

- indirect consequences of the COVID-19 pandemic on the global economy in general, such as an increase in bankruptcies of our key suppliers, or the inability of our third-party payers to meet their obligations reimburse us in a timely fashion or at all;
- postponements and cancellations of key conferences and meetings and travel restrictions could interfere
 with our ability to interact with key thought leaders in the field, leading to a disruption in the rate of adoption
 of our technology;
- increases in expenditures for technology and other tools necessary to provide patient care in an
 environment where both patient and care-giver travel is restricted and access to in-person interaction is
 limited; and
- refusal of the FDA to accept data from clinical trials in affected geographies outside the United States.

The global status of the COVID-19 pandemic continues to rapidly evolve. The extent to which the pandemic may impact our business and clinical trials will depend on future developments, which are highly uncertain and cannot be predicted with confidence, such as the ultimate geographic spread of the disease, the duration of the pandemic, travel restrictions and social distancing guidelines, business closures or business disruptions and the effectiveness of actions taken to contain and treat the disease. The COVID-19 pandemic may also have the effect of heightening many of the other risks described herein.

We are increasingly dependent on information technology systems and subject to privacy and security laws. Our Products and our systems and infrastructure face certain risks, including from cyber security breaches and data leakage.

We increasingly rely upon technology systems and infrastructure. Our technology systems, including our Products, are potentially vulnerable to breakdown or other interruption by fire, power loss, system malfunction, unauthorized access and other events. Likewise, data privacy breaches by employees and others with both permitted and unauthorized access to our Products and our systems may pose a risk that protected patient information ("PI") may be exposed to unauthorized persons or to the public, or may be permanently lost. The increasing use and evolution of technology, including cloud-based computing, creates additional opportunities for the unintentional dissemination of information, intentional destruction of confidential information stored in our systems or in non-encrypted portable media or storage devices. We could also experience a business interruption, information theft of confidential information, or reputational damage from industrial espionage attacks, malware or other cyber incidents, which may compromise our system infrastructure or lead to data leakage, either internally or at our third-party service providers or other business partners.

The size and complexity of our computer systems, and scope of our geographic reach, make us potentially vulnerable to information technology system breakdowns, internal and external malicious intrusion, cyberattacks and computer viruses. Because the techniques used to obtain unauthorized access, or to sabotage systems, change frequently and generally are not recognized until launched against a target, we may be unable to anticipate these techniques or to implement adequate preventative measures. If we do not allocate and effectively manage the resources necessary to build and sustain the proper technology infrastructure or properly manage third-party contractors who perform data management services on our behalf, then a security breach could subject us to, among other things, transaction errors, business process inefficiencies, the loss of customers, damage to our reputation, business disruptions or the loss of or damage to intellectual property. Such security breaches could expose us to a risk of loss of information, litigation, penalties, remediation costs and potentially significant liability to customers, employees, business partners and regulatory authorities, including, for example, under the Health Insurance Portability and Accountability Act of 1996 ("HIPAA") in the United States and Regulation 2016/679 on the protection of natural persons with regard to the processing of personal data and on the free movement of such data under GDPR in the EU. If our data management systems (including third party data management systems) do not effectively collect, secure, store, process and report relevant data for the operation of our business, whether due to equipment malfunction or constraints, software deficiencies, or human error, our ability to effectively plan, forecast and execute our business plan and comply with applicable laws and regulations will be impaired. Any such impairment could materially and adversely affect our financial condition and results of operations.

While we have invested heavily in the protection of data and information technology and in related training, there can be no assurance that our efforts will prevent significant breakdowns, breaches in our systems or other cyber incidents or ensure compliance with all applicable security and privacy laws, regulations and standards, including with respect to third-party service providers that utilize sensitive personal information, including PI, on our behalf.

A security breach, whether of our Products, systems or third-party hosting services we utilize, could disrupt treatments being provided by our Products, disrupt access to our customers' stored information, such as patient

treatment data and health information, and could lead to the loss of, damage to or public disclosure of such data and information, including patient health information. Such an event could have serious negative consequences, including possible patient injury, regulatory action, fines, penalties and damages, reduced demand for our Products, an unwillingness of customers to use our Products, harm to our reputation and brand and time-consuming and expensive litigation, any of which could have a material adverse effect on our financial results. We carry a limited amount of insurance for cybersecurity liability, and our insurance coverage may be inadequate. In the future, our insurance coverage may be expensive or not be available on acceptable terms or in sufficient amounts, if at all.

Risks relating to the regulation of our business

Our delivery system candidates must undergo rigorous preclinical and clinical testing and we must obtain regulatory approvals, which could be costly and time-consuming and subject us to unanticipated delays or prevent us from marketing any delivery systems.

Our research and development activities, as well as the manufacturing and marketing of our Products, are subject to regulation, including regulation for safety, efficacy and quality, by the FDA in the U.S. and comparable authorities in other countries. FDA regulations and the regulations of comparable regulatory authorities in other jurisdictions are wide-ranging and govern, among other things:

- the conduct of preclinical and clinical studies;
- product design, development, manufacturing, testing, storage and shipping;
- · product labeling, advertising and promotion;
- premarket clearance, approval and conformity assessment procedures, as well as for modifications introduced in marketed products;
- post-market surveillance and monitoring;
- reporting of adverse events or incidents and implementation of corrective actions, including product recalls;
- interactions with healthcare professionals and patients; and
- · product sales and distribution.

We cannot be certain if or when the FDA, comparable regulatory agencies in other jurisdictions or our notified body might request additional or modified studies on our Products, under what conditions such studies might be requested, or the required size or length of any such studies. The data collected from our clinical trials may not be sufficient to support regulatory approval in the U.S., Japan and other countries or to obtain a CE Certificate in the EU for our various future delivery system candidates. Even if we believe the data collected from our clinical trials are sufficient, the FDA and comparable regulatory bodies in other jurisdictions have substantial discretion in the assessment and approval or conformity assessment processes and may disagree with our interpretation of the data. Our failure to adequately demonstrate the safety and efficacy of any of our delivery system candidates would delay or prevent regulatory approval in the U.S., Japan and other countries or delay or prevent a CE Certificate in the EU (and therefore be unable to affix the CE mark) for our delivery system candidates, which could prevent us from being sustainably profitable. In addition, any change in the laws or regulations that govern the clearance and approval processes relating to our current and future delivery systems could make it more difficult and costly to obtain clearance or approval for new delivery systems, or to produce, market and distribute our Products. Significant delays in receiving clearance or approval, or the failure to receive clearance or approval for our new delivery systems would have an adverse effect on our ability to expand our business.

We currently market Optune in the U.S., the EU, Switzerland, Israel and Japan. We currently market Optune Lua in the U.S. We intend to market our Products in a number of additional international markets. In order to market our Products in any jurisdiction and for other indications or purposes, we may be required to obtain separate regulatory approvals or CE Certificates for our Products, as applicable. The requirements governing the conduct of clinical trials and manufacturing and marketing of our delivery system candidates outside the U.S. vary widely from country to country. CE Certificates and regulatory approvals in other jurisdictions may take longer to obtain than FDA approvals and can require, among other things, additional testing and different clinical trial designs. CE Certification processes and regulatory approvals in other jurisdictions include essentially all of the risks associated with the FDA approval processes. Some regulatory agencies in other jurisdictions must also approve prices of the delivery systems. Approval of a product by the FDA does not guarantee approval of the same product by the health authorities of other countries or CE marking of our Products in the EU and vice versa. In addition, changes in

regulatory policy in the U.S. or in other countries for the approval or CE marking of a medical device during the period of product development and regulatory agency review or notified body review of each submitted new application may cause delays or rejections.

Regulation (EU) 2017/745 on medical devices ("MDR"), which will apply from May 26, 2021 and replace Council Directive 93/42/EEC concerning medical devices ("MDD"), will introduce significant changes to the regulatory framework for medical devices in the EU. These changes may prevent or delay the CE Certification of our delivery system candidates or impact our ability to modify our Products on a timely basis. In particular, the delay in the publication of key MDR guidance documents at EU level and the limited availability of qualified notified bodies might affect our ability to timely comply and demonstrate such compliance with the new requirements or delay the MDR CE Certification of our delivery system candidates.

We may choose to, or may be required to, suspend, repeat or terminate our clinical trials if they are not conducted in accordance with regulatory requirements, the results are negative or inconclusive or the trials are not well designed.

Clinical trials must be conducted in accordance with the FDA's cGCPs and the equivalent laws and regulations applicable in other jurisdictions in which the clinical trials are conducted. The clinical trials are subject to oversight by the FDA, regulatory agencies in other jurisdictions, ethics committees and institutional review boards at the medical institutions where the clinical trials are conducted. In addition, clinical trials must be conducted with delivery system candidates produced under the FDA's QSR and in accordance with the applicable regulatory requirements in the other jurisdictions in which the clinical trials are conducted. The conduct of clinical trials may require large numbers of test patients.

The FDA or regulatory agencies in other jurisdictions might delay or terminate our clinical trials of a delivery system candidate for various reasons, including:

- the delivery system candidate may have unforeseen adverse side effects or may not appear to be more
 effective than current therapies;
- we may not agree with the FDA, a regulatory authority in another jurisdiction or an ethics committee regarding the protocol for the conduct of a clinical trial;
- new therapies may become the standard of care while we are conducting our clinical trials, which may require us to revise or amend our clinical trial protocols or terminate a clinical trial; or
- fatalities may occur during a clinical trial due to medical problems that may or may not be related to clinical trial treatments.

Furthermore, the process of obtaining and maintaining regulatory approvals in the U.S. and other jurisdictions and CE Certification in the EU for new therapeutic products is lengthy, expensive and uncertain. It can vary substantially, based on the type, complexity and novelty of the product involved. Accordingly, any of our delivery system candidates could take a significantly longer time than we expect to, or may never, gain regulatory approval or obtain CE Certification in the EU, which could have a material adverse effect on our business, prospects, financial condition and results of operations and cause our stock price to decline.

Legislative and regulatory changes in the U.S. and in other countries regarding healthcare insurance and government-sponsored reimbursement programs (such as Medicare in the United States) may adversely affect our business and financial results.

We rely to a material degree on highly regulated private and government-run health insurance programs for our revenue in most of the countries in which we operate. The laws and regulations regarding health care programs, both public and private, are driven by public policy considerations that may be unrelated to the direct provision of patient care, such as lowering costs or requiring or limiting access to healthcare options. These laws and regulations are very complicated and there are many requirements we must satisfy in order for our Products to become and remain eligible for reimbursement under these programs. In many cases we may have limited negotiating power when negotiating reimbursement rates for our Products.

In the future, lawmakers and regulators could also pass additional healthcare laws and implement other regulatory changes at both the national and local levels. These laws and regulations could potentially affect coverage and reimbursement for our Products. However, we cannot predict the ultimate content, timing or effect of any future healthcare initiatives or the impact any future legislation or regulation will have on us.

With respect to countries outside the U.S., the national competent authorities in the EU member states, the UK, Switzerland, Israel, Japan, and other jurisdictions are also increasingly active in their goal of reducing public spending on healthcare. We cannot, therefore, guarantee that the treatment of patients with our Products would be reimbursed in any particular country or, if successfully included on reimbursement lists, whether we will remain on such lists.

We are subject to extensive post-marketing regulation by the FDA and comparable authorities in other jurisdictions, which could impact the sales and marketing of our Products and could cause us to incur significant costs to maintain compliance. In addition, we may become subject to additional regulation in other jurisdictions as we increase our efforts to market and sell Optune or Optune Lua and future Products outside of the U.S.

We market and sell our Products, and expect to market and sell future Products, subject to extensive regulation by the FDA and numerous other federal, state and governmental authorities in other jurisdictions. These regulations are broad and relate to, among other things, the conduct of preclinical and clinical studies, product design, development, manufacturing, labeling, testing, product storage and shipping, premarket clearance and approval, conformity assessment procedures, premarket clearance and approval of modifications introduced in marketed products, post-market surveillance and monitoring, reporting of adverse events and incidents, pricing and reimbursement, interactions with healthcare professionals, interactions with patients, information security, advertising and promotion and product sales and distribution. Although we have received FDA approval to market Optune in the U.S. for the treatment of adult patients with newly diagnosed GBM (in combination with temozolomide) and recurrent GBM and approval to market Optune Lua for adults patients with MPM, we will require additional FDA approval to market our Products for other indications. We may be required to obtain approval of a new PMA, HDE or PMA supplement application for modifications made to our Products. This approval process is costly and uncertain, and it could take one to three years, or longer, from the time the application is filed with the FDA. We may make modifications in the future that we believe do not or will not require additional approvals. If the FDA disagrees, and requires new PMAs, HDEs, or PMA supplements for the modifications, we may be required to recall and to stop marketing the modified versions of our Products.

In addition, before our Products can be marketed in the EU, our Products must obtain a CE Certificate from a notified body. New intended uses of CE marked medical devices falling outside the scope of the current CE Certificate require a completely new conformity assessment before the device can be CE marked and marketed in the EU for the new intended use. The process required to gather necessary information and draw up documentation in order to obtain CE Certification of a medical device in the EU can be expensive and lengthy and its outcome can be uncertain. We may make modifications to our Products in the future that we believe do not or will not require notifications to our notified body or new conformity assessments to permit the maintenance of our current CE Certificate. If the competent authorities of the EU member states or our notified body disagree and require the conduct of a new conformity assessment, the modification of the existing CE Certificate or the issuance of a new CE Certificate, we may be required to recall or suspend the marketing of the modified versions of our Products.

In Japan, new medical devices or new therapeutic uses of medical devices falling outside the scope of the existing approval by the MHLW require a new assessment and approval for each such new device or use. Accordingly, we may be required to obtain a new approval from MHLW before we launch a modified version of our Products or the use of our Products for additional indications. Approval time frames from the MHLW vary from simple notifications to review periods of one or more years, depending on the complexity and risk level of the device. In addition, importation into Japan of medical devices is subject to "Quality Management System (QMS) Ordinance," which includes the equivalent of "Good Import" regulations in the U.S. As with any highly regulated market, significant changes in the regulatory environment could adversely affect our ability to commercialize Optune in Japan.

In the U.S. and other jurisdictions, we also are subject to numerous post-marketing regulatory requirements, which include regulations under the QSR related to the manufacturing of our Products, labeling regulations and medical device reporting regulations, which require us to report to the FDA or comparable regulatory authorities in other jurisdictions and our notified body if our Products cause or contributes to a death or serious injury, or malfunction in a way that would likely cause or contribute to a death or serious injury. In addition, these regulatory requirements may in the future change in a way that adversely affects us. If we fail to comply with present or future regulatory requirements that are applicable to us, we may be subject to enforcement action by the FDA or comparable regulatory authorities in other jurisdictions and notified bodies, which may include any of the following sanctions:

- untitled letters, warning letters, fines, injunctions, consent decrees and civil penalties;
- unanticipated expenditures to address or defend such actions;

- patient notification, or orders for repair, replacement or refunds;
- voluntary or mandatory recall, withdrawal or seizure of our current or future delivery systems;
- administrative detention by the FDA or other regulatory authority in another jurisdiction of medical devices believed to be adulterated or misbranded;
- operating restrictions, suspension or shutdown of production;
- refusal or delay of our requests for PMA or analogous approval for new intended uses for or modifications to our Products or for approval of new delivery systems;
- refusal or delay in obtaining CE Certificates for new intended uses for or modifications to our Products;
- suspension, variation or withdrawal of the CE Certificates granted by our notified body in the EU;
- prohibition or restriction of Products being placed on the market;
- · operating restrictions;
- suspension or withdrawal of PMA or analogous approvals that have already been granted;
- refusal to grant export approval for our Products or any delivery system candidates; or
- · criminal prosecution.

The occurrence of any of these events could have a material adverse effect on our business, prospects, financial condition and results of operations and cause our stock price to decline.

Over time, we expect to make modifications to our Products intended to improve efficacy, reduce side effects, enhance the user experience and other purposes. Modifications to our Products may require approvals of new PMAs, HDEs, or PMA supplement applications, modified or new CE Certificates and analogous regulatory approvals in other jurisdictions or even require us to cease promoting or to recall the modified versions of our Products until such clearances, approvals or modified or new CE Certificates are obtained, and the FDA, comparable regulatory authorities in other jurisdictions or our notified body may not agree with our conclusions regarding whether new approvals are required.

Any modification to a device approved through the PMA or HDE pathway that impacts the safety or effectiveness of the device requires submission to the FDA and FDA approval of a PMA supplement application or even a new PMA or HDE application, as the case may be. The FDA requires a company to make the determination as to whether a new PMA, HDE or PMA supplement application is to be filed, but the FDA may review the company's decision. For example, in the past, we have made initial determinations that certain modifications did not require the filing of a new PMA or PMA supplement application and have notified the FDA of these changes in our PMA Annual Report, but after its review of our PMA Annual Report, the FDA requested that we submit these modifications to the FDA as a PMA supplement application. From time to time, we may make other changes to the delivery systems, software, packaging, manufacturing facilities and manufacturing processes and may submit additional PMA supplement applications for these changes. FDA may conduct a facility inspection as part of its review and approval process. In addition, it is possible that the FDA will require a human factors (user interface) study. It is also possible that the FDA may require additional clinical data. We can provide no assurance that we will receive FDA approval for these changes on a timely basis, or at all. We also may make additional changes in the future that we may determine do not require the filing of a new PMA or PMA supplement application. The FDA may not agree with our decisions regarding whether the filing of new PMAs or PMA supplement applications are required.

In addition, any substantial change introduced to a medical device or to the quality system certified by our notified body requires a new conformity assessment of the device and can lead to changes to the CE Certificates or the preparation of a new CE Certificate of Conformity. Substantial changes may include, among others, the introduction of a new intended use of the device, a change in its design or a change in the company's suppliers. Responsibility for determination that a modification constitutes a substantial change lies with the manufacturer of the medical device. We must inform the notified body that conducted the conformity assessment of the Products we market or sell in the EU of any planned substantial changes to our quality system or changes to our Products that could, among other things, affect compliance with the Essential Requirements laid down in Annex I to the MDD or the devices' intended use. The notified body will then assess the changes and verify whether they affect the Product's conformity with the Essential Requirements laid down in Annex I to the MDD or the device. If the assessment is favorable, the notified body will issue a new CE Certificate or an addendum to the existing CE Certificate attesting compliance with the Essential Requirements laid down in Annex I to the MDD. There is a risk that the competent authorities of the EU member states or our notified body may disagree with our

assessment of the changes introduced to our Products. The competent authorities of the EU member states or our notified body also may come to a different conclusion than the FDA on any given product modification.

In addition, medical devices that have obtained a CE Certification under the MDD may in principle continue to be marketed under such CE Certificate until the CE Certificate expires and at the latest until May 27, 2024, provided that the manufacturer complies with the MDR's additional requirements related to post-marketing surveillance, market surveillance, vigilance, and registration of economic operators and of devices. However, if such medical devices undergo a significant change in their design or intended use, we would need to obtain a new CE Certificate under the MDR for these devices.

If the FDA disagrees with us and requires us to submit a new PMA, HDE, or PMA supplement application for then-existing modifications and/or the competent authorities of the EU member states or our notified body disagree with our assessment of the change introduced in a product, its design or its intended use, we may be required to cease promoting or to recall the modified product until we obtain approval and/or until a new conformity assessment has been conducted in relation to the product, as applicable. In addition, we could be subject to significant regulatory fines or other penalties. Furthermore, our Products could be subject to recall if the FDA, comparable regulatory authorities in other jurisdictions, or our notified body determine, for any reason, that our Products are not safe or effective or that appropriate regulatory submissions were not made. Any recall or requirement that we seek additional approvals or clearances could result in significant delays, fines, increased costs associated with modification of a product, loss of revenues and potential operating restrictions imposed by the FDA, comparable foreign regulatory authorities in other jurisdictions, or our notified body. Delays in receipt or failure to receive approvals/certification, or the failure to comply with any other existing or future regulatory requirements, could reduce our sales, profitability and future growth prospects.

In addition to FDA requirements, we will spend considerable time and money complying with other federal, state, local and foreign rules, regulations and guidance and, if we are unable to fully comply with such rules, regulations and guidance, we could face substantial penalties.

We are subject to extensive regulation by the U.S. federal government and the states and other countries in which we conduct our business. U.S. federal government healthcare laws apply when we submit a claim on behalf of a U.S. federal healthcare program beneficiary, or when a customer submits a claim for an item or service that is reimbursed under a U.S. federal government-funded healthcare program, such as Medicare or Medicaid. The laws that affect our ability to operate our business in addition to the Federal Food, Drug, and Cosmetic Act and FDA regulations include, but are not limited to, the following:

- the Federal Anti-Kickback Statute, an intent-based federal criminal statute which prohibits knowingly and willfully offering, providing, soliciting or receiving remuneration of any kind to induce or reward, or in return for, referrals or the purchase, lease, order or recommendation or arranging of any items or services reimbursable by a federal healthcare program;
- the Federal Civil False Claims Act, which imposes civil penalties, including through civil whistleblower or "qui tam" actions, for knowingly submitting or causing the submission of false or fraudulent claims of payment to the federal government, knowingly making, using or causing to be made or used a false statement or record material to payment of a false claim or avoiding, decreasing or concealing an obligation to pay money to the federal government;
- the Federal Criminal False Claims Act, which is similar to the Federal Civil False Claims Act and imposes criminal liability on those that make or present a false, fictitious or fraudulent claim to the federal government;
- Medicare laws and regulations that prescribe requirements for coverage and reimbursement, including the conditions of participation for DME suppliers, and laws prohibiting false claims or unduly influencing selection of products for reimbursement under Medicare and Medicaid;
- healthcare fraud statutes that prohibit false statements and improper claims to any third-party payer;
- the Federal Physician Self-Referral Law, commonly known as the Stark law, which, absent an applicable
 exception, prohibits physicians from referring Medicare and Medicaid patients to an entity for the provision
 of certain designated health services ("DHS"), including DME, if the physician (or a member of the
 physician's immediate family) has an impermissible financial relationship with that entity and prohibits the
 DHS entity from billing for such improperly referred services;

- the Federal Beneficiary Anti-Inducement Statute, which prohibits the offering of any remuneration to a
 beneficiary of Medicare or Medicaid that is likely to influence that beneficiary's choice of provider or supplier.
 This can include, but is not limited to, inappropriate provision of patient services including financial
 assistance. Recent government investigations have focused on this particular prohibition. There are
 established exceptions from liability, but we cannot guarantee that all of our practices will fall squarely within
 those exceptions;
- similar state anti-kickback, false claims, insurance fraud and self-referral laws, which may not be limited to
 government-reimbursed items, as well as state laws that require us to maintain permits or licenses to
 distribute DME;
- federal and state accreditation and licensing requirements applicable to DME providers and equivalent requirements in other jurisdictions;
- the U.S. Foreign Corrupt Practices Act, which can be used to prosecute companies in the U.S. for arrangements with physicians or other parties outside the U.S. if the physician or party is a government official of another country and the arrangement violates the law of that country;
- the Federal Trade Commission Act, the Lanham Act and similar federal and state laws regulating truthfulness in advertising and consumer protection; and
- the Federal Physician Payments Sunshine Act, the French Sunshine Act and similar state and foreign laws, which require periodic reporting of payments and other transfers of value made to U.S. and French-licensed physicians, teaching hospitals, and for reports submitted on or after January 1, 2022 in the U.S., physician assistants, nurse practitioners, clinical nurse specialists, certified nurse anesthetists, and certified nursemidwives.

Similar laws exist in the EU, individual EU member states and other countries. These laws are complemented by EU or national professional codes of practices.

HIPAA provides data privacy and security provisions for safeguarding medical information. Additionally, states in the U.S. are enacting local privacy laws (e.g., California). In the EU, the GDPR harmonizes data privacy laws and rules on the processing of personal data, including patient and employee data, across the EU. The GDPR has a number of strict data protection and security requirements for companies processing data of EU residents, including when such data is transferred outside of the EU. Additionally, we need to comply with analogous privacy laws in other jurisdictions in which we operate, such as the Israeli Privacy Protection Law, the Asia Pacific Economic Cooperation Privacy Framework, and Japan's Act on the Protection of Personal Information.

The laws and codes of practices applicable to us are subject to evolving interpretations. Moreover, certain U.S. federal and state laws regarding healthcare fraud and abuse and certain laws in other jurisdictions regarding interactions with healthcare professionals and patients are broad and we may be required to restrict certain of our practices to be in compliance with these laws. Healthcare fraud and abuse laws also are complex and even minor, inadvertent irregularities, or even the perception of impropriety, can potentially give rise to claims that a statute has been violated.

Any violation of these laws could have a material adverse effect on our business, prospects, financial condition and results of operations and cause our stock price to decline. Similarly, if there is a change in law, regulation or administrative or judicial interpretations, we may have to change our business practices or our existing business practices could be challenged as unlawful, which likewise could have a material adverse effect on our business, prospects, financial condition and results of operations and cause our stock price to decline. Fines and penalties for violations of these laws and regulations could include severe criminal and civil penalties, including, for example, significant monetary damages, exclusion from participation in the federal healthcare programs and permanent disbarment of key employees. Any penalties, damages, fines, curtailment or restructuring of our operations would adversely affect our ability to operate our business, our prospects and our financial results. In addition, any action against us for violation of these laws, even if we successfully defend against it, could cause us to incur significant legal expenses, divert our management's attention from the operation of our business and damage our reputation.

In addition, although we believe that we have the required licenses, permits and accreditation to dispense our Products in the future, a regulator could find that we need to obtain additional licenses or permits. We also may be subject to mandatory reaccreditation and other requirements in order to maintain our billing privileges. Failure to satisfy those requirements could cause us to lose our privileges to bill governmental and private payers. If we are required to obtain permits or licenses that we do not already possess, we also may become subject to substantial additional regulation or incur significant expense.

To ensure compliance with Medicare, Medicaid and other regulations, federal and state governmental agencies and their agents, including DME MACs, may conduct audits of our operations to support our claims submitted for reimbursement of items furnished to beneficiaries and health care providers. Depending on the nature of the conduct found in such audits and whether the underlying conduct could be considered systemic, the resolution of these audits could adversely impact our revenue, financial condition and results of operations.

If we, our collaborative partners, our contract manufacturers or our component suppliers fail to comply with the FDA's QSR or equivalent regulations established in other countries, the manufacturing and distribution of our Products could be interrupted, and our Product sales and results of operations could suffer.

We, our collaborative partners, our contract manufacturers and our component suppliers are required to comply with the FDA's QSR and the equivalent quality system requirements imposed by the laws and regulations in other jurisdictions, which are a complex regulatory framework that covers the procedures and documentation of the design, testing, production, control, quality assurance, labeling, packaging, sterilization, storage and shipping of our Products. We cannot assure you that our facilities or our contract manufacturers' or component suppliers' facilities would pass any future quality system inspection. If our or any of our contract manufacturers' or component suppliers' facilities fails a quality system inspection, the manufacturing or distribution of our Products could be interrupted and our operations disrupted. Failure to take adequate and timely corrective action in response to an adverse quality system inspection could force a suspension or shutdown of our packaging and labeling operations or the manufacturing operations of our contract manufacturers, and lead to suspension, variation or withdrawal of our regulatory approvals or a recall of our Products. If any of these events occurs, we may not be able to provide our customers with our Products on a timely basis, our reputation could be harmed and we could lose customers, any or all of which could have a material adverse effect on our business, prospects, financial condition and results of operations and cause our stock price to decline.

Our Products may in the future be subject to recalls that could harm our reputation, business and financial results.

The FDA and similar governmental authorities in other jurisdictions have the authority to require the recall of commercialized products in the event of material deficiencies or defects in design or manufacture. In the case of the FDA, the authority to require a recall must be based on an FDA finding that there is a reasonable probability that the device would cause serious injury or death. In addition, governmental bodies in other jurisdictions have the authority to require the recall of our Products in the event of material deficiencies or defects in design or manufacture. Distributors and manufacturers may, under their own initiative, recall a product if any material deficiency in a device is found. A government-mandated or voluntary recall by us or one of our manufacturers could occur as a result of component failures, manufacturing errors, design or labeling defects or other deficiencies and issues. The FDA requires that certain classifications of recalls be reported to the FDA within ten working days after the recall is initiated. Requirements for the reporting of product recalls to the competent authorities are imposed in other jurisdictions in which our Products are or would be marketed in the future. Companies are required to maintain certain records of recalls, even if they are not reportable to the FDA or to the competent authorities of other countries. In the future, we may initiate voluntary recalls involving our Products that we determine do not require notification of the FDA or to other equivalent non-U.S. authorities. If the FDA or the equivalent non-U.S. authorities disagree with our determinations, they could require us to report those actions as recalls. A future recall announcement could harm our reputation with customers and negatively affect our sales. In addition, the FDA and the equivalent non-U.S. authorities could take enforcement action if we fail to report the recalls when they were conducted. Recalls of our Products would divert managerial and financial resources and could have a material adverse effect on our business, prospects, financial condition and results of operations and cause our stock price to decline.

If our Products cause or contribute to a death or a serious injury, or malfunction in certain ways, we will be subject to medical device reporting regulations, which can result in voluntary corrective actions or agency enforcement actions.

Under the FDA Medical Device Reporting regulations and the equivalent regulations applicable in other jurisdictions in which our Products are or may be marketed in the future, medical device manufacturers are required to report to the FDA and to the equivalent non-U.S. authorities information that a device has or may have caused or contributed to a death or serious injury or has malfunctioned in a way that would likely cause or contribute to death or serious injury if the malfunction of the device or one of our similar devices were to recur. If we fail to report these events to the FDA or to the equivalent authorities in other jurisdictions within the required time frames, or at all, the FDA or the equivalent authorities in other jurisdictions could take enforcement action against us. Any such adverse event

involving our Products also could result in future voluntary corrective actions, such as recalls or customer notifications, or agency action, such as inspection or enforcement action. Any corrective action, whether voluntary or involuntary, as well as defending ourselves in a lawsuit, will require the dedication of our time and capital, distract management from operating our business, and may harm our reputation and financial results.

We may be subject to fines, penalties or injunctions if we are determined to be promoting the use of our Products for unapproved or off-label uses.

Medical devices may be marketed only for the indications for which they are approved. Our promotional materials and training materials must comply with FDA regulations and other applicable laws and regulations governing the promotion of our Products in the U.S. and other jurisdictions. Currently, Optune is approved for treatment of adult patients with newly diagnosed GBM (in combination with temozolomide) and recurrent GBM in the U.S. and is approved for treatment of adult patients with GBM in Japan. In the EU and Switzerland, we have CE marked the Optune delivery system for the treatment of newly diagnosed GBM (in combination with temozolomide), recurrent GBM, and advanced NSCLC (in combination with standard-of-care chemotherapy). Optune is also approved in Israel and in Australia for the treatment of recurrent GBM and newly diagnosed GBM (in combination with temozolomide). The Optune Lua System is only approved in the U.S., the EU and Switzerland for the treatment of unresectable, locally advanced or metastatic MPM.

If the FDA or the competent authorities in other jurisdictions, including the EU member states, determine that our promotional materials or training constitutes promotion of an unapproved use, they could request that we modify our training or promotional materials or subject us to regulatory or enforcement actions, including the issuance of an untitled or warning letter, an injunction, seizure, civil fines and criminal penalties. It is also possible that authorities in other federal, state or national enforcement in other jurisdictions might take action if they consider our promotional or training materials to constitute promotion of an unapproved use, which could result in significant fines or penalties under other statutory authorities, such as laws prohibiting false claims for reimbursement. In that event, our reputation could be damaged and the commercialization of our Products could be impaired.

The United Kingdom's exit from the EU could adversely impact our business, results of operations and financial condition.

On January 31, 2020, the United Kingdom ("UK") officially withdrew from the EU ("Brexit"). At this time, we do not market our Products in the UK; however, Brexit has and will continue to have an effect on the economy of the EU and the rest of Europe. We cannot predict the impact that Brexit will have on our business generally and European activities more specifically, and no assurance can be given that our operating results, financial condition and prospects would not be adversely impacted by the result.

Changes in tax or other laws, regulations or treaties, changes in our status under U.S. or non-U.S. laws or adverse determinations by taxing or other governmental authorities could increase our tax burden or otherwise affect our financial condition or results of operations, as well as subject our shareholders to additional taxes.

The amount of taxes we pay is subject to a variety of tax laws in the various jurisdictions in which we and our subsidiaries are organized and operate. Our domestic and international tax liabilities are dependent on the location of earnings among these various jurisdictions. Such tax liabilities could be affected by changes in tax or other laws, treaties and regulations, as well as the interpretation or enforcement thereof by tax or other governmental entities in any relevant jurisdiction. The amount we pay in tax to any particular jurisdiction depends, in part, on the correct interpretation of the tax laws in such jurisdiction, and we have made a number of determinations as to the effect of such tax laws in our particular circumstances. In some cases, the determinations we have made as to the effect of the tax laws in a particular jurisdiction depend on the continuing effectiveness of administrative rulings we have received from the tax authorities in that jurisdiction, while in other cases, our determinations are based on the reasoned judgment of our tax advisors. Although we believe that we are in compliance with the administrative rulings we have received, that the assumptions made by our tax advisors in rendering their advice remain correct, and that as a result we are in compliance with applicable tax laws in the jurisdictions where we and our subsidiaries are organized and operate, a taxing authority in any such jurisdiction may challenge our interpretation of those laws and assess us or any of our subsidiaries with additional taxes.

Additionally, from time to time, proposals can be made and legislation can be introduced to change the tax laws, regulations or interpretations thereof (possibly with retroactive effect) of various jurisdictions or limit tax treaty benefits that, if enacted, could materially increase our tax burden, increase our effective tax rate or otherwise have a material adverse impact on our financial condition and results of operations. It is possible that these changes could

adversely affect our business. While we monitor proposals and other developments that would materially impact our tax burden and effective tax rate and investigate our options accordingly, we could still be subject to increased taxation on a going forward and retroactive basis no matter what action we undertake if certain legislative proposals or regulatory changes are enacted, certain tax treaties are amended and/or our interpretation of applicable tax or other laws is challenged and determined to be incorrect. Any alternative interpretations of applicable tax laws asserted by a tax authority or changes in tax laws, regulations or accounting principles that limit our ability to take advantage of tax treaties between jurisdictions, modify or eliminate the deductibility of various currently deductible payments, increase the tax burden of operating or being resident in a particular country, result in transfer pricing adjustments or otherwise require the payment of additional taxes, may have a material adverse effect on our cash flows, financial condition and results of operations. The termination or revision of any of our tax rulings or indirect tax exemptions that we have or may have in the future may have a material adverse effect on our cash flows, financial condition and results of operations.

We are affected by and subject to environmental laws and regulations that could be costly to comply with or that may result in costly liabilities.

We are subject to environmental laws and regulations, including those that impose various environmental controls on the manufacturing, transportation, storage, use and disposal of batteries and hazardous chemicals and other materials used in, and hazardous waste produced by, the manufacturing of our Products. We incur and expect to continue to incur costs to comply with these environmental laws and regulations. Additional or modified environmental laws and regulations, including those relating to the manufacture, transportation, storage, use and disposal of materials used to manufacture our Products or restricting disposal or transportation of batteries, may be imposed that may result in higher costs.

In addition, we cannot predict the effect that additional or modified environmental laws and regulations may have on us, our third-party suppliers of equipment, batteries and our Products or our customers. For example, we and our suppliers rely on the exemption in European Directive 2011/65/EU relating to the restriction of the use of certain hazardous substances in electrical and electronic equipment, set out in Annex IV, relating to lead content in our arrays. To the extent this exemption is revoked or amended, it may have a material impact on our business and results of operations.

Safety issues concerning lithium-ion batteries could have a material adverse impact on our business.

Our Products use lithium-ion batteries. On rare occasions, lithium-ion cells can rapidly release the energy they contain by venting smoke, heat, and flames in a manner that can ignite nearby materials as well as other lithium-ion cells. A failure in the lithium-ion battery contained in a Product could occur, which could result in accidents, casualty or damages, and subject us to lawsuits, product recalls, or redesign efforts. In addition, we store a significant number of lithium-ion cells at our facilities. Any failure of battery cells or a safety issue or fire related to the cells could disrupt our operations. Such damage or injury could lead to adverse publicity and potentially a safety recall. The transportation of lithium and lithium-ion batteries is regulated worldwide.

Laws regulating the transportation of batteries have been and may be enacted which could impose additional costs that could harm our ability to be profitable. If additional restrictions are put in place that limit our ability to ship our Products by air freight or on water borne cargo, such restrictions could have an adverse effect on our supply chain, our inventory management procedures and processes and our ability to fill prescriptions and service patients in a timely manner, which could have a material adverse effect on our business, prospects, financial condition and results of operations. In addition, compliance with future worldwide or International Air Transport Association approval process and regulations could require significant time and resources from our technical staff and, if redesign were necessary, could delay the introduction of new products.

Risks relating to intellectual property

If we fail to protect, sustain, further build and enforce our intellectual property rights, including to our proprietary technology, trade secrets or know how, competitors may be able to develop competing therapies.

Our success depends, in part, on our ability to obtain and maintain protection for our Products and technologies under the patent laws or other intellectual property laws of the U.S. and other countries. The standards that the U.S. Patent and Trademark Office ("USPTO") and its counterparts in other jurisdictions use to grant patents are not always applied predictably or uniformly and can change. Consequently, we cannot be certain as to whether pending patent applications will result in issued patents, and we cannot be certain as to the type and extent of patent claims

that may be issued to us in the future. Any issued patents may not contain claims that will permit us to stop competitors from using similar technology.

Our current intellectual property portfolio consists of over 185 issued patents. The scope of some of our patents is limited to certain ranges. For example, some of our patents protect low-intensity (1-3 V/cm) and intermediate frequency (100-300 kHz) alternating electric fields, but do not cover intensities and frequencies for electric fields that are outside of these ranges. While intensities and frequencies of electric fields outside of these ranges have not yet proven to be effective treatment modalities, that may not be the case in the future. Our patent position is generally uncertain and involves complex legal and factual questions.

In the U.S., our patents have expected expiration dates between 2021 and 2037. Patent expiration could adversely affect our ability to protect future product development and our competitors may develop and market competing products. We have also filed additional patent applications in several countries that may never be issued. Consequently, our operating results and financial position could be materially adversely affected. In addition, due to the extensive time needed to develop, test and obtain regulatory approval for our treatment therapies, any patents that protect our product candidates may expire early during commercialization. This may reduce or eliminate any market advantages that such patents may give us and harm our financial position. If we fail to develop and successfully launch new products prior to the expiration of patents for our existing products, our sales and achieving patient acceptance with respect to those products could decline significantly. We may not be able to develop and successfully launch more advanced replacement products before these and other patents expire.

We have limited intellectual property rights outside of our key markets. In some countries outside the U.S., we do not have any intellectual property rights, and our intellectual property rights in other countries outside the U.S. have a different scope and strength compared to our intellectual property rights in the U.S. Consequently, we may not be able to prevent third parties from practicing our inventions in all countries outside the U.S. Competitors may use our technologies in jurisdictions where we have not obtained patent protection to develop their own products and further, may export otherwise infringing products to territories where we have patent protection, but where enforcement rights are not as strong as those in the U.S. These products may compete with our delivery systems, and our patents or other intellectual property rights may not be effective or adequate to prevent such competition.

For a variety of reasons, we may decide not to file for patent protection for certain of our intellectual property. Our patent rights underlying TTFields and our Products may not be adequate, and our competitors or customers may design around our proprietary technologies or independently develop similar or alternative technologies or products that are equal or superior to ours without infringing on any of our patent rights. In addition, the patents licensed or issued to us may not provide a competitive advantage, and may be insufficient to prevent others from commercializing products similar or identical to ours. The occurrence of any of these events could have a material adverse effect on our business, prospects, financial condition and results of operations and cause our stock price to decline.

Our existing and future patent portfolio also may be vulnerable to legal challenges. The standards that courts use to interpret patents are not always applied predictably or uniformly and can change, particularly as new technologies develop. On September 16, 2011, President Obama signed into law the Leahy-Smith America Invents Act ("AIA") a significant patent law reform. The AIA implements a first-inventor-to-file standard for patent approval, changes the legal standards for patentability and creates a post-grant review system. As a result of the uncertainties of patent law in general, and surrounding the interpretation of the AIA in particular, we cannot predict with certainty how much protection, if any, will be given to our patents if we attempt to enforce them and they are challenged in court. Any attempt to enforce our intellectual property rights may also be time-consuming and costly, may divert the attention of management from our business, may ultimately be unsuccessful or may result in a remedy that is not commercially valuable. Such attempts may also provoke third parties to assert claims against us or result in our intellectual property being narrowed in scope or declared to be invalid or unenforceable.

In addition, we rely on certain proprietary trade secrets, know-how and other confidential information. We have taken measures to protect our unpatented trade secrets, know-how and other confidential information, including the use of confidentiality and assignment of inventions agreements with our employees, consultants and certain contractors. It is possible, however, that these persons may breach or challenge the agreements, that our trade secrets may otherwise be misappropriated or that competitors may independently develop or otherwise discover our trade secrets. There is therefore no guarantee that we will be able to obtain, maintain and enforce the intellectual property rights that may be necessary to protect and grow our business and to provide us with a meaningful competitive advantage, and our failure to do so could have a material adverse effect on our business, prospects, financial condition and results of operations and cause our stock price to decline.

The oncology and medical device industries are characterized by patent and other intellectual property litigation and disputes, and any litigation, dispute or claim against us may cause us to incur substantial costs, could place a significant strain on our financial resources, divert the attention of management from our business, harm our reputation and require us to remove certain delivery systems from the market.

Whether a product infringes a patent or violates other intellectual property rights involves complex legal and factual issues, the determination of which is often uncertain. Any intellectual property dispute, even a meritless or unsuccessful one, would be time consuming and expensive to defend and could result in the diversion of our management's attention from our business and result in adverse publicity, the disruption of research and development and marketing efforts, injury to our reputation and loss of revenues. Any of these events could negatively affect our business, prospects, financial condition and results of operations.

Third parties may assert that TTFields, our Products, the methods employed in the use of our Products or other activities infringe on their patents. Such claims may be made by competitors seeking to obtain a competitive advantage or by other parties, many of whom have significantly larger intellectual property portfolios than we have. Additionally, in recent years, individuals and groups have begun purchasing intellectual property assets for the purpose of making claims of infringement and attempting to extract settlements from companies like ours. With respect to our current Products, the risk of infringement claims is exacerbated by the fact that there are numerous issued and pending patents relating to the treatment of cancer. Because patent applications can take many years to issue, and in many cases remain unpublished for many months after filling, there may be applications now pending of which we are unaware that may later result in issued patents that our Products may infringe.

There could also be existing patents that one or more components of our Products or other delivery system candidates may inadvertently infringe. As the number of competitors in the market or other delivery system candidates grows, the possibility of inadvertent patent infringement by us or a patent infringement claim against us increases. To the extent we gain greater market visibility, our risk of being subject to such claims is also likely to increase. If a third party's patent was upheld as valid and enforceable and we were found to be infringing, we could be prevented from making, using, selling, offering to sell or importing our Products or other delivery system candidates, unless we were able to obtain a license under that patent or to redesign our systems to avoid infringement. A license may not be available at all or on terms acceptable to us, and we may not be able to redesign our Products to avoid any infringement. Modification of our Products or development of delivery system candidates to avoid infringement could require us to conduct additional clinical trials and to revise our filings with the FDA and other regulatory bodies, which would be time-consuming and expensive. If we are not successful in obtaining a license or redesigning our delivery systems, we may be unable to make, use, sell, offer to sell or import our delivery systems and our business could suffer. We may also be required to pay substantial damages and undertake remedial activities, which could cause our business to suffer.

We may also be subject to claims alleging that we infringe or violate other intellectual property rights, such as copyrights or trademarks, may have to defend against allegations that we misappropriated trade secrets, and may face claims based on competing claims of ownership of our intellectual property. The confidentiality and assignment of inventions agreements that our employees, consultants and other third parties sign may not in all cases be enforceable or sufficient to protect our intellectual property rights. In addition, we may face claims from third parties based on competing claims to ownership of our intellectual property.

We also employ individuals who were previously employed at other medical device companies, and as such we may be subject to claims that such employees have inadvertently or otherwise used or disclosed the alleged trade secrets or other proprietary information of their former employers. Any such litigation, dispute or claim could be costly to defend and could subject us to substantial damages, injunctions or other remedies, which could have a material adverse effect on our business, prospects, financial condition and results of operations and cause our stock price to decline.

Changes in U.S. patent law could diminish the value of patents in general, thereby impairing our ability to protect our delivery systems.

As is the case with other medical device companies, our success is heavily dependent on our intellectual property rights, and particularly on our patent rights. Obtaining and enforcing patents in the medical device industry involves both technological and legal complexity, and is therefore costly, time consuming and inherently uncertain. In addition, the U.S. has recently enacted and is currently implementing wide-ranging patent reform legislation. Recent U.S. Supreme Court rulings have narrowed the scope of patent protection available in certain circumstances and weakened the rights of patent owners in certain situations. In addition to increasing uncertainty with regard to our ability to obtain patents in the future, this combination of events has created uncertainty with respect to the value of

patents once obtained. Depending on decisions by the U.S. Congress, the federal courts and the USPTO, the laws and regulations governing patents could change in unpredictable ways that could further negatively impact the value of our patents, narrow the scope of available patent protection or weaken the rights of patent owners.

Risks relating to our ordinary shares and capital structure

The market price for our ordinary shares may be volatile, which could result in substantial losses.

The market price for our ordinary shares may be volatile and subject to wide fluctuations in response to factors such as publication of clinical studies relating to our Products, our system candidates or a competitor's product, actual or anticipated fluctuations in our quarterly results of operations, changes in financial estimates by securities research analysts, negative publicity, studies or reports, changes in the economic performance or market valuations of other companies that operate in our industry, changes in the availability of third-party reimbursement in the U.S. or other countries, changes in governmental regulations or in the status of our regulatory approvals or applications, announcements by us or our competitors of material acquisitions, strategic partnerships, joint ventures or capital commitments, intellectual property litigation, release of transfer restrictions on our outstanding ordinary shares, and economic or political conditions in the U.S. or elsewhere.

Our ordinary shares are issued under the laws of Jersey, which may not provide the level of legal certainty and transparency afforded by incorporation in a U.S. state.

We are incorporated under the laws of the Bailiwick of Jersey, Channel Islands. Jersey legislation regarding companies is largely based on English corporate law principles. However, there can be no assurance that Jersey law will not change in the future or that it will serve to protect investors in a similar fashion afforded under corporate law principles in the U.S., which could adversely affect the rights of investors.

U.S. shareholders may not be able to enforce civil liabilities against us.

We are a Jersey entity with most of our assets located outside of the U.S. Although we have appointed an agent for service of process in the U.S. for purposes of U.S. federal securities laws, a number of our directors and executive officers and a number of directors of each of our subsidiaries are not residents of the U.S., and all or a substantial portion of the assets of such persons are located outside the U.S. As a result, it may not be possible for investors to effect service of process within the U.S. upon such persons or to enforce against them judgments obtained in U.S. courts predicated upon the civil liability provisions of the federal securities laws of the U.S.

We have been advised by our Jersey lawyers that the courts of Jersey would recognize any final and conclusive judgment under which a sum of money is payable (not being a sum payable in respect of taxes or other charges of a like nature or in respect of a fine or other penalty) obtained against us in the courts of any other territory in respect of certain enforceable obligations in accordance with the principles of private international law as applied by Jersey law (which are broadly similar to the principles accepted under English common law) and such judgment would be sufficient to form the basis of proceedings in the Jersey courts for a claim for liquidated damages in the amount of such judgment. In such proceedings, the Jersey courts would not re-hear the case on its merits save in accordance with such principles of private international law. Obligations may not necessarily be enforceable in Jersey in all circumstances or in accordance with their terms; and in particular, but without limitation: (i) any agreement purporting to provide for a payment to be made in the event of a breach of such agreement would not be enforceable to the extent that the Jersey courts were to construe such payment to be a penalty that was excessive. in that it unreasonably exceeds the maximum damages that an obligee could have suffered as a result of the breach of an obligation; (ii) the Jersey courts may refuse to give effect to any provision in an agreement that would involve the enforcement of any revenue or penal laws in other jurisdictions; and (iii) the Jersey courts may refuse to allow unjust enrichment or to give effect to any provisions of an agreement (including provisions relating to contractual interest on a judgment debt) that it considers usurious.

We have borrowed a significant amount of debt and have the ability to borrow additional debt in the future, which could adversely affect our financial condition and results of operations and our ability to react to changes in our business.

We currently have two significant debt facilities outstanding. On November 5, 2020, we issued \$575 million of 0% Convertible Senior Notes due 2025 (the "Convertible Notes"). The Convertible Notes are senior unsecured obligations. The Convertible Notes do not bear regular interest, and mature on November 1, 2025, unless earlier repurchased, redeemed or converted. The Notes are not redeemable prior to November 6, 2023 and are convertible into a combination of cash and ordinary shares on or after August 1, 2025, or earlier upon certain events.

On November 6, 2020, we entered into a new \$150.0 million senior secured revolving credit facility with J.P. Morgan Chase Bank, N.A., as administrative agent, and a syndicate of relationship banks (the "Credit Facility"). We may, subject to certain conditions and limitations, increase the revolving credit commitments outstanding under the Credit Facility in an aggregate principal amount not to exceed \$250.0 million. The commitments under the Credit Facility are guaranteed by certain of our subsidiaries and secured by a first-lien of our and certain of our subsidiary's assets. Outstanding loans will bear interest at a sliding scale between LIBOR plus 2.75% and LIBOR plus 3.25% per annum. As of the date of this Annual Report, we had no outstanding balance borrowed under the Credit Facility.

Our existing indebtedness and any additional indebtedness we may incur under the Credit Facility or otherwise could require us to divert funds identified for other purposes for debt service and impair our liquidity position. In addition, the Credit Facility contains usual and customary restrictive covenants relating to the operation of our business, including restrictions on our ability to incur or guarantee additional indebtedness, to incur or permit to exist certain liens, and other restrictions on corporate actions.

The fact that a substantial portion of our cash flow from operations could be needed to make payments on our indebtedness could have important consequences, including the following:

- increasing our vulnerability to general adverse economic and industry conditions or increased interests rates;
- limiting the availability of our cash flow for other purposes and our flexibility in planning for or reacting to changes in our business and the markets in which we operate, which would place us at a competitive disadvantage compared to our competitors that may have less exposure to debt;
- limiting our ability to borrow additional funds for working capital, capital expenditures and other investments;
 and
- failing to comply with the covenants in our debt agreements could result in all of our indebtedness becoming immediately due and payable.

Our ability to obtain necessary funds through borrowing, as well as our ability to service our indebtedness, will depend on our ability to generate cash flow from operations. Our ability to generate cash is subject to general economic, financial, competitive, legislative, regulatory and other factors that are beyond our control. If our business does not generate sufficient cash flow from operations or if future borrowings are not available to us under our 2018 Credit Facility or otherwise in amounts sufficient to enable us to fund our liquidity needs, our financial condition and results of operations may be adversely affected. Our inability to make scheduled payments on our debt obligations in the future would require us to refinance all or a portion of our indebtedness on or before maturity, sell assets or seek additional equity investment. We may not be able to take any of such actions on a timely basis, on terms satisfactory to us or at all.

Transactions relating to our Convertible Notes may dilute the ownership interest of existing shareholders, or may otherwise depress the price of our ordinary shares.

The conversion of some or all of our Convertible Notes would dilute the ownership interests of existing shareholders to the extent we deliver shares upon conversion of any of such notes. Our Convertible Notes are convertible at the option of their holders prior to their scheduled terms under certain circumstances. In connection with the conversion of our Convertible Notes, we may deliver to the holders of such notes a significant number of our ordinary shares. Any sales in the public market of our ordinary shares issuable upon such conversion could adversely affect prevailing market prices of our ordinary shares. In addition, the existence of our Convertible Notes may encourage short selling by market participants because the conversion of such notes could be used to satisfy short positions, or anticipated conversion of such notes into our ordinary shares could depress the price of our ordinary shares.

ITEM 1B. UNRESOLVED STAFF COMMENTS

None.

ITEM 2. PROPERTIES

Our global supply chain and European operations center is located in Root, Switzerland, our U.S. operations center is located in Portsmouth, New Hampshire, and our research and development operations are located in Haifa, Israel. We also lease additional office and warehouse space across North America, Europe, Israel and Japan. We believe that our current facilities are adequate for our present purposes, but we may need additional space as we

continue to grow and expand our operations. We believe that suitable additional or alternative office, laboratory, and manufacturing space would be available as required in the future on commercially reasonable terms.

ITEM 3. LEGAL PROCEEDINGS

From time to time, we are involved in various legal proceedings, claims, investigations and litigation that arise in the ordinary course of our business. Litigation is inherently uncertain. Accordingly, we cannot predict with certainty the outcome of these matters. After considering a number of factors, including (but not limited to) the views of legal counsel, the nature of contingencies to which the Company is subject and prior experience, management believes that the ultimate disposition of these legal actions will not materially affect its consolidated financial position or results of operations.

ITEM 4. MINE SAFETY DISCLOSURES

None.

Information about our Executive Officers

Our executive officers are elected by and serve at the discretion of our board of directors. The following table lists information about our executive officers:

Name	Age	Position
Asaf Danziger	54	Chief Executive Officer and Director
William Doyle	58	Executive Chairman
Ely Benaim	60	Chief Medical Officer
Ashley Cordova	42	Chief Financial Officer
Wilhelmus Groenhuysen	63	Chief Operating Officer
Francis Leonard	41	Chief Development Officer
Todd Longsworth	46	General Counsel
Pritesh Shah	43	Chief Commercial Officer

Asaf Danziger has served as our Chief Executive Officer since 2002 and has been a director of NovoCure since 2012. From 1998 to 2002, Mr. Danziger was CEO of Cybro Medical, a subsidiary of Imagyn Medical Technologies, Inc. Mr. Danziger holds a B.Sc. in material engineering from Ben Gurion University of the Negev, Israel.

William Doyle has served as our Executive Chairman since 2016, as Chairman of the Board since 2009 and as a member of our Board of Directors since 2004. Mr. Doyle has been the managing director of WFD Ventures LLC, a private venture capital firm he co-founded, since 2002. Prior to 2002, Mr. Doyle was a member of Johnson & Johnson's Medical Devices and Diagnostics Group Operating Committee and was Vice President, Licensing and Acquisitions. While at Johnson & Johnson, Mr. Doyle was also chairman of the Medical Devices Research and Development Council, and Worldwide president of Biosense-Webster, Inc. and a member of the board of directors of Cordis Corporation and Johnson & Johnson Development Corporation, Johnson & Johnson's venture capital subsidiary. Earlier in his career, Mr. Doyle was a management consultant in the healthcare group of McKinsey & Company. Mr. Doyle is also a member of the Governing Board of the Pershing Square Sohn Cancer Research Alliance. From 2014 to 2016 he was a member of the investment team at Pershing Square Capital Management L.P., a private investment firm. Mr. Doyle has been a director of Elanco Animal Health, Inc. since 2020 and director of Minerva Neurosciences, Inc. since 2017. Mr. Doyle previously served as a director of Optinose, Inc., a commercial-stage specialty pharmaceuticals company, from 2004 to 2020. Mr. Doyle holds an S.B. in materials science and engineering from the Massachusetts Institute of Technology and an M.B.A. from Harvard Business School. Mr. Doyle serves on Harvard Business School's Board of Dean's Advisors and MIT's Institute of Medical Engineering & Science Visiting Committee.

Ely Benaim has been our Chief Medical Officer since 2019. Dr. Benaim previously served as Chief Medical Officer for Rexahn Pharmaceuticals from 2015 to 2019, where he was responsible for leading clinical development programs and providing strategic and clinical guidance. Prior to joining Rexahn, he was chief medical officer and senior vice president of regulatory affairs at BERG Health from 2013 to 2015. From 2011 to 2013, Dr. Benaim was senior director, clinical research and global clinical lead for Millennium Pharmaceuticals Inc./Takeda Pharmaceuticals Company. From 2007 to 2010, he was vice president, clinical affairs for Sangamo BioSciences. Dr. Benaim received his M.D. from the Universidad Central de Venazuela, Caracas, and completed his pediatric

residency training at the University of South Florida. Dr. Benaim completed fellowships in pediatric oncology and bone marrow transplantation at St. Jude's Children's Research Hospital.

Ashley Cordova has been our Chief Financial Officer since September 2020. From October 2018 to August 2020, Ms. Cordova served as our Senior Vice President, Finance and Investor Relations. Ms. Cordova joined us in June 2014 as Director of Global Treasury. In March 2015, she became our Senior Director, Investor Relations and Global Treasury, and in July 2016, she became our Vice President, Finance and Investor Relations. Prior to joining us, Ms. Cordova served in various financial roles at Zoetis Inc. from 2012 to 2014 and Pfizer Inc. from 2005 to 2012. Ms. Cordova graduated with a bachelor's degree in Music and Business from Furman University, and earned her International Master of Business Administration from the University of South Carolina.

Wilhelmus Groenhuysen has been our Chief Operations Officer since September 2020 and prior to that was our Chief Financial Officer since 2012. He has served on the Board of Optinose Inc., a commercial-stage specialty pharmaceuticals company, since October 2017. From 2007 to 2011, Mr. Groenhuysen worked for Cephalon, Inc., a U.S. biopharmaceutical company, last serving as executive vice president and chief financial officer, where he had responsibility for worldwide finance, commercial operations and risk management. From 1987 to 2007, Mr. Groenhuysen worked for Philips Group in various assignments in Europe, Asia and the United States, the latest of which started in 2002 when he was promoted to chief financial officer and senior vice president of Philips Electronics North America Corporation. Mr. Groenhuysen holds a Master's Degree in Business Economics from VU University Amsterdam and graduated as a Registered Public Controller at VU University Amsterdam.

Frank Leonard has been our Chief Development Officer since September 2020. Mr. Leonard joined Novocure in 2010, and most recently served as the Senior Vice President for Corporate Strategy and Health Policy. Prior to joining Novocure, Mr. Leonard was a venture capital investor focused on high-impact medical technologies. Mr. Leonard holds an A.B. from Harvard and an M.A. from the London School of Economics and Political Science.

Todd Longsworth joined Novocure in 2012 and serves as General Counsel. Mr. Longsworth worked for Cephalon, Inc., a U.S. biopharmaceutical company, from 2005 to 2012, last serving as Mergers and Acquisitions, Securities and Corporate Governance Counsel. Prior to joining Cephalon, he was an associate at WilmerHale LLP, a global law firm from 2001 to 2005. Mr. Longsworth earned his B.A. from Duke University and his J.D. from the University of Pennsylvania.

Pritesh Shah joined Novocure in November 2012 and serves as Chief Commercial Officer. Prior to joining Novocure, Mr. Shah had extensive experiences in leading oncology commercial and medical affairs functions at Roche, Genentech, Bristol-Myers Squibb, OSI Oncology and AVEO Oncology. He holds a Doctor of Pharmacy from the University of Maryland and a master's degree in Strategic Communication and Leadership from Seton Hall University.

ITEM 5. MARKET FOR REGISTRANT'S COMMON EQUITY, RELATED STOCKHOLDER MATTERS AND ISSUER PURCHASES OF EQUITY SECURITIES

Our ordinary shares are quoted on the NASDAQ Global Select Market under the symbol "NVCR."

Holders of Ordinary Shares

As of February 19, 2021, there were 22 holders of record of our ordinary shares. On February 19, 2021, the last reported sale price of our ordinary shares on the NASDAQ Global Select Market was \$190.17 per share.

Dividend Policy

We have not paid any dividends on our ordinary shares since our inception and do not anticipate paying any dividends on our ordinary shares in the foreseeable future.

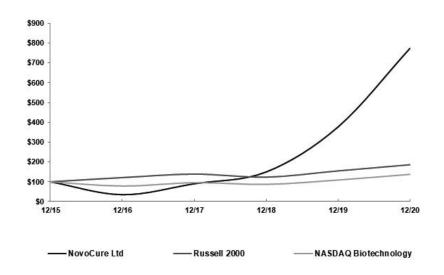
Performance Graph

The following performance graph is being furnished as part of this annual report and shall not be deemed "filed" with the SEC or incorporated by reference into any of our filings under the Securities Act of 1933, as amended (the "Securities Act"), or the Exchange Act, whether made before or after the date hereof and irrespective of any general incorporation language in any such filing.

The graph below matches our cumulative 5-Year total shareholder return on our ordinary shares with the cumulative total returns of the Russell 2000 index and the Nasdaq Biotechnology index. The graph tracks the performance of a \$100 investment in our ordinary shares and in each index (with the reinvestment of all dividends) from December 31, 2015 to December 31, 2020. Pursuant to applicable SEC rules, all values assume reinvestment of the full amount of all dividends; however, no dividends have been declared on our ordinary shares to date. The shareholder return shown on the graph below is not necessarily indicative of future performance, and we do not make or endorse any predictions as to future stockholder returns.

COMPARISON OF 5 YEAR CUMULATIVE TOTAL RETURN*

Among NovoCure Ltd, the Russell 2000 Index and the NASDAQ Biotechnology Index



*\$100 invested on 12/31/15 in stock or index, including reinvestment of dividends Fiscal year ending December 31.

Copyright@ 2021 Russell Investment Group. All rights reserved.

	12/15	12/16	12/17	12/18	12/19	12/20
NovoCure Ltd	100.00	35.11	90.34	149.73	376.88	773.88
Russell 2000	100.00	121.31	139.08	123.76	155.35	186.36
NASDAQ Biotechnology	100.00	78.65	95.67	87.19	109.08	137.90

Recent Sales of Unregistered Securities

From January 1, 2018 to December 31, 2020, we have issued the following securities in unregistered transactions, which include warrants and options to acquire our ordinary shares. We believe that each of the following instances was exempt from registration under the Securities Act in reliance on Regulation S under the Securities Act, under Section 4(a)(2) of the Securities Act regarding transactions not involving a public offering and under Rule 701 promulgated under the Securities Act:

Issuance	Date of sale or issuance	Number of securities	Conside (U.S. do thous	llars in
Exercise of Warrants	January 1, 2018 to December 31, 2018	440,960	\$	10

Issuer Purchases of Equity Securities

Not applicable.

Securities Authorized for Issuance Under Equity Compensation Plans

The following table gives information about our ordinary shares that may be issued upon the exercise of stock options and vesting of restricted stock units, as applicable, under all of our existing equity compensation plans as of December 31, 2020, including the 2003 Share Option Plan (the "2003 Plan"), the 2013 Share Option Plan (the "2013 Plan"), the 2015 Omnibus Incentive Plan (the "2015 Plan") and the Employee Share Purchase Plan (the "ESPP"). Each of the 2003 Plan, the 2013 Plan, the 2015 Plan and the ESPP has been approved by the Company's shareholders.

Equity Compensation Plan Information

Plan Category	(a) Number of Securities to be Issued Upon Exercise of Outstanding Options, Warrants and Rights	(b) Weighted Average Exercise Price of Outstanding Options, Warrants and Rights	(c) Number of Securities Remaining Available for Future Issuance (Excludes Securities Reflected in Column (a))
Equity compensation plans approved by shareholders	13,686,477	\$ 17.66	20,338,061
Equity compensation plans not approved by shareholders	_	_	
Total	13,686,477	\$ 17.66	20,338,061

ITEM 6. SELECTED FINANCIAL DATA

Omitted pursuant to SEC Release 33-10890, which eliminated Item 301 of Regulation S-K.

ITEM 7. MANAGEMENT'S DISCUSSION AND ANALYSIS OF FINANCIAL CONDITION AND RESULTS OF OPERATIONS

Management's Discussion and Analysis of Financial Condition and Results of Operations ("MD&A") is intended to provide information to assist you in better understanding and evaluating our financial condition and results of operations. We encourage you to read this MD&A in conjunction with our consolidated financial statements and the notes thereto included in Part II, Item 8 of this Annual Report on Form 10-K. This discussion contains forward-looking statements that involve risks and uncertainties. Please refer to the information under the heading "Cautionary Note Regarding Forward-Looking Statements" elsewhere in this report. References to the words "we," "our," "us," and the "Company" in this report refer to NovoCure Limited, including its consolidated subsidiaries.

Overview

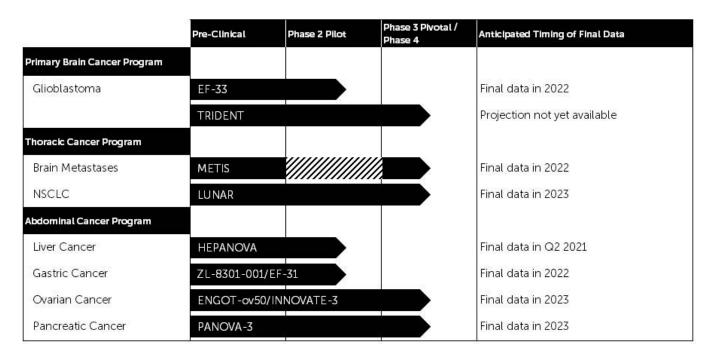
We are a global oncology company with a proprietary platform technology called Tumor Treating Fields ("TTFields"), which are electric fields tuned to specific frequencies that disrupt cancer cell division. Our key priorities are to drive commercial adoption of Optune and Optune Lua, our commercial TTFields delivery systems, and to advance clinical and product development programs intended to extend overall survival in some of the most aggressive forms of cancer.

Optune is approved by the U.S. Food and Drug Administration ("FDA") under the Premarket Approval ("PMA") pathway for the treatment of adult patients with newly diagnosed GBM in combination with temozolomide, a chemotherapy drug, and for adult patients with GBM following confirmed recurrence after chemotherapy as monotherapy treatment. We also have approval or a CE certificate to market Optune for the treatment of GBM in the European Union ("EU"), Japan and certain other countries. We market Optune in the U.S., Austria, Germany, Israel, Japan, Sweden and Switzerland, which we refer to as our "active markets." With respect to GBM, our sales and marketing efforts are principally focused on driving adoption with both neuro-oncologists and radiation oncologists. We are expanding our commercial operations into France with an initial focus on developing key opinion leader relationships in GBM and establishing a path to reimbursement for our Products.

Optune Lua is approved by the FDA under the Humanitarian Device Exemption ("HDE") pathway to treat MPM in combination with standard chemotherapies. We have received CE certification to market Optune Lua (under the name "NovoTTF-100L") in the EU and Switzerland. We currently market Optune Lua in the U.S., and are evaluating plans to expand access to our therapy for MPM patients in other markets. With respect to MPM, our commercial efforts are principally focused on generating awareness and on establishing a dialogue with third-party payers around access to Optune Lua.

We believe the mechanism of action behind TTFields therapy may be broadly applicable to solid tumor cancers. Currently, we are conducting phase 3 pivotal trials evaluating the use of TTFields in brain metastases from non-small-cell lung cancer ("brain metastases"), non-small-cell lung cancer ("NSCLC"), ovarian cancer and pancreatic cancer. In 2020, we enrolled our first patient in our global phase 4 TRIDENT trial to test the potential survival benefit of initiating Optune concurrent with radiation therapy versus following radiation therapy in patients with newly diagnosed GBM. We are also conducting phase 2 pilot trials evaluating the use of TTFields in liver cancer and gastric cancer, as well as testing the potential incremental survival benefit of TTFields delivered using high-intensity arrays versus standard arrays. We anticipate expanding our clinical pipeline over time to study the safety and efficacy of TTFields for additional solid tumor indications and combinations with other cancer treatment modalities. In the second quarter of 2021, we plan to launch the KEYNOTE B36 phase 2 pilot trial to study TTFields with pembrolizumab in first-line NSCLC through our clinical trial collaboration with MSD (a tradename of Merck & Co., Inc.).

The table below presents the current status of the ongoing clinical trials in our pipeline and anticipated timing of final data.



Our therapy is delivered through a medical device and we continue to advance our Products with the intention to extend survival and maintain quality of life for patients. We have several product development programs underway that prioritize impact on both TTFields' dose and patient ease of use. Our intellectual property portfolio contains over 185 issued patents and numerous patent applications pending worldwide. We believe we own global commercialization rights to our Products in oncology and are well-positioned to extend those rights into the future as we continue to find innovative ways to improve our Products.

In 2018, we granted Zai Lab (Shanghai) Co., Ltd. ("Zai") a license to commercialize Optune in China, Hong Kong, Macau and Taiwan ("Greater China") under a License and Collaboration Agreement (the "Zai Agreement"). The Zai Agreement also establishes a development partnership intended to accelerate the development of TTFields in multiple solid tumor cancer indications. For additional information, see Note 12 to the Consolidated Financial Statements.

Impact of COVID-19

In March 2020, the World Health Organization ("WHO") declared COVID-19 a global pandemic. Since the pandemic began, we have been following the guidance of the WHO, the U.S. Centers for Disease Control and Prevention, and local health authorities in all of our active markets and we have adjusted the way we conduct business to adapt to the evolving situation. The COVID-19 pandemic did not have a material impact on our financial results throughout 2020. The pandemic has had and is having an impact on our day-to-day operations, which varies by region based on factors such as geographical spread, stage of containment and recurrence of the pandemic in each region. We believe the prolonged disruption caused by COVID-19 is resulting in increased volatility across global health care systems, such as fluctuations in patient volumes and changes in patterns of care in certain regions, which is currently impacting and might continue to impact our business and clinical trials in the future. For example, we continue to see fluctuations in the timing of surgeries and radiation therapy in certain regions, which has had some adverse influence on the eligible patient population for Optune. TTFields is an emerging modality in cancer care and requires significant educational effort to drive awareness and acceptance of our therapy. We have relied heavily on virtual engagement to manage these educational efforts for nearly a year, which poses challenges to our ability to effectively communicate and engage with our customers and partners around the world.

Given the aggressive nature of the cancers that we treat, we believe that the fundamental value proposition of the TTFields platform remains unchanged. We continue to evaluate and plan for the potential effects of COVID-19 on our business moving forward. The extent to which the COVID-19 pandemic may impact our business and clinical trials in the future will depend on further developments, which are highly uncertain and cannot be predicted with

confidence. The COVID-19 pandemic may also heighten many of the other risks described in our risk factors disclosed in this Annual Report.

We view our operations and manage our business in one operating segment. Our net revenues were \$494.4 million for the year ended December 31, 2020, \$351.3 million for the year ended December 31, 2019 and \$248.1 million for the year ended December 31, 2018. Our net income was \$19.8 million for the year ended December 31, 2020 and net loss \$7.2 million for the year ended December 31, 2019 and \$63.6 million for the year ended December 31, 2018. As of December 31, 2020, we had an accumulated deficit of \$631.1 million. Our net income resulted primarily from net revenue growth coupled with an ongoing commitment to disciplined management of expenses.

Commentary on Results of Operations

Net revenues

Our revenues are primarily derived from patients using our Products in our active markets. We charge for treatment with our Products on a monthly basis. Our potential net revenues per patient are determined by our ability to secure payment, the monthly fee we collect and the number of months that the patient remains on therapy.

We also receive revenues pursuant to the Zai Agreement. For additional information regarding the Zai Agreement, see Note 12 to the Consolidated Financial Statements.

Cost of revenues

We contract with third parties to manufacture our Products. Our cost of revenues is primarily comprised of the following:

- disposable arrays;
- depreciation expense for the field equipment, including the electric field generator used by patients; and
- personnel and overhead costs such as facilities, freight and depreciation of property, plant and equipment associated with managing our inventory, warehousing and order fulfillment functions.

Operating expenses

Our operating expenses consist of research, development and clinical trials, sales and marketing and general and administrative expenses. Personnel costs are a significant component for each category of operating expenses and consist of wages, benefits and bonuses. Personnel costs also include share-based compensation.

Research, development and clinical trials

Our research, development and clinical trials activity is focused on advancing TTFields through clinical trials across multiple solid tumor types and improving the efficacy and usability of our delivery systems. Research, development and clinical trials costs, including direct and allocated expenses, are expensed as incurred and consist primarily of the following:

- personnel costs for those employees involved in our preclinical and basic research, clinical development programs, medical affairs, product development and regulatory activities;
- costs to conduct research, product development and clinical trial activity through agreements with contract research organizations and other third parties;
- manufacturing expenses associated with our Products, including durable components and disposable arrays, utilized in clinical trials and other research;
- costs associated with medical grants, publications, presentations and investigator-sponsored trials;
- professional fees related to regulatory approvals and conformity assessment procedures; and
- facilities, depreciation and other allocated expenses, which include direct and allocated expenses for rent
 and maintenance of facilities, depreciation of leasehold improvements and equipment and laboratory and
 other supplies.

The following table summarizes our research, development and clinical trial expenses by program for the years ended December 31, 2020, 2019 and 2018:

	Year ended December 31,							
U.S. dollars in thousands		2020		2019		2018		
Preclinical and basic research	\$	12,079	\$	6,874	\$	4,132		
Clinical development programs:								
METIS		5,147		4,699		3,640		
LUNAR		8,261		7,243		4,326		
PANOVA - 3		7,033		5,368		3,076		
INNOVATE - 3		14,190		4,822		510		
TRIDENT		3,709		424		_		
Other clinical trials		2,764		1,726		1,941		
Clinical administration		13,158		8,834		8,075		
Product development		9,710		4,944		3,367		
Medical affairs		21,058		15,531		7,714		
Other research and development costs (1)		34,901		18,538		13,793		
Research, development and clinical trials	\$	132,010	\$	79,003	\$	50,574		

(1) Other research, development and clinical trial costs include regulatory affairs, quality assurance, intellectual property, product safety, allocated facilities, other overhead costs and share-based compensation.

We are committed to investing strategically to maximize the growth potential of the TTFields platform. We expect growth in our research and development investments to continue into 2021 as we work to advance our pipeline programs and increase acceptance of Tumor Treating Fields across the global oncology community.

Sales and marketing

Sales and marketing expenses consist primarily of personnel costs, travel, marketing and promotional activities, commercial shipping and facilities costs. Over the next few years, we expect to continue to make significant expenditures associated with selling and marketing our Products, primarily in connection with continued commercialization in the United States, EU and Japan for the treatment of our approved indications.

General and administrative

General and administrative expenses consist primarily of personnel, professional fees and facilities costs. General and administrative personnel costs include our executive, finance, human resources, information technology and legal functions. These costs also include our contributions to support industry and patient groups. Our professional fees consist primarily of accounting, information technology, legal and other consulting costs. We expect that general and administrative expenses will increase to support our growth. In addition, we incur significant legal and accounting costs related to compliance with SEC rules and regulations, including the costs of achieving and maintaining compliance with Section 404 of the Sarbanes-Oxley Act of 2002 and compliance with rules of the NASDAQ Stock Market, as well as insurance, investor relations and other costs associated with being a public company.

Financial expenses, net

Financial expenses, net primarily consists of credit facility interest expense and related debt issuance costs, interest income from cash balances and short-term investments and gains (losses) from foreign currency transactions. Our reporting currency is the U.S. dollar. We have historically held substantially all of our cash balances in U.S. dollar denominated accounts to minimize the risk of translational currency exposure.

Critical accounting policies and estimates

In accordance with U.S. GAAP, in preparing our financial statements we must make estimates and assumptions that affect the reported amounts of assets and liabilities, the disclosure of contingent assets and liabilities as of the date of the financial statements and the reported amounts of net revenues and expenses during the reporting period. We develop and periodically change these estimates and assumptions based on historical experience and on various

other factors that we believe are reasonable under the circumstances. Actual results may differ from these estimates.

The critical accounting policies requiring estimates, assumptions and judgments that we believe have the most significant impact on our consolidated financial statements are described below.

Revenue recognition

In May 2014, the Financial Accounting Standards Board ("FASB") issued Accounting Standards Update ("ASU") 2014-09, Revenue from Contracts with Customers (Topic 606) (ASU 2014-09), an updated standard on revenue recognition and issued subsequent amendments to the initial guidance in March 2016, April 2016, May 2016 and December 2016 within ASU 2016-08, 2016-10, 2016-12 and 2016-20, respectively. The Company adopted the standard effective January 1, 2018 using the modified retrospective method for all contracts. The reported results for 2018 and thereafter reflect the application of Accounting Standards Codification ("ASC") 606 guidance while the reported results for 2017 were prepared under the guidance of ASC 605, *Revenue Recognition* (ASC 605). The amount of revenue recognized in 2018 and 2019 reflects the consideration to which the Company expects to be entitled to receive in exchange for our Products. The adoption of this standard did not have a material impact on our financial position, results of operations or cash flows. For additional information, see Note 2(m) to the Consolidated Financial Statements.

We also receive revenues pursuant to the Zai Agreement. For additional information regarding the Zai Agreement, see Note 12 to the Consolidated Financial Statements.

Share-based compensation

Under the FASB's ASC 718, Compensation-Stock Compensation, we measure and recognize compensation expense for share options granted to our employees and directors and for our ESPP based on the fair value of the awards on the date of grant. The fair value of share options is estimated at the date of grant using the Black-Scholes option pricing model and for market condition awards we also use the Monte-Carlo simulation model. Both models requires management to apply judgment and make estimates, including:

- the expected term of the stock option award, which we calculate using the simplified method, in accordance with ASC No.718-10-S99-1 (SAB No. 110) as we have insufficient historical information regarding our stock options to provide a basis for an estimate;
- the expected share price volatility of our underlying ordinary shares, which we estimate based on the
 historical volatility of a representative group of publicly traded biopharmaceutical and medical technology
 companies with similar characteristics to us for a period matching the expected term assumption when
 there is not sufficient historical information for our ordinary shares;
- the risk-free interest rate, which we base on the yield curve of U.S. Treasury securities with periods commensurate with the expected term of the options being valued; and
- the expected dividend yield, which we estimate to be zero based on the fact that we have never paid cash dividends and have no present intention to pay cash dividends.

For information about our ESPP, see Note 14(b) to the Consolidated Financial Statements.

We recognize share-based compensation costs only for those shares expected to vest over the requisite vesting period of the award, which is generally the option vesting term of four years, using the accelerated method.

The table below summarizes the assumptions that were used to estimate the fair value of the options granted to employees during the periods presented:

	Year	Year ended December 31,						
	2020	2019	2018					
Expected term (years)	5.50-6.00	5.50-6.00	5.50-6.25					
Expected volatility	54%-56%	55%-61%	52%-55%					
Risk-free interest rate	0.30%-0.86%	1.73%-2.40%	2.70%-2.99%					
Dividend yield	0.00%	0.00%	0.00%					

If any of the assumptions used in the Black-Scholes option pricing model change significantly, share-based compensation for future awards may differ materially from the awards granted previously.

So long as our ordinary shares are publicly traded in a liquid market, we will rely on the daily trading price of our ordinary shares when we estimate the fair value of options granted.

We incurred share-based compensation expense of \$75.7 million, \$52.4 million and \$39.8 million during the years ended December 31, 2020, 2019 and 2018, respectively. As of December 31, 2020, we have unrecognized compensation expense of \$96.3 million, which is expected to be recognized over a weighted average period of approximately 2.9 years. We expect to continue to grant equity awards in the future, and to the extent that we do, our recognized share-based compensation expense will likely increase. For additional information, see Note 14(b) to the Consolidated Financial Statements.

Long-lived assets

Property and equipment and field equipment are stated at cost, net of accumulated depreciation. Depreciation is calculated using the straight-line method over the estimated useful life of the relevant asset. We make estimates of the useful life of our property and equipment and field equipment, based on similar assets purchased in the past and our historical experience with such similar assets, in order to determine the depreciation expense to be recorded for each reporting period.

Our field equipment consists of equipment being utilized under rental agreements accounted for on a monthly basis as an operating lease, as well as service pool equipment. Service pool equipment is equipment owned and maintained by us that is swapped for equipment that needs repair or maintenance by us while being used by a patient. We record a provision for any excess, lost or damaged equipment when warranted based on an assessment of the equipment.

We assess impairment whenever events or changes in circumstances indicate that the carrying amount of the asset is impaired or the estimated useful life is no longer appropriate. Circumstances such as changes in technology or in the way an asset is being used may trigger an impairment review. For additional information, see Notes 2(i) and 2(j) to the Consolidated Financial Statements.

Inventories

Inventories are stated at the lower of cost or net realizable value. We regularly evaluate the ability to realize the value of inventory. If the inventories are deemed damaged, if actual demand for our delivery systems declines, or if market conditions are less favorable than those projected, inventory write-offs may be required. For additional information, see Note 2(h) to the Consolidated Financial Statements.

Income taxes

As part of the process of preparing our consolidated financial statements, we are required to calculate our income taxes based on taxable income by jurisdiction. We make certain estimates and judgments in determining our income taxes, including assessment of our uncertain tax positions, for financial statement purposes. Significant changes to these estimates may result in an increase or decrease to our tax provision in the subsequent period when such a change in estimate occurs.

Uncertain tax positions are based on estimates and assumptions that have been deemed reasonable by management. Our estimates of unrecognized tax benefits and potential tax benefits may not be representative of actual outcomes.

For additional information, see Note 13 to the Consolidated Financial Statements.

Recently issued accounting pronouncements

For a description of our recently issued accounting pronouncements, see Note 2(aa) to the Consolidated Financial Statements.

Results of operations

The following discussion provides an analysis of our results of operations and reasons for material changes therein for 2020 as compared to 2019. See "Results of Operations" in Part II, Item 7, Management's Discussion and Analysis of Financial Condition and Results of Operations in the Company's 2019 Annual Report on Form 10-K, filed with the SEC on February 27, 2020, for an analysis of the 2019 results as compared to 2018.

The following table sets forth our consolidated statements of operations data:

	Year ended December 31,							
.S. dollars in thousands, except share and per share data		2020	2019			2018		
Net revenues	\$	494,366	\$	351,318	\$	248,069		
Cost of revenues		106,501		88,606		80,048		
Gross profit		387,865		262,712		168,021		
Operating costs and expenses:								
Research, development and clinical trials		132,010		79,003		50,574		
Sales and marketing		118,017		96,675		77,663		
General and administrative		107,437		87,948		73,456		
Total operating costs and expenses		357,464		263,626		201,693		
Operating income (loss)		30,401		(914)		(33,672)		
Financial expenses (income), net		12,299		7,910		12,270		
Income (loss) before income tax		18,102		(8,824)		(45,942)		
Income tax		(1,706)		(1,594)		17,617		
Net income (loss)	\$	19,808	\$	(7,230)	\$	(63,559)		
Basic net income (loss) per ordinary share	\$	0.20	\$	(0.07)	\$	(0.69)		
Weighted average number of ordinary shares used in computing basic net income (loss) per share	1	00,930,866		97,237,549	_	91,828,043		
Diluted net income (loss) per ordinary share	\$	0.18	\$	(0.07)	\$	(0.69)		
Weighted average number of ordinary shares used in computing diluted net income (loss) per share	1	08,877,648		97,237,549		91,828,043		

The following table details the share-based compensation expense included in costs and expenses:

	Year ended December 31,							
U.S. dollars in thousands		2020		2019		2018		
Cost of revenues	\$	2,221	\$	2,231	\$	1,261		
Research, development and clinical trials		18,125		7,570		4,709		
Sales and marketing		17,672		11,897		7,393		
General and administrative		37,703		30,718		26,483		
Total share-based compensation expense	\$	75,721	\$	52,416	\$	39,846		

Key performance indicators

We believe certain commercial operating statistics are useful to investors in evaluating our commercial business as they help investors evaluate and compare the adoption of our Products from period to period. The number of active patients on therapy is our principal revenue driver. An "active patient" is a patient who is receiving treatment under a commercial prescription order as of the measurement date, including patients who may be on a temporary break from treatment and who plan to resume treatment in less than 60 days. Prescriptions are a leading indicator of demand. A "prescription received" is a commercial order for Optune or Optune Lua that is received from a physician certified to treat patients with our Products for a patient not previously on Optune or Optune Lua. Orders to renew or extend treatment are not included in this total.

The following table includes certain commercial operating statistics for and as of the end of the periods presented.

Operating statistics	2020	2019	2018
Active patients at period end			
United States	2,193	1,952	1,637
EMEA:			
Germany	562	493	439
Other EMEA	391	272	215
Japan	265	192	92
Total	3,411	2,909	2,383

	Year ended December 31,					
	2020	2019	2018			
Prescriptions received in period						
United States	3,871	3,833	3,741			
EMEA:						
Germany	910	872	858			
Other EMEA	467	360	299			
Japan	365	306	162			
Total	5,613	5,371	5,060			

In the U.S., there were 16 active MPM patients on therapy as of December 31, 2020 and 55 MPM prescriptions were received in the year ended December 31, 2020.

Year ended December 31, 2020 compared to year ended December 31, 2019

The following discussion provides an analysis of our results of operations and reasons for material changes therein for 2020 as compared to 2019. See "Results of Operations" in Part II, Item 7, Management's Discussion and Analysis of Financial Condition and Results of Operations in the Company's 2019 Annual Report on Form 10-K, filed with the SEC on February 27, 2019 (the "2019 Annual Report"), for analysis of the 2019 results as compared to 2018.

	 Year ended December 31,								
	 2020 2019		2019 Change		Change	% Change			
Net revenues	\$ 494,366	\$	351,318	\$	143,048	41 %			

Net revenues. Net revenues increased by \$143.0 million, or 41%, to \$494.4 million for the year ended December 31, 2020 from \$351.3 million for the year ended December 31, 2019. This was primarily due to an increase of 502 active patients in our active markets, representing 17% growth, and an increase in the net revenues per active patient per month. The increase in net revenues per active patient per month was primarily driven by improving reimbursement approval rates in the U.S.

For the year ended December 31, 2020, we recorded \$36 million in revenues from Medicare fee-for-service beneficiaries billed under the coverage policy compared to \$6 million for the year ended December 31, 2019. We have gained a good understanding of how to ensure timely processing of Medicare claims and have sufficient experience to recognize approximately two-thirds of the expected contribution from Medicare beneficiaries.

We also recognized approximately \$19 million in incremental net revenues in the second half of 2020 compared to the first half of 2020 resulting from the successful appeal of previously denied claims for Medicare fee-for-service beneficiaries billed prior to established coverage.

	 Year ended December 31,								
	 2020			Change		% Change			
Cost of revenues	\$ 106.501	\$	88.606	\$	17.895	20 %			

Cost of revenues. Our cost of revenues increased by \$17.9 million, or 20%, to \$106.5 million for the year ended December 31, 2020 from \$88.6 million for the year ended December 31, 2019. The increase in cost of revenues was primarily due to the cost of shipping arrays to a higher volume of commercial patients. Excluding sales to Zai, cost of revenues per active patient per month decreased 3% to \$2,602 for the year ended December 31, 2020 from \$2,694 for the year ended December 31, 2019 due to on-going efficiency initiatives and scale.

Cost of revenues per active patient is calculated by dividing the cost of revenues for the year less product sales to Zai for the year by the average of the active patients at the end of the each quarter in the current year and the end of the year active patients from the prior year. This annual figure is then divided by twelve to estimate the monthly cost of revenues per active patient. Sales to Zai are deducted because they are made at cost and in anticipation of future royalties from Zai, and Zai patient counts are not included in our active patient population. Product sales to Zai totaled \$6.3 million for the year ended December 31, 2020 compared to \$2.0 million for the year ended December 31, 2019.

Gross margin was 78% for the year ended December 31, 2020 and 75% for the year ended December 31, 2019. Gross margin continues to benefit from ongoing efficiency initiatives and increasing scale. Gross margin is also improved with revenue resulting from the successful appeal of previously denied claims for Medicare fee-for-service beneficiaries and tempered by product sales to Zai.

	 Year ended December 31,						
	2020 2019		2019	Change		% Change	
Operating expenses:							
Research, development and clinical trials	\$ 132,010	\$	79,003	\$	53,007	67 %	
Sales and marketing	118,017		96,675		21,342	22 %	
General and administrative	107,437		87,948		19,489	22 %	
Total operating expenses	\$ 357,464	\$	263,626	\$	93,838	36 %	

Research, development and clinical trials expenses. Research, development and clinical trials expenses increased by \$53.0 million, or 67%, to \$132.0 million for the year ended December 31, 2020 from \$79.0 million for the year ended December 31, 2019. The change is primarily due to increased investments in clinical trials and clinical administration personnel to advance and broaden our clinical development programs, preclinical and basic research to better understand the optimal use of TTFields, product development intended to optimize the delivery of TTFields therapy, and expanded medical affairs efforts to educate the clinical community.

We expect growth in our research and development investments to continue into 2021 as we work to advance our pipeline programs and increase acceptance of Tumor Treating Fields across the global oncology community. We balance our investments in research and development with our organizational capacity to effectively execute our strategic initiatives.

Sales and marketing expenses. Sales and marketing expenses increased by \$21.3 million, or 22%, to \$118.0 million for the year ended December 31, 2020 from \$96.7 million for the year ended December 31, 2019. The change was primarily due to an increase in personnel and professional services costs to support our growing commercial business and reimbursement efforts and an increase in marketing expenses related to the launch of Optune Lua for MPM.

General and administrative expenses. General and administrative expenses increased by \$19.5 million, or 22%, to \$107.4 million for the year ended December 31, 2020 from \$87.9 million for the year ended December 31, 2019. The change was primarily due to an increase in personnel costs, insurance premiums and professional services.

	Year ended December 31,						
		2020 2019		Change		% Change	
Financial expenses (income), net	\$	12,299	\$	7,910	\$	4,389	55 %

Financial expenses, net. Financial expenses, net increased by \$4.4 million, or 55%, to \$12.3 million for the year ended December 31, 2020 from \$7.9 million for the year ended December 31, 2019. The change was primarily due to a prepayment premium related to the 2018 Credit Facility, amortization costs related to the issuance of our

convertible notes and expenses related to the senior secured revolving credit facility. See Note 10 to the Consolidated Financial Statements.

	 Year ended December 31,						
	 2020	2019	Change	% Change			
Income tax	\$ (1,706)	\$ (1,594)	\$ (112)	7 %			

Income taxes. Income tax benefits increased by \$0.1 million, or 7%, resulting in a tax benefit of \$1.7 million for the year ended December 31, 2020 compared to a \$1.6 million for the year ended December 31, 2019. The change was primarily a result of the impact of the U.S. CARES Act partially offset by business growth.

Non-GAAP financial measures

We also measure our performance based upon a non-U.S. GAAP measurement of earnings before interest, taxes, depreciation, amortization and shared-based compensation ("Adjusted EBITDA"). We believe Adjusted EBITDA is useful to investors in evaluating our operating performance because it helps investors evaluate and compare the results of our operations from period to period by removing the impact of earnings attributable to our capital structure, tax rate and material non-cash items, specifically share-based compensation.

We calculate Adjusted EBITDA as operating income before financial expenses and income taxes, net of depreciation, amortization and share-based compensation. The following table reconciles net loss (which is the most directly comparable U.S. GAAP operating performance measure) to Adjusted EBITDA.

	Year ended December 31,					
		2020		2019		2018
Net income (loss)	\$	19,808	\$	(7,230)	\$	(63,559)
Add: Income tax		(1,706)		(1,594)		17,617
Add: Financial expenses (income), net		12,299		7,910		12,270
Add: Depreciation and amortization		9,150		8,460		9,006
EBITDA	\$	39,551	\$	7,546	\$	(24,666)
Add: Share-based compensation		75,721		52,416		39,846
Adjusted EBITDA	\$	115,272	\$	59,962	\$	15,180

Adjusted EBITDA increased by \$55.3 million, or 92%, to \$115.3 million for the year ended December 31, 2020 from \$60.0 million for the year ended December 31, 2019. This improvement in fundamental financial performance was driven by net revenue growth coupled with an ongoing commitment to disciplined management of expenses.

Liquidity and capital resources

We have incurred significant losses and cumulative negative cash flows from operations since our founding in 2000. As of December 31, 2020, we had an accumulated deficit of \$631.1 million. To date, we have primarily financed our operations through the issuance and sale of equity and the proceeds from long-term loans.

At December 31, 2020, we had \$234.7 million in cash and cash equivalents and \$607.9 million in short-term investments. At December 31, 2020, our cash, cash equivalents and short-term investments totaled \$842.6 million, an increase of \$516.5 million compared to \$326.1 million at December 31, 2019. The increase in our cash, cash equivalents and short-term investments was primarily due to convertible notes issued, net cash provided by operating activities and the exercise of options.

We believe our cash, cash equivalents and short-term investments as of December 31, 2020 are sufficient for our operations for at least the next 12 months based on our existing business plan and our ability to control the timing of significant expense commitments. We expect that our research, development and clinical trials expenses, sales and marketing expenses and general and administrative expenses will continue to increase over the next several years and may outpace our gross profit. As a result, we may need to raise additional capital to fund our operations.

The following summary of our cash flows for the periods indicated has been derived from our consolidated financial statements, which are included elsewhere in this Annual Report:

	Year ended December 31,					
U.S. dollars in thousands	2020 20		2019	2019		
Net cash provided by (used in) operating activities	\$	99,148	\$	26,620	\$	(1,865)
Net cash provided by (used in) investing activities		(472,847)		(51,667)		(5,493)
Net cash provided by (used in) financing activities		440,209		61,681		69,369
Effect of exchange rate changes on cash and cash equivalents		247		26		27
Net increase (decrease) in cash, cash equivalents and restricted cash	\$	66,757	\$	36,660	\$	62,038

Operating activities

Net cash provided by operating activities primarily represents our net income for the periods presented. Adjustments to net income for non-cash items include share-based compensation, depreciation, amortization and asset write-downs. Operating cash flows are also impacted by changes in operating assets and liabilities, principally trade payables, deferred revenues, other payables, prepaid expenses, inventory and trade receivables.

Net cash provided by operating activities was \$99.1 million for the year ended December 31, 2020 compared to \$26.6 million for the year ended December 31, 2019. Gross profit increased by \$125.2 million in 2020 versus 2019, fully funding incremental investments of \$53.0 million in research and development and \$40.8 million in sales, marketing, general and administrative expenses. The year over year increase in cash provided by operating activities was driven primarily by higher cash earnings, lower interest payments, the receipt of income tax refunds and Zai Lab milestone payments, as well as the timing of receipts and payments in the ordinary course of business.

Upcoming uses of cash in operations will include payments in the normal course of business of \$37.5 million in purchase obligations with certain of our suppliers, primarily for the purchase of Product components along with other commitments to purchase goods or services. These amounts include approximately \$29.6 million of commitments with three major suppliers. We make such commitments through a combination of purchase orders, supplier contracts, and open orders based on projected demand information. We also have employment agreements with certain employees that require the funding of a specific level of payments if certain events, such as a change in control or termination without cause, occur. In the course of normal business operations, we also have agreements with contract service providers to assist in the performance of our research and development (including clinical trials) and manufacturing activities. We could also enter into additional collaborative research, contract research, manufacturing and supplier agreements in the future, which may require up-front payments and even long-term commitments of cash.

Investing activities

Our investing activities consist primarily of capital expenditures to purchase property and equipment and field equipment, as well as investments in and redemptions of our short-term investments.

Net cash used in investing activities was \$472.8 million for the year ended December 31, 2020 compared to net cash used in investing activities of \$51.7 million for the year ended December 31, 2019. The net cash used in investing activities for 2020 was primarily attributable to \$15.0 million in property and equipment and the purchase of \$607.9 million in short-term investments, mostly upon receipt of proceeds from the convertible note issuance, partially offset by \$150.0 million in proceeds of short term investments to repay the 2018 Credit Facility. The net cash used in investing activities for 2019 was primarily attributable to \$10.5 million in property and equipment and the net purchase of \$41.2 million in short-term investments.

Financing activities

To date, our primary financing activities have been the sale of equity and the proceeds from long-term loans.

Net cash provided by financing activities was \$440.2 million for the year ended December 31, 2020 compared to \$61.7 million for the year ended December 31, 2019. The net cash provided by financing activities for 2020 was primarily attributable to \$558.4 million in proceeds from the convertible note issuance and \$31.8 million in proceeds from exercise of options and shares related to the ESPP partially offset by \$150.0 million in repayment of the 2018 Credit Facility (see below). The net cash provided by financing activities for 2019 was primarily attributable to \$61.7 million in proceeds from exercise of options and shares related to the ESPP.

Convertible Notes

On November 5, 2020, we issued \$575.0 million aggregate principal amount of 0% Convertible Senior Notes due 2025 (the "Notes"). The net proceeds from the offering were approximately \$558.4 million. We intend to use the net proceeds to further advance our clinical and product development programs and to invest in associated precommercial and commercial activities, as well as for general corporate purposes.

The Notes are senior unsecured obligations. The Notes do not bear regular interest, and the principal amount of the Notes will not accrete. Special interest, if any, payable in accordance with the terms of the Notes will be payable in cash semi-annually in arrears on May 1 and November 1 of each year, beginning on May 1, 2021. The Notes mature on November 1, 2025, unless earlier repurchased, redeemed or converted.

The Notes are convertible at an initial conversion rate of 5.9439 ordinary shares per \$1,000 principal amount of the Notes, which is equivalent to an initial conversion price of approximately \$168.24 per ordinary share. In January 2021, we irrevocably elected to settle all conversions of Notes by a combination of cash and our ordinary shares and that the cash portion per \$1,000 principal amount of Notes for all conversion settlements shall be \$1,000, Accordingly, from and after the date of the election, upon conversion of any Notes, holders of Notes will receive, with respect to each \$1,000 principal amount of Notes converted, cash in an amount up to \$1,000 and the balance of the conversion value, if any, in our ordinary shares

The Notes are not redeemable prior to November 6, 2023, except in the event of certain tax law changes. We may redeem for cash all or any portion of the Notes, at our option, on or after November 6, 2023 if the last reported sale price of our ordinary shares has been at least 130% of the conversion price then in effect for at least 20 trading days (whether or not consecutive) during any 30 consecutive trading day period (including the last trading day of such period) ending on, and including, the trading day immediately preceding the date on which we provide notice of redemption at a redemption price equal to 100% of the principal amount of the Notes to be redeemed, plus accrued and unpaid special interest, if any, to, but excluding, the redemption date. No sinking fund is provided for the Notes.

Prior to the close of business on the business day immediately preceding August 1, 2025, the Notes are convertible at the option of the holders only upon the satisfaction of certain conditions and during certain periods and if we exercise our right to redeem the Notes as permitted or required by the indenture. On or after August 1, 2025 until the close of the business on the business day immediately preceding the maturity date, holders may convert all or any portion of their Notes at the conversion rate at any time irrespective of the foregoing conditions.

Term loan credit facility

On November 6, 2020, we entered into a new three-year \$150.0 million senior secured revolving credit facility with a syndicate of relationship banks (the "2020 Credit Facility"). We may, subject to certain conditions and limitations, increase the revolving credit commitments outstanding under the 2020 Credit Facility or incur new incremental term loans in an aggregate principal amount not to exceed an additional \$100 million.

The commitments under the 2020 Credit Facility are guaranteed by certain of our subsidiaries and secured by a first lien on our and certain of our subsidiaries' assets. Outstanding loans will bear interest at a sliding scale based on the our secured leverage ratio from LIBOR plus 2.75% to LIBOR plus 3.25% per annum. Additionally, the 2020 Credit Facility contains a fee for the unused revolving credit commitments at a sliding scale based on our secured leverage ratio from 0.35% to 0.45%. The 2020 Credit Facility contains financial covenants requiring maintenance of a minimum fixed charge coverage ratio and specifying a maximum senior secured net leverage ratio, as well as customary events of default which include a change of control. As of December 31, 2020, we were in compliance with such covenants.

As of December 31, 2020, we had no outstanding balance borrowed under the 2020 Credit Facility.

For additional information, see Note 12(c) to the Consolidated Financial Statements.

Prepayment of 2018 term loan

In 2018, we entered into a Loan and Security Agreement ("2018 Loan Agreement") pursuant to which we borrowed a term loan in the aggregate principal amount of \$150.0 million (the "2018 Credit Facility"). The term loan, which was drawn in full upon execution of the 2018 Loan Agreement, bore interest at 9.0% per annum, payable quarterly in arrears. In 2020, we terminated the 2018 Credit Facility and prepaid the principal amount in full. The prepayment included \$150.0 million in principal repayment and \$3.0 million in prepayment premium, plus accrued and unpaid interest and expenses payable through the payoff date.

ITEM 7A. QUANTITATIVE AND QUALITATIVE DISCLOSURES ABOUT MARKET RISK

We are exposed to market risks in the ordinary course of our business. Market risk represents the risk of loss that may impact our financial position due to adverse changes in financial market prices and rates. Our market risk exposure is primarily a result of fluctuations in interest rates and foreign currency exchange rates. We do not hold or issue financial instruments for trading purposes. There were no material quantitative changes in our market risk exposures between the year ended December 31, 2020 and the year ended December 31, 2019.

Interest rate sensitivity

Our exposure to market risk for changes in interest rates relates primarily to our investment portfolio. Our cash, cash equivalents and short-term investment accounts as of December 31, 2020 totaled \$842.6 million and consist of cash, cash equivalents and short-term investments with maturities of less than one year from the date of purchase. Our primary exposure to market risk is interest income sensitivity, which is affected by changes in the general level of the interest rates in the United States. However, because of the short-term nature of the instruments in our portfolio and our intent to hold instruments to maturity, a 10% change in market interest rates would not be expected to have a material impact on our financial condition or our results of operations.

Foreign currency exchange risk

Our consolidated results of operations and cash flow are subject to fluctuations due to changes in foreign currency exchange rates. All of our revenues are generated in the local currency for commercial markets. Our expenses are generally denominated in the currencies in which our operations are located, which is primarily in the United States, Switzerland, Germany, Israel and Japan. Our consolidated results of operations and cash flows are, therefore, subject to fluctuations due to changes in foreign currency exchange rates and may be adversely affected in the future due to changes in foreign exchange rates. The effect of a hypothetical 10% change in foreign currency exchange rates applicable to our business would not have a material impact on our historical consolidated financial statements. We do not hedge our foreign currency exchange risk.

ITEM 8. FINANCIAL STATEMENTS

NovoCure Limited

Index to consolidated financial statements

	Page
Report of Independent Registered Public Accounting Firm	64
Consolidated Balance Sheets as of December 31, 2020 and 2019	69
Consolidated Statements of Operations for the years ended December 31, 2020, 2019 and 2018	71
Consolidated Statements of Comprehensive Income (Loss) for the years ended December 31, 2020, 2019 and 2018	72
Statements of Changes in Shareholders' Equity for the years ended December 31, 2020, 2019 and 2018	73
Consolidated Statements of Cash Flows for the years ended December 31, 2020, 2019 and 2018	74
Notes to Consolidated Financial Statements	76

Report of Independent Registered Public Accounting Firm

To the Shareholders and the Board of Directors of NovoCure Limited

Opinion on the Financial Statements

We have audited the accompanying consolidated balance sheets of NovoCure Limited and subsidiaries (the Company) as of December 31, 2020 and 2019, the related consolidated statements of operations, comprehensive income (loss), changes in shareholders' equity and cash flows for each of the three years in the period ended December 31, 2020 and the related notes (collectively referred to as the "consolidated financial statements"). In our opinion, the consolidated financial statements present fairly, in all material respects, the financial position of the Company at December 31, 2020 and 2019, and the results of its operations and its cash flows for each of the three years in the period ended December 31, 2020, in conformity with U.S. generally accepted accounting principles.

We also have audited, in accordance with the standards of the Public Company Accounting Oversight Board (United States) ("PCAOB"), the Company's internal control over financial reporting as of December 31, 2020, based on criteria established in Internal Control-Integrated Framework issued by the Committee of Sponsoring Organizations of the Treadway Commission (2013 framework) and our report dated February 25, 2021 expressed an unqualified opinion thereon.

Basis for Opinion

These financial statements are the responsibility of the Company's management. Our responsibility is to express an opinion on the Company's financial statements based on our audits. We are a public accounting firm registered with the PCAOB and are required to be independent with respect to the Company in accordance with the U.S. federal securities laws and the applicable rules and regulations of the Securities and Exchange Commission and the PCAOB.

We conducted our audits in accordance with the standards of the PCAOB. Those standards require that we plan and perform the audit to obtain reasonable assurance about whether the financial statements are free of material misstatement, whether due to error or fraud. Our audits included performing procedures to assess the risks of material misstatement of the financial statements, whether due to error or fraud, and performing procedures that respond to those risks. Such procedures included examining, on a test basis, evidence regarding the amounts and disclosures in the financial statements. Our audits also included evaluating the accounting principles used and significant estimates made by management, as well as evaluating the overall presentation of the financial statements. We believe that our audits provide a reasonable basis for our opinion.

Critical Audit Matter

The critical audit matters communicated below are matters arising from the current period audit of the financial statements that were communicated or required to be communicated to the audit committee and that: (1) relate to accounts or disclosures that are material to the consolidated financial statements and (2) involved our especially challenging, subjective, or complex judgments. The communication of critical audit matters does not alter in any way our opinion on the financial statements, taken as a whole, and we are not, by communicating the critical audit matters below, providing separate opinions on the critical audit matters or on the accounts or disclosures to which they relate.

Revenue recognition - Measuring variable consideration

Description of the Matter

As per the Company's consolidated statements of operations, the net revenues recognized during the fiscal year of 2020 amounted to a sum of \$494.4 million, which included variable consideration estimates. As described in Note 2 to the consolidated financial statements, the transaction price is determined based on the consideration to which the Company will be entitled in exchange for providing Optune solution. The company provides certain patients with implicit price concessions, which results in variable consideration. According to historical records, the Company expects to receive, in aggregate for a given portfolio, less than the gross revenue net of explicit discounts.

Auditing the Company's measurement of variable consideration involved challenging judgment because the calculation involves uncertainty and subjective management assumptions about estimates of expected price concessions. The implicit discount includes both an estimate of claims that will pay at an amount less than billed and an estimate of claims that will not pay within a given time horizon. The implicit discount adjustments to the transaction price are due to concessions, not collectability concerns driven by payer credit risk.

How We Addressed the Matter in Our Audit

We obtained an understanding, evaluated the design and tested the operating effectiveness of internal controls over the Company's process to calculate variable consideration, including the underlying assumptions about estimates of expected price concessions.

Our audit procedures included, among others, evaluating the methodology used, analyzing the significant assumptions discussed above, and testing the accuracy and completeness of the underlying data used in management's calculation. This included testing inputs of the calculation by reconciliation of the data between the various information systems performing independent recalculation of the Company's estimate and evaluating the historical accuracy of management's estimates by comparing such estimates to subsequent actual results.

Accounting for the Issuance of Convertible Senior Notes

Description of the Matter As explained in Note 10 to the consolidated financial statements, in November 2020, the Company issued \$575 million of 0% coupon rate convertible senior notes due November 2025 (the "Notes"). In accounting for the issuance of the Notes, management allocated the total proceeds into liability and equity components. The carrying amount of the liability component was calculated by estimating the fair value of the Notes if there were no associated convertible features. The carrying amount of the equity component, representing the conversion option was determined by deducting the fair value of the liability component from the principal amount of the Notes. The valuation model used in determining the fair value of the liability component for the Notes includes assumptions subject to management's judgement, including the synthetic credit rating.

Auditing management's evaluation of the transaction was complex and required a high degree of auditor judgement and audit effort due to the inherent complexity in assessing the accounting for the Notes. This required an assessment of the valuation of the fair value of the liability component of the Notes, which included evaluation of assumptions subject to management's judgement in determining the borrowing rate.

How We Addressed the Matter in Our Audit We obtained an understanding, evaluated the design and tested the operating effectiveness of internal controls in respect of the Company's Notes transaction, including controls over the initial recognition and measurement of the Notes and recording of the associated liability and equity components. To test the initial accounting for the Notes transaction, our procedures included, among others, inspection of the underlying agreements and testing management's evaluation and application of the relevant accounting guidance. We also involved our valuation specialists to evaluate the Company's determination of the fair value of the liability component of the Notes. We tested the appropriateness of the methodology, evaluated the reasonableness of the underlying assumptions used to determine the borrowing rate, such as the Company's synthetic credit rating, and performed an independent calculation of the carrying amounts attributable to the liability and equity components. Additionally, we tested the source information underlying the valuation assumptions and inputs used to determine the fair value and the mathematical accuracy of the calculation. We also evaluated the Company's disclosures regarding the issuance of the Notes transaction included in Note 10.

KOST FORER GABBAY & KASIERER A Member of Ernst & Young Global

We have served as the Company's auditor since 2003. Tel-Aviv, Israel February 25, 2021

Report of Independent Registered Public Accounting Firm

To the board of directors and shareholders of NovoCure Limited

Opinion on Internal Control over Financial Reporting

We have audited NovoCure Limited and subsidiaries internal control over financial reporting as of December 31, 2020, based on criteria established in Internal Control—Integrated Framework issued by the Committee of Sponsoring Organizations of the Treadway Commission (2013 framework) (the COSO Criteria). In our opinion, NovoCure Limited and subsidiaries (the Company) maintained, in all material respects, effective internal control over financial reporting as of December 31, 2020, based on the COSO criteria.

We also have audited, in accordance with the standards of the Public Company Accounting Oversight Board (United States) (PCAOB), the consolidated balance sheets of the Company as of December 31, 2020 and 2019, the related consolidated statements of operations, comprehensive income (loss) changes in shareholders' equity and cash flows for each of the three years in the period ended December 31, 2020 and the related notes, and our report dated February 25, 2021 expressed an unqualified opinion thereon.

Basis for Opinion

The Company's management is responsible for maintaining effective internal control over financial reporting and for its assessment of the effectiveness of internal control over financial reporting included in the accompanying Management's Annual Report on Internal Control over Financial Reporting. Our responsibility is to express an opinion on the Company's internal control over financial reporting based on our audit. We are a public accounting firm registered with the PCAOB and are required to be independent with respect to the Company in accordance with the U.S. federal securities laws and the applicable rules and regulations of the Securities and Exchange Commission and the PCAOB.

We conducted our audit in accordance with the standards of the PCAOB. Those standards require that we plan and perform the audit to obtain reasonable assurance about whether effective internal control over financial reporting was maintained in all material respects.

Our audit included obtaining an understanding of internal control over financial reporting, assessing the risk that a material weakness exists, testing and evaluating the design and operating effectiveness of internal control based on the assessed risk, and performing such other procedures as we considered necessary in the circumstances. We believe that our audit provides a reasonable basis for our opinion.

Definition and Limitations of Internal Control Over Financial Reporting

A company's internal control over financial reporting is a process designed to provide reasonable assurance regarding the reliability of financial reporting and the preparation of financial statements for external purposes in accordance with generally accepted accounting principles. A company's internal control over financial reporting includes those policies and procedures that (1) pertain to the maintenance of records that, in reasonable detail, accurately and fairly reflect the transactions and dispositions of the assets of the company; (2) provide reasonable assurance that transactions are recorded as necessary to permit preparation of financial statements in accordance with generally accepted accounting principles, and that receipts and expenditures of the company are being made only in accordance with authorizations of management and directors of the company; and (3) provide reasonable assurance regarding prevention or timely detection of unauthorized acquisition, use, or disposition of the company's assets that could have a material effect on the financial statements.

Because of its inherent limitations, internal control over financial reporting may not prevent or detect misstatements. Also, projections of any evaluation of effectiveness to future periods are subject to the risk that controls may

become inadequate because of changes in conditions, or that the degree of compliance with the policies or procedures may deteriorate.

KOST FORER GABBAY & KASIERER A Member of Ernst & Young Global

Tel-Aviv, Israel February 25, 2021

Consolidated balance sheets

	Decen	nber 31,
U.S. dollars in thousands	2020	2019
Assets		
Current assets:		
Cash and cash equivalents	\$ 234,674	\$ 177,321
Short-term investments	607,902	148,769
Restricted cash	11,499	2,095
Trade receivables, net	96,699	58,859
Receivables and prepaid expenses	21,245	29,202
Inventories	27,422	23,701
Total current assets	999,441	439,947
Long-term assets:		
Property and equipment, net	11,395	9,342
Field equipment, net	11,230	7,684
Right-of-use assets	19,009	17,571
Other long-term assets	10,908	4,904
Total long-term assets	52,542	39,501
Total assets	\$ 1,051,983	\$ 479,448

Consolidated balance sheets

	December 31,			31,
U.S. dollars in thousands, except share and per share data		2020		2019
Liabilities and shareholders' equity				
Current liabilities:				
Trade payables	\$	53,647	\$	36,925
Other payables and accrued expenses		59,965		49,386
Total current liabilities		113,612		86,311
Long-term liabilities:				
Long-term debt, net		429,905		149,424
Deferred revenues		12,139		7,807
Long term leases		14,293		14,140
Employee benefit liabilities		5,171		3,754
Other long-term liabilities		337		222
Total long-term liabilities		461,845		175,347
Total liabilities		575,457		261,658
Commitments and contingencies				
Shareholders' equity:				
Share capital -				
Ordinary shares - No par value, Unlimited shares authorized; Issued and outstanding: 102,334,276 shares and 99,528,435 shares at December 31, 2020 and December 31, 2019 respectively;		_		_
Additional paid-in capital		1,111,435		871,442
Accumulated other comprehensive loss		(3,832)		(2,767)
Accumulated deficit		(631,077)		(650,885)
Total shareholders' equity		476,526		217,790
Total liabilities and shareholders' equity	\$	1,051,983	\$	479,448

Consolidated statements of operations

	\$ 4	2020 494,366	Φ.	2019		2018
	•	494,366	Φ			
			\$	351,318	\$	248,069
Cost of revenues		106,501		88,606		80,048
Gross profit	;	387,865		262,712		168,021
Operating costs and expenses:						
Research, development and clinical trials		132,010		79,003		50,574
Sales and marketing		118,017		96,675		77,663
General and administrative		107,437		87,948		73,456
Total operating costs and expenses	,	357,464		263,626		201,693
Operating income (loss)		30,401		(914)		(33,672)
Financial expenses (income), net		12,299		7,910		12,270
Income (loss) before income taxes		18,102		(8,824)		(45,942)
Income tax		(1,706)		(1,594)		17,617
Net income (loss)	\$	19,808	\$	(7,230)	\$	(63,559)
Basic net income (loss) per ordinary share	\$	0.20	\$	(0.07)	\$	(0.69)
Weighted average number of ordinary shares used in computing basic net income (loss) per share	100,	930,866	97	,237,549	91	,828,043
Diluted net income (loss) per ordinary share	\$	0.18	\$	(0.07)	\$	(0.69)
Weighted average number of ordinary shares used in computing diluted net income (loss) per share	108	877,648	97	,237,549	91	,828,043

Consolidated statements of comprehensive income (loss)

	Year ended December 31,					
U.S. dollars in thousands	2020			2019		2018
Net income (loss)	\$	19,808	\$	(7,230)	\$	(63,559)
Other comprehensive income (loss), net of tax :						
Change in foreign currency translation adjustments		(85)		(304)		27
Pension benefit plan		(980)		(1,063)		(84)
Total comprehensive income (loss)	\$	18,743	\$	(8,597)	\$	(63,616)

NovoCure Limited and subsidiaries Statements of changes in shareholders' equity

	Ordinary shares				
U.S. dollars in thousands, except share data	(Shares)	Additional paid-in capital	Accumulated other comprehensive income (loss)	Retained earnings (accumulated deficit)	Total shareholders' equity
Balance as of December 31, 2017	89,478,032	\$ 697,165	\$ (1,343)	\$ (582,258)	\$ 113,564
Share-based compensation to employees	_	39,846	_	_	39,846
Exercise of options and warrants	3,688,781	18,468	_	_	18,468
Issuance of shares in connection with employee stock purchase plan	87,372	1,835	_	_	1,835
Cumulative effect adjustment resulting from ASU 2016-09 adoption	_	_	_	2,162	2,162
Other comprehensive income (loss) net of tax benefit of \$10	_	_	(57)	_	(57)
Net income (loss)				(63,559)	(63,559)
Balance as of December 31, 2018	93,254,185	757,314	(1,400)	(643,655)	112,259
Share-based compensation to employees	_	52,416	_	_	52,416
Exercise of options	6,206,884	59,245	_	_	59,245
Issuance of shares in connection with employee stock purchase plan	67,366	2,467	_	_	2,467
Other comprehensive income (loss) net of tax expense of \$145	_	_	(1,367)	_	(1,367)
Net income (loss)				(7,230)	(7,230)
Balance as of December 31, 2019	99,528,435	871,442	(2,767)	(650,885)	217,790
Share-based compensation to employees	_	75,721	_	_	75,721
Exercise of options	2,739,150	28,428	_	_	28,428
Issuance of shares in connection with employee stock purchase plan	66,691	3,370	_	_	3,370
Conversion feature of convertible note, net	_	132,474	_	_	132,474
Other comprehensive loss, net of tax expense of \$0		_	(1,065)	_	(1,065)
Net income (loss)				19,808	19,808
Balance as of December 31, 2020	102,334,276	\$ 1,111,435	\$ (3,832)	\$ (631,077)	\$ 476,526

Consolidated statements of cash flows

	Year ended December 31,					
U.S. dollars in thousands		2020	2019		2019	
Cash flows from operating activities:						
Net income (loss)	\$	19,808	\$	(7,230)	\$	(63,559)
Adjustments to reconcile net income (loss) to net cash provided by (used in) operating activities:						
Depreciation and amortization		9,150		8,460		9,006
Asset write-downs and impairment of field equipment		429		398		407
Share-based compensation		75,721		52,416		39,846
Foreign currency remeasurement loss (gain)		(699)		(917)		_
Decrease (increase) in accounts receivables		(30,354)		(36,496)		(10,325)
Amortization of discount (premium)		3,260		(2,176)		1,022
Decrease (increase) in inventories		(2,935)		(1,159)		(529)
Decrease (increase) in other long-term assets		(1,366)		3,446		(949)
Increase (decrease) in accounts payables and accrued expenses		25,470		16,883		13,713
Increase (decrease) in other long-term liabilities		664		(7,006)		9,503
Net cash provided by (used in) operating activities	\$	99,148	\$	26,620	\$	(1,865)
Cash flows from investing activities:						
Purchase of property, equipment and field equipment		(14,968)		(10,485)		(6,711)
Proceeds from maturity of short-term investments		150,000		420,661		255,000
Purchase of short-term investments		(607,879)		(461,843)		(253,782)
Net cash provided by (used in) investing activities	\$	(472,847)	\$	(51,667)	\$	(5,493)

Consolidated statements of cash flows

	Year ended December 31,				,	
U.S. dollars in thousands		2020	2019			2018
Cash flows from financing activities:						
Proceeds from issuance of shares, net	\$	3,370	\$	2,467	\$	1,835
Proceeds from long-term debt, net		558,439		_		149,150
Repayment of long-term debt		(150,028)		(31)		(100,084)
Exercise of options and warrants		28,428		59,245		18,468
Net cash provided by (used in) financing activities	\$	440,209	\$	61,681	\$	69,369
Effect of exchange rate changes on cash, cash equivalents and restricted cash	\$	247	\$	26	\$	27
		00 ===		00.000		00.000
Increase (decrease) in cash, cash equivalents and restricted cash		66,757		36,660		62,038
Cash, cash equivalents and restricted cash at the beginning of the year		179,416		142,756		80,718
Cash, cash equivalents and restricted cash at the end of the year	\$	246,173	\$	179,416	\$	142,756
Supplemental cash flow activities:						
Cash paid during the year for:						
Income taxes paid (refunded), net	\$	(3,261)	\$	11,241	\$	20,350
Interest	\$	8,686	\$	13,699	\$	13,334
Non-cash activities:						
Right-of-use assets obtained in exchange for lease liabilities	\$	5,617	\$	22,943	\$	

Note 1: Organization

NovoCure Limited (including its consolidated subsidiaries, the "Company") was incorporated in the Bailiwick of Jersey and is principally engaged in the development, manufacture and commercialization of Tumor Treating Fields ("TTFields") delivery systems, including Optune and Optune Lua (our "Products"), for the treatment of solid tumor cancers. The Company currently markets Optune in the U.S., Austria, Germany, Israel, Japan, Sweden and Switzerland. The Company currently markets Optune Lua in the U.S. The Company also has a License and Collaboration Agreement (the "Zai Agreement") with Zai Lab (Shanghai) Co., Ltd. ("Zai") to market Optune in Greater China. See Note 12.

During the year ended December 31, 2019, the Company implemented changes to its corporate entity operating structure, including transferring certain intellectual property to its Swiss subsidiary, primarily to align corporate entities with the Company's evolving operations and business model.

Note 2: Basis of presentation and significant accounting policies

The consolidated financial statements are prepared in accordance with accounting principles generally accepted in the United States ("U.S. GAAP").

a. Use of estimates:

The preparation of financial statements in conformity with U.S. GAAP requires management to make estimates and assumptions that affect the amounts reported in the consolidated financial statements and accompanying notes. The Company evaluates on an ongoing basis its assumptions, including those related to contingencies, deferred taxes, tax liabilities, useful-life of field equipment, right-of-use assets and lease liabilities, convertible notes, pension liabilities, revenue recognition, and share-based compensation costs. The Company's management believes that the estimates, judgment and assumptions used are reasonable based upon information available at the time they are made. These estimates, judgments and assumptions can affect the reported amounts of assets and liabilities at the dates of the consolidated financial statements, and the reported amounts of net revenue and expenses during the reporting period. Actual results could differ from those estimates.

b. Financial statements in U.S. dollars:

The accompanying financial statements have been prepared in U.S. dollars in thousands, except for share and pershare data.

The Company finances its operations in U.S. dollars and a substantial portion of its costs and revenues from its primary markets is incurred in U.S. dollars. As such, the Company's management believes that the U.S. dollar is the currency of the primary economic environment in which NovoCure Limited and certain subsidiaries operate. The Company's reporting currency is U.S. dollars.

Transactions and balances denominated in U.S. dollars are presented at their original amounts. Monetary accounts maintained in currencies other than the U.S. dollar are re-measured into dollars in accordance with Accounting Standards Codification (ASC) No. 830-10, "Foreign Currency Matters." All transaction gains and losses of the remeasurement of monetary balance sheet items are reflected in the consolidated statements of operations as financial income or expenses, as applicable.

For a subsidiary whose functional currency has been determined to be its local currency, assets and liabilities are translated at year-end exchange rates and statement of operations items are translated at average exchange rates prevailing during the year. Such translation adjustments are recorded as a separate component of accumulated other comprehensive income (loss) in shareholders' equity.

c. Principles of consolidation:

The consolidated financial statements include the accounts of the Company and its wholly owned subsidiaries. Intercompany transactions and balances, including unrealized profits from intercompany sales, have been eliminated upon consolidation.

d. Cash equivalents:

Cash equivalents are short-term, highly liquid investments that are readily convertible into cash with a maturity of three months or less at the date acquired.

e. Short-term investments:

The Company accounts for investments in debt securities in accordance with ASC 320. "Investments—Debt and Equity Securities." Management determines the appropriate classification of its investments in marketable debt securities at the time of purchase and reevaluates such determinations at each balance sheet date. For the years ended December 31, 2020 and 2019, all securities are classified as held-to-maturity since the Company has the intent and ability to hold the securities to maturity and, accordingly, debt securities are stated at amortized cost.

The amortized cost of held-to-maturity securities is adjusted for amortization of premiums and accretion of discounts to maturity and any other than temporary impairment losses. Such amortization and interest are included in the consolidated statement of operations as financial income or expenses, as appropriate.

For the three years ended December 31, 2020, no impairment losses have been identified.

f. Restricted cash

The Company has restricted cash used as security for the use of Company credit cards and cash management, presented in short-term assets. Additionally, the Company has pledged bank deposits to cover bank guarantees related to facility rental agreements, fleet lease agreements and customs payments presented in other long-term assets (see Note 12).

g. Trade receivables:

The Company's trade receivables balance contains billed and unbilled commercial activities. As needed, the Company records an allowance for doubtful accounts by reserving for specifically identified doubtful accounts. The Company periodically reviews its customers' credit risk and payment history. To date, the Company has not experienced any material credit losses related to counter-party risk.

h. Inventories:

Inventories are stated at the lower of cost or net realizable value. Cost is determined using the weighted average method. The Company regularly evaluates its ability to realize the value of inventory. If the inventories are deemed damaged, if actual demand for the Company's delivery systems deteriorates, or if market conditions are less favorable than those projected, inventory write-offs may be required.

Inventory write-offs of \$616, \$310 and \$684, respectively, were recorded for the years ended December 31, 2020, 2019 and 2018.

i. Property and equipment:

Property and equipment are stated at cost, net of accumulated depreciation. Depreciation is calculated using the straight-line method over the estimated useful lives of the assets at the following rates:

Computers and laboratory equipment	15 - 33
Office furniture	6 - 33
Production equipment	20
Logophald improvements	Over the shorter of the term of the lease or its useful life

Leasehold improvements

Over the shorter of the term of the lease or its useful life

j. Field equipment:

Field equipment is stated at cost, net of accumulated depreciation. Depreciation is calculated using the straight-line method over the estimated useful life of the field equipment, which was determined to be 18 to 36 months. Field equipment is equipment being utilized under service agreements, and accounted for in accordance with ASC 842 on

a monthly basis as an operating lease (see Note 2(x)). The Company records a write-off provision for any excess, lost or damaged equipment when warranted based on an assessment of the equipment. Write-offs for equipment are included in cost of revenues. During the years ended December 31, 2020, 2019 and 2018, write-offs for \$409, \$327 and \$350, respectively, were recorded (see Note 7).

k. Impairment of long-lived assets:

The Company's long-lived assets are reviewed for impairment in accordance with ASC 360-10, "Property, Plant and Equipment," whenever events or changes in circumstances indicate that the carrying amount of the asset may not be recoverable. Recoverability of an asset to be held and used is measured by a comparison of the carrying amount of an asset to the future undiscounted cash flows expected to be generated by the asset. If such asset is considered to be impaired, the impairment to be recognized is measured by the amount by which the carrying amount of the asset exceeds its fair value. During the three years ended December 31, 2020, no impairment losses have been identified.

I. Other long-term assets:

Restricted deposits and long-term lease deposits associated with office rent and vehicles under operating leases are presented in other long-term assets.

m. Revenue recognition:

Our Products are comprised of two main components: (1) an electric field generator and (2) arrays and related accessories. We retain title to the electric field generator, and the patient is provided replacement arrays and technical support for the device during the term of treatment. The electric field generator and arrays are always supplied and function together and are not sold on a standalone basis.

In May 2014, the Financial Accounting Standards Board ("FASB") issued Accounting Standards Update ("ASU") 2014-9, Revenue from Contracts with Customers (Topic 606) (ASU 2014-9), an updated standard on revenue recognition and issued subsequent amendments to the initial guidance in March 2016, April 2016, May 2016 and December 2016 within ASU 2016-8, 2016-10, 2016-12 and 2016-20, respectively (collectively, "ASC 606"). The core principle of the new standard is for companies to recognize revenue to depict the transfer of goods and services to patients in amounts that reflect the consideration to which the company expects to be entitled in exchange for those goods and services. In addition, the new standard requires expanded disclosures. The Company has adopted the standard effective January 1, 2018 using the modified retrospective method for all contracts.

The Company uses the portfolio approach to apply the standard to portfolios of contracts with similar characteristics.

To recognize revenue under ASC 606, the Company applies the following five steps:

- 1. Identify the contract with a patient. A contract with a patient exists when (i) the Company enters into an enforceable contract with a patient that defines each party's rights regarding delivery of and payment for a Product, (ii) the contract has commercial substance and (iii) the Company determines that collection of substantially all consideration for such Product is probable based on the payer's intent and ability to pay the promised consideration. The evidence of a contract generally consists of a prescription, a patient service agreement and the verification of the assigned payer for the contract and intention to collect.
- 2. Identify the performance obligations in the contract. Our contracts include the lease of the device, the supply obligation of disposable arrays and technical support for the term of treatment. To the extent a contract includes multiple promised products and/or services, the Company must apply judgment to determine whether those products and/or services are capable of being distinct in the context of the contract. If these criteria are not met the promised products and/or services are accounted for as a combined performance obligation. In the Company's case, the device, support, and disposables are provided as one inseparable package of monthly treatment for a single monthly fee. For more information, see Note 2(x).
- 3. Determine the transaction price. The transaction price is determined based on the consideration to which the Company will be entitled in exchange for providing a Product to the patient. To the extent the transaction price includes variable consideration, the Company estimates the amount of variable consideration that should be included in the transaction price utilizing either the expected value method or

the most likely amount method depending on the nature of the variable consideration. Variable consideration is included in the transaction price if, in the Company's judgment, it is probable that a significant future reversal of cumulative revenue under the contract will not occur. The Company has agreements with many payers that define explicit discounts off the gross transaction price. In addition to the explicit discounts negotiated with each payer, the Company expects to receive, in aggregate for a given portfolio, less than the gross revenue net of explicit discounts. ASC 606 requires that the Company recognize this variable consideration as an implicit discount in the billing period. The implicit discount includes both an estimate of claims that will pay at an amount less than billed and an estimate of claims that will not pay within a given time horizon. The implicit discount adjustments to the transaction price are due to concessions, not collectability concerns driven by payer credit risk.

- 4. Allocate the transaction price to performance obligations in the contract. If a contract contains a single performance obligation, the entire transaction price is allocated to the single performance obligation. As discussed above, there is a combined performance obligation under the Company's contracts and, therefore, the monthly transaction price determined for the performance obligation will be recognized over time ratably over the monthly term of the treatment.
- 5. Recognize revenue when or as the Company satisfies a performance obligation. The Company satisfies performance obligations over time. Revenue is recognized at the time the related performance obligation is satisfied by transferring a promised service to a patient. The patient consumes the benefits of treatment on a daily basis over the monthly term. As this criterion is met, the revenues will be recognized over the monthly term. For more information, see Note 2(x).

Revenues are presented net of indirect taxes.

Net revenues in the years ended December 31, 2020, 2019 and 2018 also include amounts recognized pursuant to the Zai Agreement. For additional information, see Note 12.

n. Charitable care:

The Company provides treatment at no charge to patients who meet certain criteria under its charitable care policy. Because the Company does not pursue collection of amounts determined to qualify as charity, they are not reported as revenue. The Company's costs of care provided under charitable care were \$3,653, \$2,847 and \$2,762 for the years ended December 31, 2020, 2019 and 2018, respectively. These amounts were determined by applying charitable care as a percentage of gross billings to total cost of goods sold.

o. Shipping and handling costs:

The Company does not separately bill its customers for shipping and handling costs associated with shipping Products to its customers. These direct shipping and handling costs of \$3,224, \$2,688 and \$2,936 for the years ended December 31, 2020, 2019 and 2018, respectively, are included in Sales and Marketing costs.

p. Accounting for share-based compensation:

The Company accounts for share-based compensation in accordance with ASC 718, "Compensation—Stock Compensation." ASC 718 requires companies to estimate the fair value of share-based compensation awards on the date of grant using an option-pricing model. The value of the award is recognized as an expense over the requisite service periods in the Company's consolidated statements of operations. The Company's policy is to account for forfeitures as they occur.

The Company recognizes compensation costs for the value of awards granted using the accelerated method over the requisite service period of the award, which is generally the restricted share unit vesting term of three years and option vesting term of four years, respectively.

The Company applies the Black-Scholes model as it believes it is the most appropriate fair value method for all equity awards and for the Employee Share Purchase Plan (the "ESPP"). For market condition awards, the Company also applies the Monte-Carlo simulation model. The Black-Scholes model requires a number of assumptions, of which the most significant are the share price, expected volatility and the expected award term.

The computation of expected volatility is based on actual historical share price volatility of comparable companies when there is not sufficient historical information for the Company. Expected term of options granted is calculated

using the average between the vesting period and the contractual term to the expected term of the options in effect at the time of grant. The Company has historically not paid dividends and has no foreseeable plans to pay dividends and, therefore, uses an expected dividend yield of zero in the option pricing model. The risk-free interest rate is based on the yield of U.S. treasury bonds with equivalent terms.

q. Fair value of financial instruments:

The carrying amounts of cash and cash equivalents, short-term investments, restricted cash, receivables and prepaid expenses, trade receivables, trade payables and other accounts payable and accrued expenses approximate their fair value due to the short-term maturity of such instruments.

The Company accounts for certain assets and liabilities at fair value under ASC 820, "Fair Value Measurements and Disclosures." Fair value is an exit price, representing the amount that would be received to sell an asset or paid to transfer a liability in an orderly transaction between market participants. As such, fair value is a market-based measurement that should be determined based on assumptions that market participants would use in pricing an asset or a liability.

The hierarchy below lists three levels of fair value based on the extent to which inputs used in measuring fair value are observable in the market. The Company categorizes each of its fair value measurements in one of these three levels based on the lowest level input that is significant to the fair value measurement in its entirety.

The three levels of inputs that may be used to measure fair value are as follows:

Level 1 - Observable inputs that reflect quoted prices (unadjusted) for identical assets or liabilities in active markets;

Level 2 - Includes other inputs that are directly or indirectly observable in the marketplace, other than quoted prices included in Level 1, such as quoted prices for similar assets or liabilities in active markets, quoted prices for identical or similar assets or liabilities in markets with insufficient volume or infrequent transactions, or other inputs that are observable (model-derived valuations in which significant inputs are observable), or can be derived principally from or corroborated by observable market data; and

Level 3 - Unobservable inputs which are supported by little or no market activity.

The availability of observable inputs can vary from instrument to instrument and is affected by a wide variety of factors, including, for example, the type of instrument, the liquidity of markets and other characteristics particular to the transaction. To the extent that valuation is based on models or inputs that are less observable or unobservable in the market, the determination of fair value requires more judgment and the instrument is categorized as Level 3.

r. Basic and diluted net loss per share:

Basic net income (loss) per share is computed based on the weighted average number of ordinary shares outstanding during each period. Diluted net income per share is computed based on the weighted average number of ordinary shares outstanding during the period, plus potential dilutive shares considered outstanding during the period, in accordance with ASC 260-10, as determined under the treasury stock method.

s. Income taxes:

The Company accounts for income taxes in accordance with ASC 740-10, "Income Taxes." ASC 740-10 prescribes the use of the liability method whereby deferred tax asset and liability account balances are determined based on differences between the financial reporting and tax bases of assets and liabilities and are measured using the enacted tax rates and laws that will be in effect when the differences are expected to reverse. The Company provides a valuation allowance, to reduce deferred tax assets to their estimated realizable value, if needed.

The Company established reserves for uncertain tax positions based on the evaluation of whether or not the Company's uncertain tax position is "more likely than not" to be sustained upon examination. The Company records interest and penalties pertaining to its uncertain tax positions in the financial statements as income tax expense.

t. Concentration of risks:

Our cash, cash equivalents, short-term investments and trade receivables are potentially subject to a concentration of risk. Cash, cash equivalents and short-term investments are invested at top tier financial institutions globally. As

such, these investments may be in excess of insured limitations or not insured in certain jurisdictions. Generally, these investments may be redeemed upon demand and therefore, bear minimal risk.

The Company has no off-balance sheet concentrations of credit risk such as foreign exchange contracts, option contracts or other foreign hedging arrangements.

u. Retirement, pension and severance plans:

The Company has a 401(k) retirement savings plan for its U.S. employees. Each eligible employee may elect to contribute a portion of the employee's compensation to the plan. Company contributions to the plan are at the sole discretion of the Company's Board of Directors. Currently, the Company provides a matching contribution of 50% of the employee's contributions, up to a maximum of three percent (3%) of the employee's annual salary. The Company began making matching contributions as of January 1, 2019. For the years ended December 31, 2020 and 2019, the Company had made matching contributions in the amount of \$1,589 and \$978, respectively, pursuant to the plan.

The Company sponsors a defined benefit plan (the "Swiss Plan") for all its employees in Switzerland for retirement benefits, as well as benefits on death or long-term disability, whereby the employee and the Company contribute a portion of the employee's compensation to the plan. The Swiss Plan is part of a collective pension foundation "Asga Pensionskasse." Asga is an autonomous pension foundation, meaning that the underlying investment risk and all biometrical risks (disability, death, longevity) are born by the pension foundation itself. Notwithstanding, the Company and its employees bear the risk of having to pay recovery contributions in a financial distress situation. The Company accounts for this risk in accordance with ASC 715, "Compensation – Retirement Benefits" (see Note 9). The pension expense for the years ended December 31, 2020, 2019 and 2018 was \$1,588, \$984 and \$882, respectively.

Israeli law generally requires payment of severance pay upon dismissal of an employee or upon termination of employment in certain other circumstances. The Company contributes to employee pension plans to fund its severance liabilities. According to Section 14 of Israel Severance Pay Law, the Company makes deposits on behalf of its employees with respect to the Company's severance liability and therefore no obligation is provided for in the financial statements. Severance pay liabilities with respect to employees who are not subject to Section 14, are provided for in the financial statements based upon the number of years of service and the latest monthly salary and the related deposits are recorded as an asset based on the cash surrender value. Contributions pursuant to these obligations for the years ended December 31, 2020, 2019 and 2018 amounted to \$1,130, \$784 and \$526, respectively.

v. Contingent liabilities:

The Company accounts for its contingent liabilities in accordance with ASC 450, "Contingencies." A provision is recorded when it is both probable that a liability has been incurred and the amount of the loss can be reasonably estimated.

With respect to legal matters, provisions are reviewed and adjusted to reflect the impact of negotiations, estimated settlements, legal rulings, advice of legal counsel and other information and events pertaining to a particular matter.

w. Other comprehensive income (loss):

The Company accounts for comprehensive income (loss) in accordance with ASC 220, "Comprehensive Income." ASC 220 establishes standards for the reporting and display of comprehensive income (loss) and its components. Comprehensive income (loss) generally represents all changes in shareholders' equity during the period except those resulting from investments by, or distributions to, shareholders. The accumulated other comprehensive income (loss), net of taxes, relates to a pension liability and foreign currency translation adjustments.

x. Leases:

1. Lessee accounting:

On January 1, 2019, the Company adopted ASU No. 2016-02, Leases (ASC 842). The Company determines if an arrangement is a lease and the classification of that lease at inception based on: (1) whether the contract involves the use of a distinct identified asset, (2) whether the Company obtains the right to substantially all the economic

benefits from the use of the asset throughout the period, and (3) whether the Company has a right to direct the use of the asset. The Company elected to not recognize a lease liability or right-of-use ("ROU") asset for leases with a term of twelve months or less. The Company also elected the practical expedient to not separate lease and non-lease components for its leases.

ROU assets represent the right to use an underlying asset for the lease term and lease liabilities represent the obligation to make minimum lease payments arising from the lease. ROU assets are initially measured at amounts, which represents the discounted present value of the lease payments over the lease, plus any initial direct costs incurred. The ROU assets are reviewed for impairment. The lease liability is initially measured at lease commencement date based on the discounted present value of minimum lease payments over the lease term. The implicit rate within the operating leases are generally not determinable; therefore, the Company uses the Incremental Borrowing Rate ("IBR") based on the information available at commencement date in determining the present value of lease payments. The Company's IBR is estimated to approximate the interest rate on similar terms and payments and in economic environments where the leased asset is located.

Certain leases include options to extend or terminate the lease. An option to extend the lease is considered in connection with determining the ROU asset and lease liability when it is reasonably certain that the Company will exercise that option. An option to terminate is considered unless it is reasonably certain that the Company will not exercise the option.

2. Lessor accounting - Operating leases:

ASC 842 provides lessors with an optional practical expedient, by class of underlying asset, not to separate non-lease components from the associated lease component and, instead, to account for those components as a single component if the non-lease components otherwise would be accounted for under the new revenue guidance (ASC 606) and both of the following criteria are met:

- a. The timing and pattern of transfer of the lease component and the non-lease component(s) are the same; and
- b. The lease component would be classified as an operating lease if it were accounted for separately.

The Company's product supply agreements include the right to use the device (lease component), the supply obligation of disposable arrays and technical support for the term of treatment (non-lease component).

If the lease component is the predominant component, the Company accounts for all revenues under such lease as a single component in accordance with the new lease accounting standard. Conversely, if the non-lease component is the predominant component, all revenues under such lease are accounted for in accordance with the revenue recognition accounting standard. The Company's operating leases qualify for the single component accounting, and the non-lease component in each of the Company's leases is predominant. Therefore, The Company accounts for all revenues from its operating leases in accordance with the revenue recognition accounting standard.

y. Convertible note:

The Company accounts for its convertible senior notes in accordance with ASC 470-20 "Debt with Conversion and Other Options". Pursuant to ASC Subtopic 470-20, issuers of certain convertible debt instruments, such as the convertible senior notes, that have a net settlement feature and may be settled wholly or partially in cash upon conversion are required to separately account for the liability (debt) and equity (conversion option) components of the instrument. The Company allocated the proceeds from issuance between the liability component and the embedded conversion option, or equity component. The liability component at issuance is recognized at fair value, based on the fair value of a similar instrument of similar credit rating and maturity that does not have a conversion feature. The equity component is based on the excess of the principal amount of the convertible senior notes over the fair value of the liability component and is recorded in additional paid-in capital. The equity component, net of issuance costs is presented within additional paid-in-capital and is not remeasured as long as it continues to meet the conditions for equity classification. The Company allocated the total issuance costs incurred to the liability and equity components of the convertible senior notes based on the same proportions as the proceeds from the notes.

z. Recently adopted accounting pronouncements:

In June 2016, the Financial Accounting Standards Board ("FASB") issued Accounting Standards Update ("ASU") 2016-13, Financial Instruments - Credit Losses (Topic 326): Measurement of Credit Losses on Financial Instruments

("ASU 2016-13"). ASU 2016-13 amends the impairment model to utilize an expected loss methodology in place of the currently used incurred loss methodology, which will result in the more timely recognition of losses, with an effective date for the first quarter of fiscal year 2020. The Company adopted the standard effective as of January 1, 2020 and the adoption of this standard did not have an impact on the Company's consolidated financial statements.

In August 2018, FASB issued ASU 2018-15, Intangibles—Goodwill and Other—Internal-Use Software (Subtopic 350-40): Customer's Accounting for Implementation Costs Incurred in a Cloud Computing Arrangement That Is a Service Contract. The amendments in this ASU align the requirements for capitalizing implementation costs incurred in a hosting arrangement with the requirements for capitalizing implementation costs incurred to develop or obtain internal-use software. The implementation costs incurred in a hosting arrangement that is a service contract should be presented as a prepaid asset in the balance sheet and expensed over the term of the hosting arrangement to the same line item in the statement of income as the costs related to the hosting fees. The Company adopted the standard effective as of January 1, 2020 and the adoption of this standard did not have an impact on the Company's consolidated financial statements.

aa. Recently issued accounting pronouncements:

In August 2020, the FASB issued ASU No. 2020-06, Accounting for Convertible Instruments and Contracts in an Entity's Own Equity (ASU 2020-06), which simplifies the accounting for certain financial instruments with characteristics of liabilities and equity, including convertible instruments and contracts in an entity's own equity. Among other changes, ASU 2020-06 removes from GAAP the liability and equity separation model for convertible instruments with a cash conversion feature, and as a result, after adoption, entities will no longer separately present in equity an embedded conversion feature for such debt. Similarly, the embedded conversion feature will no longer be amortized into income as interest expense over the life of the instrument. Instead, entities will account for a convertible debt instrument wholly as debt unless (1) a convertible instrument contains features that require bifurcation as a derivative under ASC Topic 815, Derivatives and Hedging, or (2) a convertible debt instrument was issued at a substantial premium. Among other potential impacts, this change is expected to reduce reported interest expense, increase reported net income, and result in a reclassification of certain conversion feature balance sheet amounts from stockholders' equity to liabilities as it relates to the Company's convertible senior notes. Additionally, ASU 2020-06 requires the application of the if-converted method to calculate the impact of convertible instruments on diluted earnings per share (EPS), which is consistent with the Company's accounting treatment under the current standard. ASU 2020-06 is effective for fiscal years beginning after December 15, 2021, with early adoption permitted for fiscal years beginning after December 15, 2020, and can be adopted on either a fully retrospective or modified retrospective basis. The Company early adopted ASU 2020-06, effective January 1, 2021. See Note 20 for the impact of this adoption.

In December 2019, the FASB issued Accounting Standard Update No. 2019-12, Income Taxes (Topic 740): Simplifying the Accounting for Income Taxes (ASU 2019-12). This guidance will be effective for the Company in the first quarter of 2021 on a prospective basis, and early adoption is permitted. As of December 31, 2020 the Company had not early adopted ASU 2019-12. The Company is evaluating the potential effect of the new guidance and believes there will be no material impact to the consolidated financial statements.

Note 3: Cash and Cash equivalents and Short-term investments

a. Cash and cash equivalents:

Cash equivalents include items almost as liquid as cash, such as certificates of deposit and time deposits with maturity periods of three months or less when purchased.

		December 31,			
		2020	2019		
Cash	\$	20,339	\$ 18,377		
Money market funds	2	214,335	158,944		
Total cash and cash equivalents	\$ 2	234,674	\$ 177,321		

b. Short-term investments

The Company invests in marketable U.S. Treasury Bills ("T-bills") that are classified as held-to-maturity securities. The amortized cost and recorded basis of the T-bills are presented as short-term investments.

	December 31,			31,
		2020		2019
Short-term investments	\$	607,902	\$	148,769

Quoted market prices were applied to determine the fair value of cash equivalents and short-term investments, therefore they are categorized as Level 1 in accordance with ASC 820, "Fair Value Measurements and Disclosures." The estimated fair value of our short-term investments as of December 31, 2020 and 2019 was \$607,905 and \$148,738, respectively.

Note 4: Receivables and prepaid expenses

The following table sets forth the Company's receivables and prepaid expenses:

	December 31,			
		2020		2019
Advances to and receivables from suppliers	\$	3,768	\$	5,097
Government authorities		13,358		21,382
Prepaid expenses		3,963		2,251
Others		156		471
	\$	21,245	\$	29,202

Note 5: Inventories

Inventories are stated at the lower of cost or net realizable value. The weighted average methodology is applied to determine cost. The following table sets forth the Company's inventories:

	 December 31,					
	 2020		2019			
Raw materials	\$ 5,175	\$	3,912			
Work in process	4,896		6,482			
Finished goods	 17,351		13,308			
	\$ 27,422	\$	23,701			

Note 6: Property and equipment, net

The following table sets forth the Company's property and equipment, net:

	December 31,			31,
		2020		2019
Cost:				
Computers and laboratory equipment	\$	18,821	\$	15,448
Office furniture		2,871		2,486
Production equipment		1,628		1,237
Leasehold improvements		6,501		4,818
Total cost	\$	29,821	\$	23,988
Accumulated depreciation and amortization		(18,426)		(14,647)
Depreciated cost	\$	11,395	\$	9,342

The Company capitalized software costs according to FASB's ASC 350-40, "Accounting for the Costs of Computer Software Developed or Obtained for Internal Use." Cumulative capitalization as of December 31, 2020 and 2019 was \$9,219 and \$7,199, respectively. Amortization of capitalized software costs for the years ended December 31, 2020, 2019 and 2018 was \$1,398, \$1,682 and \$1,486, respectively.

Depreciation expense was \$2,635, \$2,080 and \$1,967 for the years ended December 31, 2020, 2019 and 2018, respectively.

Note 7: Field equipment, net

The following table sets forth the Company's field equipment, net:

	 December 31,			
	 2020		2019	
Field equipment	\$ 27,876	\$	21,075	
Accumulated depreciation	 (16,646)		(13,391)	
Field equipment, net	\$ 11,230	\$	7,684	

Depreciation expense was \$5,117, \$4,631 and \$5,553 for the years ended December 31, 2020, 2019 and 2018, respectively. Write downs of \$409, \$327 and \$350 were identified for the years ended December 31, 2020, 2019 and 2018, respectively.

Note 8: Other payables and accrued expenses

The following table sets forth the Company's other payables and accrued expenses:

	 December 31,		
	2020		2019
Employees and payroll accruals	\$ 30,316	\$	20,904
Government authorities	5,340		12,011
Deferred revenues	17,765		11,773
Other	 6,544		4,699
	\$ 59,965	\$	49,386

Note 9: Employee benefit obligations

The Company's liability in respect of the Swiss Plan (see Note 2(u)) is the projected benefit obligation calculated using the projected unit credit method. The projected benefit obligation as of December 31, 2020 represents the

actuarial present value of the estimated future payments required to settle the obligation that is attributable to employee service rendered before that date. Swiss Plan assets are recorded at fair value. Pension expense is presented in the payroll expenses in the various functions in which the employees are engaged. Actuarial gains and losses arising from differences between the actual and the expected return on the Swiss Plan assets are recognized in accumulated other comprehensive income (loss) and amortized over the requisite service period. The Swiss Plan is part of a collective pension foundation of pooled investments managed by a top tier insurance company. The Company and the employees pay retirement contributions, which are defined as a percentage of the employees' covered salaries. Interest is credited to the employees' account at the minimum rate provided in the Swiss Plan, which represents the Swiss Plan's primary asset. The targeted allocation for these funds is as follows:

Asset Allocation by Category as of September 30, 2020: Asset Category:	Asset allocation (%)
Debt Securities	34%
Real Estate	25%
Equity Securities	35%
Others	6%
Total	100%

The following table sets forth the Swiss Plan's funded status and amounts recognized in the consolidated financial statements for the year ended December 31, 2020 and 2019:

Change in Benefit Obligation 2020 2019 Projected benefit Obligation at beginning of year \$ 15,685 \$ 12,249 Interest cost 37 114 Company service cost 1,483 932 Employee contributions 870 599 Prior service cost — — Benefits paid 1,612 (109) Actuarial loss 3,066 1,900 Projected benefit obligation at end of year \$ 22,753 \$ 15,685 Change in Plan Assets ** ** \$ 9,936 Fair value of plan assets at beginning of year \$ 12,356 \$ 9,936 Actual return on plan assets \$ 1,938 1,031 Employer contributions \$ 1,306 899 Employee contributions \$ 870 599 Benefits paid \$ 1,612 (109) Fair value of plan assets at end of year \$ 18,082 \$ 12,356 Funded Status at End of year \$ 4,671 \$ 3,329 Excess of obligation over assets \$ 4,671 \$ 3,329 Ch			December 31,		
Projected benefit obligation at beginning of year \$ 15,685 \$ 12,249 Interest cost 37 114 Company service cost 1,483 932 Employee contributions 870 599 Prior service cost — — Benefits paid 1,612 (109) Actuarial loss 3,066 1,900 Projected benefit obligation at end of year \$ 22,753 \$ 15,685 Change in Plan Assets ** ** 1,900 Fair value of plan assets at beginning of year \$ 12,356 \$ 9,936 Actual return on plan assets 1,338 1,031 Employer contributions 870 599 Employee contributions 870 599 Employee contributions 870 599 Employee contributions 870 599 Employee contributions 1,612 (109) Fair value of plan assets at end of year \$ 18,082 \$ 12,356 Funded Status at End of year \$ 3,329 \$ 3,329 Change in Accrued Benefit Liability \$		_	2020		2019
Interest cost 37 114 Company service cost 1,483 932 Employee contributions 870 599 Prior service cost — — Benefits paid 1,612 (109) Actuarial loss 3,066 1,900 Projected benefit obligation at end of year \$22,753 \$15,685 Change in Plan Assets *** *** \$9,936 Actual return on plan assets at beginning of year \$12,356 \$9,936 Actual return on plan assets 1,938 1,031 Employer contributions 870 599 Benefits paid 1,612 (109) Fair value of plan assets at end of year \$18,082 \$12,356 Funded Status at End of year \$18,082 \$12,356 Funded Status at End of year \$3,329 Excess of obligation over assets \$4,671 \$3,329 Change in Accrued Benefit Liability \$3,329 \$(2,313) Company contributions made during year \$3,329 \$(2,313) Net periodic benefit cost for year	Change in Benefit Obligation				
Company service cost 1,483 932 Employee contributions 870 599 Prior service cost — — Benefits paid 1,612 (109) Actuarial loss 3,066 1,900 Projected benefit obligation at end of year \$22,753 15,685 Change in Plan Assets *** *** 1,936 \$9,936 Actual return on plan assets at beginning of year \$1,2356 \$9,936 *** Actual return on plan assets 1,938 1,031 ***	Projected benefit obligation at beginning of year	\$	15,685	\$	12,249
Employee contributions 870 599 Prior service cost — — Benefits paid 1,612 (109) Actuarial loss 3,066 1,900 Projected benefit obligation at end of year \$ 22,753 \$ 15,685 Change in Plan Assets ** ** 12,356 \$ 9,936 Actual return on plan assets at beginning of year \$ 12,356 \$ 9,936 Actual return on plan assets 1,938 1,031 Employer contributions 870 599 Employee contributions 870 599 Benefits paid 1,612 (109) Fair value of plan assets at end of year \$ 18,082 \$ 12,356 Funded Status at End of year \$ 4,671 \$ 3,329 Excess of obligation over assets \$ 4,671 \$ 3,329 Change in Accrued Benefit Liability \$ (3,329) \$ (2,313) Company contributions made during year \$ (3,329) \$ (2,313) Net periodic benefit cost for year (1,909) (1,024) Net decrease (increase) in accumulated other comprehensive loss	Interest cost		37		114
Prior service cost —	Company service cost		1,483		932
Benefits paid 1,612 (109) Actuarial loss 3,066 1,900 Projected benefit obligation at end of year \$22,753 \$15,685 Change in Plan Assets \$12,356 \$9,936 Actual return on plan assets at beginning of year \$12,356 \$9,936 Actual return on plan assets 1,938 1,031 Employer contributions 870 599 Employee contributions 870 599 Benefits paid 1,612 (109) Fair value of plan assets at end of year \$18,082 \$12,356 Funded Status at End of year \$18,082 \$12,356 Funded Status at End of year \$4,671 \$3,329 Change in Accrued Benefit Liability \$(3,329) \$(2,313) Company contributions made during year \$(3,329) \$(2,313) Company contributions made during year \$1,306 899 Net periodic benefit cost for year (1,909) (1,024) Net decrease (increase) in accumulated other comprehensive loss (739) (891)	Employee contributions		870		599
Actuarial loss 3,066 1,900 Projected benefit obligation at end of year \$ 22,753 \$ 15,685 Change in Plan Assets Fair value of plan assets at beginning of year \$ 12,356 \$ 9,936 Actual return on plan assets 1,938 1,031 Employer contributions 870 599 Employee contributions 870 599 Benefits paid 1,612 (109) Fair value of plan assets at end of year \$ 18,082 \$ 12,356 Funded Status at End of year \$ 4,671 \$ 3,329 Excess of obligation over assets \$ 4,671 \$ 3,329 Change in Accrued Benefit Liability \$ (3,329) \$ (2,313) Company contributions made during year \$ (3,329) \$ (2,313) Net periodic benefit cost for year (1,909) (1,024) Net decrease (increase) in accumulated other comprehensive loss (739) (891)	Prior service cost		_		
Projected benefit obligation at end of year \$ 22,753 \$ 15,685 Change in Plan Assets Fair value of plan assets at beginning of year \$ 12,356 \$ 9,936 Actual return on plan assets 1,938 1,031 Employer contributions 1,306 899 Employee contributions 870 599 Benefits paid 1,612 (109) Fair value of plan assets at end of year \$ 18,082 \$ 12,356 Funded Status at End of year \$ 4,671 \$ 3,329 Excess of obligation over assets \$ 4,671 \$ 3,329 Change in Accrued Benefit Liability \$ (3,329) \$ (2,313) Company contributions made during year \$ 1,306 899 Net periodic benefit cost for year (1,909) (1,024) Net decrease (increase) in accumulated other comprehensive loss (739) (891)	Benefits paid		1,612		(109)
Change in Plan Assets Fair value of plan assets at beginning of year \$ 12,356 \$ 9,936 Actual return on plan assets 1,938 1,031 Employer contributions 1,306 899 Employee contributions 870 599 Benefits paid 1,612 (109) Fair value of plan assets at end of year \$ 18,082 \$ 12,356 Funded Status at End of year \$ 4,671 \$ 3,329 Excess of obligation over assets \$ 4,671 \$ 3,329 Change in Accrued Benefit Liability \$ (3,329) \$ (2,313) Company contributions made during year \$ 1,306 899 Net periodic benefit cost for year (1,909) (1,024) Net decrease (increase) in accumulated other comprehensive loss (739) (891)	Actuarial loss		3,066		1,900
Fair value of plan assets at beginning of year \$ 12,356 \$ 9,936 Actual return on plan assets 1,938 1,031 Employer contributions 1,306 899 Employee contributions 870 599 Benefits paid 1,612 (109) Fair value of plan assets at end of year \$ 18,082 \$ 12,356 Funded Status at End of year Excess of obligation over assets \$ 4,671 \$ 3,329 Change in Accrued Benefit Liability Accrued benefit liability at beginning of year \$ (3,329) \$ (2,313) Company contributions made during year 1,306 899 Net periodic benefit cost for year (1,909) (1,024) Net decrease (increase) in accumulated other comprehensive loss (739) (891)	Projected benefit obligation at end of year	\$	22,753	\$	15,685
Actual return on plan assets 1,938 1,031 Employer contributions 1,306 899 Employee contributions 870 599 Benefits paid 1,612 (109) Fair value of plan assets at end of year \$18,082 \$12,356 Funded Status at End of year Excess of obligation over assets \$4,671 \$3,329 Change in Accrued Benefit Liability Accrued benefit liability at beginning of year \$(3,329) \$(2,313) Company contributions made during year 1,306 899 Net periodic benefit cost for year (1,909) (1,024) Net decrease (increase) in accumulated other comprehensive loss (739) (891)	Change in Plan Assets				
Employer contributions1,306899Employee contributions870599Benefits paid1,612(109)Fair value of plan assets at end of year\$ 18,082\$ 12,356Funded Status at End of yearExcess of obligation over assets\$ 4,671\$ 3,329Change in Accrued Benefit LiabilityAccrued benefit liability at beginning of year\$ (3,329)\$ (2,313)Company contributions made during year1,306899Net periodic benefit cost for year(1,909)(1,024)Net decrease (increase) in accumulated other comprehensive loss(739)(891)	Fair value of plan assets at beginning of year	\$	12,356	\$	9,936
Employee contributions 870 599 Benefits paid 1,612 (109) Fair value of plan assets at end of year \$18,082 \$12,356 Funded Status at End of year Excess of obligation over assets \$4,671 \$3,329 Change in Accrued Benefit Liability Accrued benefit liability at beginning of year \$(3,329) \$(2,313) Company contributions made during year \$1,306 899 Net periodic benefit cost for year (1,909) (1,024) Net decrease (increase) in accumulated other comprehensive loss (739) (891)	Actual return on plan assets		1,938		1,031
Benefits paid 1,612 (109) Fair value of plan assets at end of year \$ 18,082 \$ 12,356 Funded Status at End of year Excess of obligation over assets \$ 4,671 \$ 3,329 Change in Accrued Benefit Liability Accrued benefit liability at beginning of year \$ (3,329) \$ (2,313) Company contributions made during year \$ 1,306 899 Net periodic benefit cost for year (1,909) (1,024) Net decrease (increase) in accumulated other comprehensive loss (739) (891)	Employer contributions		1,306		899
Fair value of plan assets at end of year \$ 18,082 \$ 12,356 Funded Status at End of year Excess of obligation over assets \$ 4,671 \$ 3,329 Change in Accrued Benefit Liability Accrued benefit liability at beginning of year \$ (3,329) \$ (2,313) Company contributions made during year \$ 1,306 899 Net periodic benefit cost for year (1,909) (1,024) Net decrease (increase) in accumulated other comprehensive loss (739) (891)	Employee contributions		870		599
Funded Status at End of year Excess of obligation over assets \$4,671 \$3,329 Change in Accrued Benefit Liability Accrued benefit liability at beginning of year \$(3,329) \$(2,313) Company contributions made during year 1,306 899 Net periodic benefit cost for year (1,909) (1,024) Net decrease (increase) in accumulated other comprehensive loss (739) (891)	Benefits paid		1,612		(109)
Excess of obligation over assets \$ 4,671 \$ 3,329 Change in Accrued Benefit Liability Accrued benefit liability at beginning of year \$ (3,329) \$ (2,313) Company contributions made during year \$ 1,306 899 Net periodic benefit cost for year \$ (1,909) (1,024) Net decrease (increase) in accumulated other comprehensive loss \$ (739) (891)	Fair value of plan assets at end of year	\$	18,082	\$	12,356
Change in Accrued Benefit LiabilityAccrued benefit liability at beginning of year\$ (3,329) \$ (2,313)Company contributions made during year1,306899Net periodic benefit cost for year(1,909)(1,024)Net decrease (increase) in accumulated other comprehensive loss(739)(891)	Funded Status at End of year				
Accrued benefit liability at beginning of year \$ (3,329) \$ (2,313) Company contributions made during year 1,306 899 Net periodic benefit cost for year (1,909) (1,024) Net decrease (increase) in accumulated other comprehensive loss (739) (891)	Excess of obligation over assets	\$	4,671	\$	3,329
Company contributions made during year1,306899Net periodic benefit cost for year(1,909)(1,024)Net decrease (increase) in accumulated other comprehensive loss(739)(891)	Change in Accrued Benefit Liability				
Net periodic benefit cost for year(1,909)(1,024)Net decrease (increase) in accumulated other comprehensive loss(739)(891)	Accrued benefit liability at beginning of year	\$	(3,329)	\$	(2,313)
Net decrease (increase) in accumulated other comprehensive loss (739) (891)	Company contributions made during year		1,306		899
	Net periodic benefit cost for year		(1,909)		(1,024)
Accrued benefit liability at end of year \$ (4,671) \$ (3,329)	Net decrease (increase) in accumulated other comprehensive loss		(739)		(891)
	Accrued benefit liability at end of year	\$	(4,671)	\$	(3,329)

	December 31,			31,
		2020		2019
Non-current plan assets	\$	18,083	\$	12,357
Non-current liability		22,754		15,686
Accrued benefit liability at end of year	\$	(4,671)	\$	(3,329)
Projected Benefit Payments				
Projected year 1	\$	1,804	\$	270
Projected year 2		394		1,434
Projected year 3		400		255
Projected year 4		788		260
Projected year 5		405		571
Projected years 6-10		3,445		2,109

The fair value of the plan assets is the estimated cash surrender value of the insurance contract at December 31, 2019. The level of inputs used to measure fair value was Level 2.

		Year ended December 31,		
		2020		2019
Net Periodic Benefit Cost				
Service cost	\$	1,483	\$	932
Interest cost (income)		37		114
Expected return on plan assets		(31)		(97)
Amortization of transition obligation		120		54
Amortization of prior service costs		(21)		(19)
Total net periodic benefit cost	\$	1,588	\$	984
Weighted average assumptions:				
Discount rate as of December 31		0.20 %	(0.20 %
Expected long-term rate of return on assets		0.20 %		0.20 %
Rate of compensation increase		1.00%		1.00%
Mortality and disability assumptions (*)	В	VG 2015 GT	BV	/G 2015 GT

(*) Mortality data used for actuarial calculation.

Note 10: Long-term debt, net

The following table sets forth the Company's long-term debt, net:

	December 31,			31,
		2020		2019
0% Convertible Senior Notes (a)	\$	429,905	\$	_
Credit facility (b)				149,424
	\$	429,905	\$	149,424

a. Convertible note

On November 5, 2020, the Company issued \$575,000 aggregate principal amount of 0% Convertible Senior Notes due 2025 (the "Notes"). The net proceeds from the offering were approximately \$558,400.

The Notes are senior unsecured obligations of the Company. The Notes do not bear regular interest, and the principal amount of the Notes will not accrete. Special interest, if any, payable in accordance with the terms of the Notes will be payable in cash semi-annually in arrears on May 1 and November 1 of each year, beginning on May 1, 2021. The Notes mature on November 1, 2025, unless earlier repurchased, redeemed or converted.

The Notes are convertible into cash, the Company's ordinary shares or a combination of cash and the Company's ordinary shares at the Company's election at an initial conversion rate of 5.9439 ordinary shares per \$1,000 principal amount of the Notes, which is equivalent to an initial conversion price of approximately \$168.24 per ordinary share. For additional information see note 20.

The Notes are not redeemable prior to November 6, 2023, except in the event of certain tax law changes. The Company may redeem for cash all or any portion of the Notes, at the Company's option, on or after November 6, 2023 if the last reported sale price of the Company's ordinary shares has been at least 130% of the conversion price then in effect for at least 20 trading days (whether or not consecutive) during any 30 consecutive trading day period (including the last trading day of such period) ending on, and including, the trading day immediately preceding the date on which the Company provides notice of redemption at a redemption price equal to 100% of the principal amount of the Notes to be redeemed, plus accrued and unpaid special interest, if any, to, but excluding, the redemption date. No sinking fund is provided for the Notes.

Prior to the close of business on the business day immediately preceding August 1, 2025, the Notes are convertible at the option of the holders only upon the satisfaction of certain conditions and during certain periods as described below and if the Company exercises its right to redeem the Notes as permitted or required by the Indenture as described below. On or after August 1, 2025 until the close of the business on the business day immediately preceding the maturity date, holders may convert all or any portion of their Notes at the conversion rate at any time irrespective of the foregoing conditions.

If holders of at least \$3,000 aggregate principal amount of the Notes provide the Company with reasonable evidence that the trading price per \$1,000 principal amount of Notes (the "Note Trading Price") on any trading day would be less than 98% of the product of the last reported sale price of the Ordinary Shares on such trading day and the conversion rate on such trading day (the "Trigger Note Price"), the Company shall follow the process for obtaining the Note Trading Price as provided in the Indenture on a daily basis until the Note Trading Price exceeds the Trigger Notice Price. During this time, if during any five consecutive trading day period (the "Measurement Period") the Note Trading Price is less than 98% of the Trigger Notice Price, the Company must notify the holders and the trustee of such an event and the holders may convert their Notes into Ordinary Shares at any time during the five business day period immediately after.

If the Company intends to (i) issue warrants/rights/options to existing shareholders with an exercise price less than the ten-day trailing last trading price average or (ii) distribute to shareholders assets, securities or rights with a value per share greater than 10% of the last reported trading price, then the Company must give holders of the Notes thirty-five (35) trading days' notice of such event, at which time a holder may convert their Notes during such 35 trading day period (or until the Company revokes its decision to issue/distribute the securities, whichever comes sooner).

In addition, upon the occurrence of a fundamental change (as defined in the indenture), holders may require the Company to repurchase for cash all or any portion of their Notes at a fundamental change repurchase price equal to 100% of the principal amount of the Notes to be repurchased, plus accrued and unpaid special interest, if any, to, but excluding, the fundamental change repurchase date. In addition, following certain corporate events that occur prior to the maturity date or if the Company delivers a notice of redemption, the Company will, in certain circumstances, increase the conversion rate for a holder who elects to convert its Notes in connection with such a corporate event or notice of redemption, as the case may be.

During the year ended December 31, 2020, the conditions allowing holders of the Notes to convert were not met. The Notes are therefore not convertible as of December 31, 2020 and are classified as long-term liability.

The net carrying amount of the liability and equity components of the Convertible Notes as of December 31, 2020 is as follows:

D = = = = = 24

	DCC	ember 31,
		2020
Liability component, net:		
Principal amount	\$	575,000
Unamortized discount	(132,797)
Unamortized issuance costs		(12,298)
Net carrying amount of liability component (1)	\$	429,905
Equity component, net:		
Conversion feature	\$	136,401
Issuance costs		(3,928)
Net carrying amount of equity component	\$	132,473

(1) An effective interest rate determines the fair value of the Notes, therefore they are categorized as Level 3 in accordance with ASC 820, "Fair Value Measurements and Disclosures." The estimated fair value of the Net carrying amount of liability component of the Notes as of December 31, 2020 was \$450,437.

Finance expense related to the Convertible Notes was as follows:

	ecember 31,
	 2020
Amortization of debt discount	\$ 3,604
Amortization of debt issuance costs	 334
Total finance expense recognized	\$ 3,938

b. Loan and Security Agreement

On February 7, 2018, the Company and certain of its subsidiaries entered into a Loan and Security Agreement ("2018 Loan Agreement") with BioPharma Credit PLC pursuant to which such lender made a term loan to the Company in the principal amount of \$150,000 (the "2018 Credit Facility"). The term loan, which was drawn in full upon execution of the 2018 Loan Agreement, bore interest at 9.0% per annum, payable quarterly in arrears.

On August 18, 2020, the Company terminated the 2018 Credit Facility. The prepayment included \$150,000 in principal repayment and \$3,000 in prepayment premium, plus accrued and unpaid interest and expenses payable through the payoff date. The un-amortized issuance costs in the amount of \$478 that were fully amortized upon the repayment and the prepayment premium were reported in the Company's finance expenses.

Note 11: Other long-term liabilities

	 December 31,		
	 2020		2019
Deferred rent liability	\$ _	\$	40
Leasehold improvements financing and other	40		66
Unrecognized tax benefits (Note 13(e))	 297		116
	\$ 337	\$	222

Note 12: Commitments and contingent liabilities

a. Operating leases

The facilities of the Company are leased under various operating lease agreements for periods ending no later than 2030. The Company also has the option to extend the term of certain facility lease agreements and these are included in the calculation of right-of-use assets. The Company also leases motor vehicles under various operating leases, which expire on various dates, the latest of which is in 2024.

Under ASC 842, all leases with durations greater than 12 months, including non-cancelable operating leases, are recognized on the balance sheet. The aggregated present value of lease agreements, net of deferred rent, is recorded as a long-term asset titled right-of-use assets. The corresponding lease liabilities are split between other payables and long-term lease liabilities.

Upon implementation of ASC 842, effective January 1, 2019, the Company recorded an increase in right-of-use assets obtained in exchange for lease obligations of \$15,733 on our opening balance sheet. Future minimum lease payments under non-cancelable operating leases as of December 31, 2020, are as follows:

	December 31,
	2020
Future minimum lease payments:	
2021	\$ 6,856
2022	5,760
2023	3,450
2024	2,525
2025	1,456
Thereafter	3,990
Total future minimum lease payments	\$ 24,037
Less imputed interest	(3,261)
Net present value of future minimum lease payments	\$ 20,776
Current year end	
Short-term lease liabilities	\$ 6,483
Long-term lease liabilities	14,293
Net present value of future minimum lease payments	\$ 20,776
Weighted average of remaining operating lease term (years)	4.97
Weighted average of operating lease discount rate	6.64 %

Lease and rental expense for the years ended December 31, 2020, 2019 and 2018 was \$5,950, \$5,410, and \$4,033, respectively.

b. Bank guarantee and pledges

As of December 31, 2020 and 2019 the Company pledged bank deposits of \$1,438 and \$1,390, respectively, to cover bank guarantees in respect of its leases of operating facilities and obtained guarantees by the bank for the fulfillment of the Company's lease commitments of \$1,687 and \$1,557, respectively.

c. Senior secured revolving credit facility

On November 6, 2020, the Company entered into a new three-year \$150,000 senior secured revolving credit facility with a syndicate of relationship banks. The Company may, subject to certain conditions and limitations, increase the revolving credit commitments outstanding under the revolving credit facility or incur new incremental term loans in an aggregate principal amount not to exceed an additional \$100,000.

The commitments under the revolving credit facility are guaranteed by certain of the Company's subsidiaries and secured by a first lien on the Company's and certain of the Company's subsidiaries' assets. Outstanding loans will bear interest at a sliding scale based on the Company's secured leverage ratio from LIBOR plus 2.75% to LIBOR plus 3.25% per annum. Additionally, the facility contains a fee for the unused revolving credit commitments at a sliding scale based on the Company's secured leverage ratio from 0.35% to 0.45%. The facility contains financial covenants requiring maintenance of a minimum fixed charge coverage ratio and specifying a maximum senior secured net leverage ratio, as well as customary events of default which include a change of control.

As of December 31, 2020, the Company had no outstanding balance borrowed under the facility.

d. Zai License and Collaboration Agreement

On September 10, 2018, the Company entered into the Zai Agreement. Under the Zai Agreement, the Company granted Zai exclusive rights to commercialize Optune in the field of oncology in China, Hong Kong, Macau and Taiwan ("Greater China"). The Zai Agreement also established a development partnership for Optune in multiple solid tumor indications. In partial consideration for the license grant to Zai for Greater China, the Company was entitled to a non-refundable, up-front license fee in the amount of \$15,000 (the "License Fee"). The Zai Agreement also provides for certain development, regulatory and commercial milestone payments totaling up to \$78,000. Furthermore, pursuant to the Zai Agreement, Zai will pay the Company tiered royalties at percentage rates from 10 up to the mid-teens on the net sales of the licensed products in Greater China. Zai is purchasing licensed products for commercial use exclusively from the Company at the Company's fully burdened manufacturing cost.

The Company recognizes revenue pursuant to the License Agreement with Zai in accordance with ASC 606, "Revenue Recognition from Customers." The License Fee is deferred and recognized over related six year performance period commencing September 10, 2018 ("Zai Performance Period"). Revenue from commercial milestone payments will be recognized upon the achievement of such milestones and future clinical or regulatory milestone payments will be recognized in a straight line over the applicable performance period, in accordance with ASC 606. Revenue from royalty payments are recognized in accordance with ASC 606 in the period accrued. Revenues from sales of product or rendering services are recognized upon shipping the products or rendering the services and satisfying the performance obligation.

During the year ended December 31, 2020, the Company triggered an aggregate \$10,000 of milestone payments, which, with the License Fee, are deferred and recognized over the remainder of the Zai Performance Period ending in September 2024 on a straight-line basis, resulting in revenue of \$3,981 \$2,115 and \$767 for the years ended December 31, 2020, 2019 and 2018, respectively.

Note 13: Income taxes

a. Tax provision:

Income (loss) before income taxes is as follows:

		Year ended December 31,							
	202		2020 2019			2020 20			2018
United States (U.S.)	\$	(15,283)	\$	(87,925)	\$	(114,890)			
Non-U.S.		33,385		79,101		68,948			
Total income (loss) before income taxes	\$	18,102	\$	(8,824)	\$	(45,942)			

The provision (benefit) for income taxes from continuing operations is comprised of:

	Year ended December 31,					
	2020		2019			2018
Current:						
U.S.	\$	(11,898)	\$	(6,143)	\$	6,701
Non-U.S.		10,192		4,405		10,568
Total current	\$	(1,706)	\$	(1,738)	\$	17,269
Deferred:						
U.S.	\$	_		_		_
Non-U.S.		_		144		348
Total deferred		_		144		348
Total income tax provision	\$	(1,706)	\$	(1,594)	\$	17,617

In accordance with the changes to the U.S. tax code enacted in response to the economic impacts of COVID-19 signed into legislation on March 27, 2020, the Company recorded a new tax benefit of \$11,269 in the first quarter of 2020. The benefit results from net operating loss carry-backs in the U.S.

b. Theoretical tax

The Company's effective tax rate is affected by the tax rates in the various jurisdictions in which the Company operates. For purposes of comparability, the Company used the notional U.S. federal income tax rate of 21% for the 2020, 2019 and 2018 tax years when presenting the Company's reconciliation of the income tax provision. A reconciliation of the provision for income taxes compared with the amounts at the notional federal statutory rate was:

Year ended December 31,					,
	2020	2019			2018
\$	18,102	\$	(8,824)	\$	(45,942)
	21.0 %		21.0 %		21.0 %
\$	3,801	\$	(1,853)	\$	(9,648)
	260		357		912
	4,024		(4,216)		(6,000)
	6,821	:	244,344		28,657
	607		(16,679)		1,957
	(6,190)		(26,528)		2,088
	_	(189,410)		_
	(5,243)		(2,333)		(465)
	2,366		384		118
	(8,694)		_		_
	542		(5,660)		(2)
\$	(1,706)	\$	(1,594)	\$	17,617
	(9.4)%		18.1 %		(38.3)%
	_	2020 \$ 18,102 21.0 % \$ 3,801 260 4,024 6,821 607 (6,190) — (5,243) 2,366 (8,694) 542 \$ (1,706)	2020 \$ 18,102 \$ 21.0 % \$ 3,801 \$ 260 4,024 6,821 607 (6,190) — ((5,243) 2,366 (8,694) 542 \$ (1,706) \$	2020 2019 \$ 18,102 \$ (8,824) 21.0 % 21.0 % \$ 3,801 \$ (1,853) 260 357 4,024 (4,216) 6,821 244,344 607 (16,679) (6,190) (26,528) — (189,410) (5,243) (2,333) 2,366 384 (8,694) — 542 (5,660) \$ (1,706) \$ (1,594)	2020 2019 \$ 18,102 \$ (8,824) 21.0 % 21.0 % \$ 3,801 \$ (1,853) 260 357 4,024 (4,216) 6,821 244,344 607 (16,679) (6,190) (26,528) — (189,410) (5,243) (2,333) 2,366 384 (8,694) — 542 (5,660) \$ (1,706) \$ (1,594)

c. Deferred income tax

Deferred income taxes reflect the net tax effects of temporary differences between the carrying amounts of assets and liabilities for financial purposes and the amounts used for income tax purposes. Significant components of the Company's deferred tax assets and liabilities are as follows:

	December 31,			
	2020			2019
Deferred tax assets:				
Implicit discounts recognized under ASC 606 (see Note 2)	\$	128,149	\$	124,255
Net operating loss carryforwards		40,314		35,267
Share based compensation		17,595		12,253
Deferred revenue		3,246		2,450
Interest limitations		6,975		4,028
Unamortized intangible assets		157,930		176,783
Research and development		9,186		800
Other assets		3,828		1,559
Total gross deferred tax assets	\$	367,223	\$	357,395
Less: valuation allowance		(364,082)		(357,012)
Total deferred tax assets	\$	3,141	\$	383
Deferred tax liabilities:				
Fixed assets		2,185		380
Other liabilities		956		3
Total gross deferred tax liabilities	\$	3,141	\$	383
Net deferred taxes assets (liability)	\$		\$	

d. Carryforward loss:

As of December 31, 2020, the Company had \$80,128 of U.S. federal net operating loss carryforwards ("NOLs") and \$120,188 of U.S. state NOLs. The U.S. federal NOLs carry forward indefinitely. Also, approximately \$21,603 in U.S. state NOLs carry forward indefinitely, with the remainder expiring from 2023 through 2040.

In addition, the Company had \$131,614 of non-U.S NOLs as of December 31, 2020, which expire between 2027 and 2037.

e. Uncertain tax benefits:

A reconciliation of the beginning and ending balances of uncertain tax benefits is as follows:

	December 31,						
	2020			2019		2018	
Balance at beginning of the year	\$	116	\$	103	\$	2,827	
Additions (reductions) for taxes positions related current year				_		(141)	
Additions (reductions) for taxes positions related to prior years		181		13		(2,583)	
Balance at the end of the year	\$	297	\$	116	\$	103	

The Company recognizes interest and penalties related to unrecognized tax benefits in tax expense. During the years ended December 31, 2020, 2019 and 2018, the Company accrued \$21, \$13 and \$2, respectively, for interest and penalties expenses related to uncertain tax positions.

We file income tax returns in the U.S. and various state and foreign jurisdictions. We are currently not under examination by the Internal Revenue Service, and any state, local or foreign taxing jurisdictions. Additional tax years within the period 2015 to 2019 remain subject to examination by the U.S. Internal Revenue Service. Furthermore, tax years 2014 to 2019 remain subject to examination in other U.S. state and municipal jurisdictions, as well as foreign jurisdictions.

Note 14: Share capital

Share capital is composed as follows:

	Issued and outstanding Number of shares December 31, 2020 2019		
Ordinary shares no par value	102,334,276	99,528,435	

a. Warrants:

As part of the Series D and E Convertible Preferred share investment agreements, the investors received warrants to purchase ordinary shares. The Company accounted for these warrants as equity instruments based on the guidance of ASC 815, "Derivatives and Hedging," ASC 480-10, "Distinguishing Liabilities from Equity," its related FASB staff positions, ASC 815-40 "Contracts in Entity's Own Stock" and the AICPA Technical Practice Aid for accounting for preferred shares and warrants, including the roadmap for accounting for freestanding financial instruments indexed to, and potentially settled in, a company's own stock.

In the year ended December 31, 2018, warrants to purchase 504,225 ordinary shares were cashlessly exercised, resulting in the issuance of 437,081 ordinary shares. Also, in the year ended December 31, 2018, warrants to purchase 3,879 ordinary shares, with an exercise price of \$3.59 per share were exercised for cash. No warrants were outstanding as of December 31, 2020 and 2019.

b. Share option plans and ESPP:

Until the IPO in October 2015, the Company maintained and granted option awards under the 2003 Share Option Plan (the "2003 Plan") and the 2013 Equity Incentive Share Option Plan (the "2013 Plan") for the Company's officers, directors, employees and advisors. The 2003 Plan and the 2013 Plan terminated as of the IPO as to future awards, but they continue to govern option awards previously granted thereunder.

In September 2015, the Company adopted the 2015 Omnibus Incentive Plan (the "2015 Plan"). The Company's shareholders approved the 2015 Plan in September 2015. Under the 2015 Plan, the Company can issue various types of equity compensation awards such as restricted shares, performance shares, restricted stock units ("RSUs"), performance units ("PSUs"), long-term cash award and other share-based awards. Options granted under the 2015 Plan generally have a four-year vesting period and expire ten years after the date of grant. Options granted under the 2015 Plan that are cancelled or forfeited before expiration become available for future grants. RSUs granted under the 2015 Plan vest in equal installments over a three-year period.

On December 31, 2020, in accordance with the terms of the 2015 Plan, the number of shares available for issuance under the 2015 Plan automatically increased by 4% of the Company's outstanding ordinary shares as of December 30, 2020. As a result, the number of shares available for issuance under the 2015 Plan increased from 31,015,695 shares to 35,107,569 shares. As of December 31, 2020, 15,331,694 ordinary shares are available for grant under the 2015 Plan.

In September 2015, the Company adopted an ESPP to encourage and enable eligible employees to acquire ownership of the Company's ordinary shares purchased through accumulated payroll deductions on an after-tax basis. The ESPP is intended to be an "employee stock purchase plan" within the meaning of Section 423 of the Code and the provisions of the ESPP will be construed in a manner consistent with the requirements of such section. The Company began its offerings under the ESPP on August 1, 2016. The Company issued 66,691 ordinary shares for the plan period from January 1, 2020 through December 31, 2020.

On December 31, 2020, in accordance with the terms of the ESPP, the number of shares available for purchase by eligible employees who participate in the ESPP automatically increased by 1% of the Company's outstanding ordinary shares outstanding on December 30, 2020. As of December 31, 2020, 5,006,367 ordinary shares are available for offering under the ESPP.

The fair value of share-based awards was estimated using the Black-Scholes model for all equity grants. For market condition awards, the Company also applied the Monte-Carlo simulation model, with the following underlying assumptions:

	Year ended December 31,					
	2020	2019	2018			
Stock Option Plans						
Expected term (years)	5.50-6.00	5.50-6.00	5.50-6.25			
Expected volatility	54%-56%	55%-61%	52%-55%			
Risk-free interest rate	0.30%-0.86%	1.73%-2.40%	2.70%-2.99%			
Dividend yield	0.00 %	0.00 %	0.00 %			
ESPP						
Expected term (years)	0.50	0.50	0.50			
Expected volatility	47%-66%	44%-62%	45%-53%			
Risk-free interest rate	0.17%-1.57%	2.10%-2.51%	1.61%-2.14%			
Dividend yield	0.00 %	0.00 %	0.00 %			

A summary of the status of the Company's options to purchase ordinary shares as of December 31, 2020 and changes during the year ended on that date is presented below:

	Year ended December 31, 2020						
	Number of options		Weighted average exercise price	Aggregate intrinsic value			
Outstanding at beginning of year	10,350,810	\$	20.40				
Granted	887,188		71.87				
Exercised	(1,816,851)		15.72				
Forfeited and cancelled	(200,821)		22.98				
Outstanding at end of year	9,220,326	\$	26.21	\$ 1,353,785			
Exercisable options	4,434,360	\$	16.77	\$ 692,946			

A summary of the status of the Company's RSUs as of December 31, 2020 and changes during the year ended on that date is presented below:

	Year ended December 31, 2020					
	Number of RSUs/PSUs	fair value inti			Aggregate intrinsic value	
Unvested at beginning of year	1,474,395	\$	30.26			
Granted	3,951,760		55.49			
Vested	(922,299)		22.09			
Forfeited and cancelled	(37,705)		54.88			
Unvested at end of year (1)	4,466,151	\$	54.06	\$	772,822	

(1) Includes PSUs that have a mix of service, market and other milestone performance vesting conditions which are vested upon achievements of market performance which are not probable, as of December 31, 2020, in accordance with ASC 718 as follows:

December 31, 2020							
Number of PSUs	Fair value at grant date pe PSU		Total fair value at grant date				
2,703,852	\$ 48.16	5 5	130,218				
108,113	69.37	7	7,500				
17,712	84.68	3	1,500				
2,829,677		9	139,217				

These PSUs will be expensed over the performance period when the vesting conditions become probable in accordance with ASC 718.

The total equity-based compensation expense related to all of the Company's equity-based awards recognized for the years ended December 31, 2020, 2019 and 2018, was comprised as follows:

		Year ended December 31,						
		2020		2019		2018		
Cost of revenues	\$	2,221	\$	2,231	\$	1,261		
Research, development and clinical trials		18,125		7,570		4,709		
Sales and marketing		17,672		11,897		7,393		
General and administrative	_	37,703		30,718		26,483		
Total share-based compensation expense	\$	75,721	\$	52,416	\$	39,846		

As of December 31, 2020, unamortized share-based compensation costs amounted to \$96,346 and are expected to be recognized over a weighted average period of approximately 2.92 years.

The weighted average grant date exercise price of the Company's options granted during the years ended December 31, 2020, 2019 and 2018 were \$71.87, \$50.45 and \$23.73 per share, respectively.

The weighted average grant date fair values of the Company's options forfeited and cancelled during the years ended December 31, 2020, 2019 and 2018 were \$22.98, \$22.11 and \$15.09, respectively.

The aggregate intrinsic values for the options exercised during the years ended December 31, 2020, 2019 and 2018 were \$156,910, \$266,626 and \$57,813, respectively. The aggregate intrinsic value is calculated as the difference between the per share exercise price and the deemed fair value of the Company's ordinary shares for each share subject to an option multiplied by the number of shares subject to options at the date of exercise. The Company deemed the fair value of the Company's ordinary shares to be \$173.04, \$84.27 and \$33.48 per share as of December 31, 2020, 2019, and 2018, respectively.

The options outstanding as of December 31, 2020 are as follows:

Exercise price	Number of options outstanding	Weighted average remaining contractual term	Number of options exercisable	Weighted average remaining contractual term
\$		(years)		(years)
0.23 - 10.00	1,494,509	5.53	947,966	5.17
10.01 - 20.00	2,874,622	5.88	1,872,530	5.63
20.01 - 30.00	2,144,352	6.6	1,192,174	6.13
30.01 - 40.00	367,127	7.57	198,976	7.53
40.01 - 60.00	1,337,470	8.29	193,221	8.26
60.01 - 100.00	976,609	9.17	29,493	8.40
100.01 - 160.00	25,637	9.84		0.00
	9,220,326	7.28	4,434,360	5.94

Note 15: Financial expenses, net

The following table sets forth the Company's total financial expenses, net:

	Year ended December 31,					
	2020			2019		2018
Financial expenses:						
Interest expense	\$	(13,147)	\$	(13,718)	\$	(13,491)
Amortization of discount and issuance costs		(4,514)		(156)		(2,777)
Foreign currency transaction losses		_		(431)		(398)
Others		(389)		(338)		(242)
	\$	(18,050)	\$	(14,643)	\$	(16,908)
Financial income:						
Amortization of treasury bills premium	\$	1,316	\$	2,331	\$	1,986
Foreign currency transaction gains		2,648		_		_
Interest income		1,787		4,402		2,652
	\$	5,751	\$	6,733	\$	4,638
Total financial expenses, net	\$	(12,299)	\$	(7,910)	\$	(12,270)

Note 16: Basic and diluted net income (loss) per share

Basic net income (loss) per share is computed based on the weighted average number of ordinary shares outstanding during each period. Diluted net income per share is computed based on the weighted average number

of ordinary shares outstanding during the period, plus potential dilutive shares (deriving from options, RSUs, PSUs, convertible notes and the ESPP) considered outstanding during the period, in accordance with ASC 260-10, as determined under the treasury stock method.

The following table sets forth the computation of the Company's basic and diluted net loss per ordinary share:

	Year ended December 31,					
		2020		2019		2018
Net income (loss) attributable to ordinary shares as reported	\$	19,808	\$	(7,230)	\$	(63,559)
Net income (loss) used in computing basic net income (loss) per share	\$	19,808	\$	(7,230)	\$	(63,559)
Adjustment needed in calculating diluted net income (loss) per share		_		_		_
Net income (loss) used in computing diluted net income (loss) per share	\$	19,808	\$	(7,230)	\$	(63,559)
Weighted average number of ordinary shares used in computing basic net income (loss) per share	10	0,930,866	(97,237,549	,	91,828,043
Potentially dilutive shares that were excluded from the computation of basic net income (loss) per share:						
Options		6,967,554		_		_
Restricted share units		945,612	_		_	
ESPP		33,616			_	
Weighted average number of ordinary shares used in computing diluted net income (loss) per share	10	8,877,648	97,237,549		97,237,549 91,82	
Weighted anti-dilutive shares outstanding which were not included in the diluted calculation		1,307,762		10,230,982		9,341,735
Basic net income (loss) per ordinary share	\$	0.20	\$	(0.07)	\$	(0.69)
Diluted net income (loss) per ordinary share	\$	0.18	\$	(0.07)	\$	(0.69)

Note 17: Subcontractor

In certain markets and for certain key components, the Company is currently dependent upon sole source suppliers used in its delivery systems. The Company's management believes that in most cases other suppliers could provide similar components at comparable terms. A change of suppliers which requires FDA or other regulatory approval, however, could cause a material delay in manufacturing and a possible loss of sales, which could adversely affect the Company's operating results and financial position.

Note 18: Supplemental information

The following table presents long-lived assets by location:

	December 31,					
	2020			2019	2018	
United States	\$	11,868	\$	8,896	\$	8,289
Switzerland		2,849		3,067		2,513
Israel		4,370		2,753		2,236
Japan		1,230		999		632
Germany		1,075		729		1,054
Others		1,233		582		642
Total long-lived assets	\$	22,625	\$	17,026	\$	15,366

The Company's net revenues by geographic region, based on the patient's location are summarized as follows:

	Year ended December 31,					,
	2020			2019		2018
United States	\$	340,782	\$	232,805	\$	168,414
EMEA:						
Germany		93,264		86,564		67,849
Other EMEA		18,654		8,782		4,653
Japan		29,076		17,912		6,351
Greater China (1)		12,590		5,255		802
Total net revenues	\$	494,366	\$	351,318	\$	248,069

(1) For additional information, see Note 12.

Note 19: Selected quarterly financial information (Unaudited)

The following table sets forth selected financial information for the Company:

	2020							
				Three mor	nths	ended		
	December 31		September 30			June 30		March 31
Net revenues	\$	143,953	\$	132,660	\$	115,925	\$	101,828
Gross profit		115,817		104,265		90,451		77,332
Operating income (loss)		12,092		15,022		6,668		(3,381)
Net income (loss)		4,917		9,284		1,655		3,952
Basic net income (loss) per ordinary share	\$	0.05	\$	0.09	\$	0.02	\$	0.04
Weighted average number of ordinary shares used in computing basic net income (loss) per share	10	1,945,085	10	1,234,306	10	0,718,893	99	9,877,567
Diluted net income (loss) per ordinary share	\$	0.04	\$	0.09	\$	0.02	\$	0.04
Weighted average number of ordinary shares used in computing diluted net income (loss) per share	11	0,604,714	10	8,643,814	10	7,647,802	10	8,100,623

	2019							
				Three mor	nths e	nded		
	Dec	cember 31	Sep	tember 30		June 30	N	/larch 31
Net revenues	\$	99,234	\$	92,062	\$	86,713	\$	73,309
Gross profit		74,448		69,162		65,607		53,495
Operating income (loss)		153		3,855		1,196		(6,118)
Net income (loss)		4,260		1,930		(1,270)		(12,150)
Basic net income (loss) per ordinary share	\$	0.04	\$	0.02	\$	(0.01)	\$	(0.13)
Weighted average number of ordinary shares used in computing basic net income (loss) per share	99	,226,445	98	,485,519	96	,356,317	94	,811,282
Diluted net income (loss) per ordinary share	\$	0.04	\$	0.02	\$	(0.01)	\$	(0.13)
Weighted average number of ordinary shares used in computing diluted net income (loss) per share	107	7,911,519	107	7,604,578	96	,356,317	94	,811,282

	2018							
	Three months ended							
	December 31		September 30		June 30		М	arch 31
Net revenues	\$ (69,674	\$ 6	4,756	\$	61,514	\$	52,125
Gross profit	4	46,646	4	5,807		41,681		33,887
Operating income (loss)		(8,664)	(5,246)		(7,085)		(12,677)
Net income (loss)	(15,631)	(1	1,694)		(15,510)		(20,724)
Basic and diluted net income (loss) per ordinary share	\$	(0.17)	\$	(0.13)	\$	(0.17)	\$	(0.23)
Weighted average number of ordinary shares used in computing basic and diluted net income (loss) per share	93,08	83,298	92,91	1,375	91	,331,862	89,	985,612

Note 20: Subsequent event

In January 2021, the Company irrevocably elected to settle all conversions of Notes by a combination of cash and the Company's ordinary shares and that the cash portion per \$1,000 principal amount of Notes for all conversion settlements shall be \$1,000. Accordingly, from and after the date of the election, upon conversion of any Notes, holders of Notes will receive, with respect to each \$1,000 principal amount of Notes converted, cash in an amount up to \$1,000 and the balance of the conversion value, if any, in ordinary shares.

As a result of the early adoption of ASU 2020-06 on January 1, 2021, using the modified retrospective method, and the irrevocable election of the settlement method, the Company will eliminate the bifurcation of the debt and equity components of the Notes and the Notes will be presented, in their entirety, as a liability in long-term debt. The cumulative effect of reversing the discount amortization will be recognized as an adjustment to the opening balance of retained earnings and the convertible debt will not be included in the denominator when calculating diluted earnings per share.

ITEM 9. CHANGES IN AND DISAGREEMENTS WITH ACCOUNTANTS ON ACCOUNTING AND FINANCIAL DISCLOSURE

None.

ITEM 9A. CONTROLS AND PROCEDURES

(a) Evaluation of Disclosure Controls and Procedures

Our management, with the participation of our Chief Executive Officer and Chief Financial Officer, evaluated the effectiveness of our disclosure controls and procedures as of the end of the period covered by this Annual Report on Form 10-K. Based on that evaluation, the Chief Executive Officer and Chief Financial Officer concluded that our disclosure controls and procedures as of the end of the period covered by this Annual Report on Form 10-K have been designed and are functioning effectively to provide reasonable assurance that the information required to be disclosed by us in reports filed under the Securities Exchange Act of 1934 is recorded, processed, summarized and reported within the time periods specified in the SEC's rules and forms. We believe that a controls system, no matter how well designed and operated, cannot provide absolute assurance that the objectives of the controls system are met, and no evaluation of controls can provide absolute assurance that all control issues and instances of fraud, if any, within a company have been detected.

(b) Management's Annual Report on Internal Control over Financial Reporting

Management is responsible for establishing and maintaining adequate internal control over financial reporting as defined in Rules 13a-15(f) and 15d- 15(f) under the Exchange Act. Our internal control over financial reporting is a process designed to provide reasonable assurance regarding the reliability of financial reporting and the preparation of financial statements for external purposes in accordance with general accepted accounting principles. Because of its inherent limitations, internal control over financial reporting may not prevent or detect misstatements. Projections of any evaluation of effectiveness to future periods are subject to the risk that controls may become inadequate because of changes in conditions, or that the degree of compliance with the policies or procedures may deteriorate.

Our management assessed the effectiveness of our internal control over financial reporting as of December 31, 2020. In making this assessment, it used the criteria established in Internal Control- Integrated Framework (2013) issued by the Committee of Sponsoring Organizations of the Treadway Commission (COSO). Based on such assessment, management has concluded that, as of December 31, 2020, our internal control over financial reporting is effective based on those criteria.

(c) Attestation Report of the Registered Public Accounting Firm

The effectiveness of our internal control over financial reporting as of December 31, 2020, has been audited by Kost Forer Gabbay & Kasierer, a member of Ernst & Young Global, an independent registered public accounting firm, as stated in their attestation report, which is included herein.

(d) Changes in Internal Control over Financial Reporting

There have been no changes in our internal control over financial reporting during our most recent fiscal quarter that have materially affected, or are reasonably likely to materially affect, our internal control over financial reporting.

ITEM 9B. OTHER INFORMATION

On February 24, 2021, the Company and William Doyle, the Company's Executive Chairman, an amendment to his employment letter ("Amendment") dated May 16, 2016 (as amended, the "Agreement"), pursuant to which Mr. Doyle's business location for purposes of the definition of "Good Reason" in the Agreement has been changed from the Company's New York City location to the Company's Portsmouth, New Hampshire location. The Amendment also defers the vesting dates of certain of Mr. Doyle's restricted stock units from February and early March 2021 to March 31, 2021. The foregoing description of the Amendment and the Agreement does not purport to be complete and is qualified in its entirety by reference to the full text of the Amendment, filed as Exhibit 10.23 hereto and incorporated by reference herein.

PART III

ITEM 10. DIRECTORS, EXECUTIVE OFFICERS AND CORPORATE GOVERNANCE

The information concerning our executive officers required by this Item 10 is provided under the caption "Information about our Executive Officers" in Part I hereof.

The remaining information required by Item 10 is incorporated herein by reference to the information contained under the captions "Proposal 1 — Election of Directors," "Corporate Governance," "Delinquent Section 16(A) Reports" and "Proposal 2 – Approval and Ratification of Appointment of Independent Registered Public Accounting Firm" in our definitive proxy statement related to the 2021 annual meeting of shareholders.

ITEM 11. EXECUTIVE COMPENSATION

The information required by this Item 11 is incorporated by reference to the information contained under the caption "2020 Director Compensation," "Compensation Discussion and Analysis — Executive Compensation" and "Compensation Committee Report" in our definitive proxy statement related to the 2021 annual meeting of shareholders.

ITEM 12. SECURITY OWNERSHIP OF CERTAIN BENEFICIAL OWNERS AND MANAGEMENT AND RELATED STOCKHOLDER MATTERS

The information required by Item 12 regarding the ownership of our ordinary shares is incorporated by reference to the information contained under the caption "Information About Stock Ownership — Security Ownership of Certain Beneficial Owners And Management" in our definitive proxy statement related to the 2021 annual meeting of shareholders.

The information required by Item 12 with respect to securities authorized for issuance under our equity compensation plans is provided under the caption "Equity Compensation Plan Information" in Part II, Item 5 hereof.

ITEM 13. CERTAIN RELATIONSHIPS AND RELATED TRANSACTIONS, AND DIRECTOR INDEPENDENCE

The information required by Item 13 is incorporated by reference to the information contained under the captions "Proposal 1 – Election of Directors," "Corporate Governance," and "Certain Relationships and Related Party Transactions" in our definitive proxy statement related to the 2021 annual meeting of shareholders.

ITEM 14. PRINCIPAL ACCOUNTING FEES AND SERVICES

The information required by Item 14 is incorporated by reference to the information contained under the caption "Proposal 2 – Approval and Ratification of Appointment of Independent Registered Public Accounting Firm" in our definitive proxy statement related to the 2021 annual meeting of shareholders.

PART IV

ITEM 15. EXHIBITS AND FINANCIAL STATEMENT SCHEDULES

(a) DOCUMENTS FILED AS PART OF THIS REPORT

The following is a list of our consolidated financial statements and our subsidiaries and supplementary data included in this Annual Report on Form 10-K under Item 8 of Part II hereof:

1. FINANCIAL STATEMENTS AND SUPPLEMENTAL DATA

Report of Independent Registered Public Accounting Firm.

Consolidated Balance Sheets as of December 31, 2020, 2019 and 2018.

Consolidated Statements of Operations for the years ended December 31, 2020, 2019 and 2018.

Consolidated Statement of Comprehensive Loss for the years ended December 31, 2020, 2019 and 2018.

Consolidated Statements of Shareholders' Equity for the years ended December 31, 2020, 2019 and 2018.

Consolidated Statements of Cash Flows for the years ended December 31, 2020, 2019 and 2018.

Notes to Consolidated Financial Statements.

2. FINANCIAL STATEMENT SCHEDULES

Schedules are omitted because they are not applicable or are not required, or because the required information is included in the consolidated financial statements or notes thereto.

(b) EXHIBITS

The following is a list of exhibits filed as part of this Annual Report on Form 10-K. Where so indicated by footnote, exhibits that were previously filed are incorporated by reference. For exhibits incorporated by reference, the location of the exhibit in the previous filing is indicated.

EXHIBIT INDEX

Exhibit	xhibit		Incorporated by Reference				
Number	Exhibit Description	Form	Date	Number	Herewith		
3.1	Memorandum of Association	S-1/A	9/21/15	3.3			
3.2	Amended and Restated Articles of Association	8-K	6/6/18	3.2			
4.1	Description of the Registrant's Securities Registered Pursuant to Section 12 of the Securities Exchange Act of 1934	10-K	2/27/20	4.1			
4.2	Eleventh Amended and Restated Investors Rights Agreement, dated June 1, 2015	DRS	6/24/15	4.2			
4.3	Tenth Amended and Restated Registration Rights Agreement, dated June 1, 2015	DRS	6/24/15	4.3			
4.4	Indenture, dated November 5, 2020, between NovoCure Limited. and U.S. Bank National Association	8-K	11/5/20	4.1			

Exhibit		Incorpo	orated by Re	eference	Filed
Number	Exhibit Description	Form	Date	Number	Herewith
4.5	Form of 0% Convertible Senior Note due 2025 (included in Exhibit 4.4)	8-K	11/5/20	4.2	
10.1	Credit Agreement dated November 6, 2020 among NovoCure Limited, the subsidiary borrowers party thereto, the lenders party thereto and J.P. Morgan Chase Bank, N.A., as administrative agent	8-K	11/9/20	10.1	
10.2	License and Collaboration Agreement, dated as of September 10, 2018, between NovoCure Limited and Zai Lab (Shanghai) Co., Ltd.	10-Q	10/25/18	10.2	
10.3	Settlement Agreement with the Technion, dated February 10, 2015	DRS/A	8/11/15	10.13	
10.4	2003 Share Option Plan#	DRS	6/24/15	10.3	
10.5	2013 Share Option Plan#	DRS	6/24/15	10.4	
10.6	2015 Omnibus Incentive Plan#	S-1/A	9/21/15	10.5	
10.7	Director Compensation Plan#	S-1/A	9/21/15	10.14	
10.8	Employee Share Purchase Plan#	S-1/A	9/21/15	10.15	
10.9	Form of Non-Qualified Stock Option Agreement pursuant to the 2015 Omnibus Incentive Plan (U.S. individuals)#	S-1/A	9/21/15	10.17	
10.10	Form of Incentive Stock Option Agreement pursuant to the 2015 Omnibus Incentive Plan (U.S. individuals)#	S-1/A	9/21/15	10.18	
10.11	2015 Omnibus Incentive Plan, including 2015 Omnibus Incentive Plan Sub-Plan for Grantees Subject to Israeli Taxation and 2015 Omnibus Incentive Plan Sub-Plan for Switzerland#	8-K	12/22/15	10.1	
10.12	Form of Incentive Stock Option Agreement pursuant to the 2015 Omnibus Incentive Plan for use in connection with the 2015 Omnibus Incentive Plan Sub-Plan for Grantees Subject to Israeli Taxation (non-102(b) grants)#	8-K	12/22/15	10.2	
10.13	Form of Incentive Stock Option Agreement pursuant to the 2015 Omnibus Incentive Plan for use in connection with the 2015 Omnibus Incentive Plan Sub-Plan for Grantees Subject to Israeli Taxation (102(b) grants)#	8-K	12/22/15	10.3	
10.14	Form of Stock Option Award Agreement based on the 2015 Omnibus Incentive Plan for use in connection with the 2015 Omnibus Incentive Plan Sub-Plan for Switzerland#	8-K	12/22/15	10.4	
10.15	Form of Incentive Stock Option Agreement pursuant to the 2015 Omnibus Incentive Plan for use in Japan#	8-K	12/22/15	10.5	
10.16	Form of Stock Option Award Agreement based on the 2015 Omnibus Incentive Plan for use in Germany#	10-K	3/1/16	10.25	
10.17	Form of Incentive Stock Option Agreement pursuant to the 2015 Omnibus Incentive Plan#	8-K	5/12/17	10.1	
10.18	Form of Non-Qualified Stock Option Agreement pursuant to the 2015 Omnibus Incentive Plan#	8-K	5/12/17	10.2	
10.19	Form of Incentive Stock Option Agreement pursuant to the NovoCure Limited 2015 Omnibus Incentive Plan – Form of Performance Option Agreement for Israel#	8-K	4/4/18	10.1	
10.20	NovoCure Limited Policy on Recoupment of Incentive Compensation#	8-K	8/1/17	99.1	

Exhibit	exhibit		orated by Re	eference	Filed
Number	Exhibit Description	Form	Date	Number	Herewith
10.21	Form of Indemnification Agreement	8-K	3/22/16	10.1	
10.22	Employment Agreement, dated as of May 11, 2016, by and between Novocure USA LLC and William F. Doyle#	8-K	5/13/16	10.1	
10.23	Amendment #1 to Employment Agreement between Novocure USA LLC and William F. Doyle dated February 24, 2021#				X
10.24	Israeli SubPlan to the NovoCure Limited Employee Share Purchase Plan#	8-K	6/30/16	10.1	
10.25	Non-Employee Director Compensation Program#	10-Q	7/25/19	10.1	
10.26	Employment Agreement, dated as of October 10, 2016, by and between NovoCure (Israel) Ltd. and Asaf Danziger#	8-K	10/14/16	10.1	
10.27	Employment Agreement, dated as of October 10, 2016, by and between Novocure USA LLC and Wilhelmus Groenhuysen#	8-K	10/14/16	10.2	
10.28	Amended and Restated Employment Agreement dated as of September 1, 2020 by and between Novocure USA LLC and Wilhelmus Groenhuysen#	8-K	8/13/20	10.1	
10.29	Employment Agreement, dated as of October 10, 2016, by and between NovoCure USA LLC and Michael J. Ambrogi#	8-K	10/14/16	10.3	
10.30	Amended and Restated Employment Agreement, dated as of September 1, 2002, by and between NovoCure USA LLC and Michael J. Ambrogi#	8-K	8/13/20	10.30	
10.31	Employment Agreement, dated as of September 1, 2020, by and between NovoCure USA LLC and Ashley Cordova#	8-K	8/13/20	10.2	
10.32	Employment Agreement, dated as of July 25, 2018, between Novocure USA LLC and Pritesh Shah#	10-Q	10/25/18	10.1	
10.33	Form of Restricted Share Unit Award Notice pursuant to the 2015 Omnibus Incentive Plan – Form of Agreement for USA#	10-K	2/23/17	10.28	
10.34	Form of Restricted Share Unit Award Notice pursuant to the 2015 Omnibus Incentive Plan – Form of Agreement for Israel#	10-K	2/23/17	10.29	
10.35	Form of Restricted Share Unit Award Notice pursuant to the 2015 Omnibus Incentive Plan – Form of Agreement for Switzerland#	10-K	2/23/17	10.30	
10.36	Form of Restricted Share Unit Award Notice pursuant to the 2015 Omnibus Incentive Plan – Form of Agreement for Japan#	10-K	2/23/17	10.31	
10.37	Form of Restricted Share Unit Award Notice pursuant to the 2015 Omnibus Incentive Plan – Form of Agreement for Germany#	8-K	4/4/18	10.2	
10.38	Form of Performance-Based Share Unit Award for Executive Chairman and Chief Executive Officer#	8-K	3/6/20	10.1	
10.39	Form of Performance-Based Share Unit Award for Certain Executive Officers#	8-K	3/6/20	10.2	
10.40	First Addendum dated June 9, 2020 to License and Collaboration Agreement, dated as of September 10, 2018, between NovoCure Limited and Zai Lab (Shanghai) Co., Ltd.**				Х
21	Subsidiaries				X

Exhibit		Incorpo	rated by R	eference	Filed
Number	Exhibit Description	Form	Date	Number	Herewith
23.1	Consent of Independent Registered Public Accounting Firm				X
31.1	Certification of Principal Executive Officer Required Under Rule 13a-14(a) and 15d-14(a) of the Securities Exchange Act of 1934, as amended				X
31.2	Certification of Principal Financial Officer Required Under Rule 13a-14(a) and 15d-14(a) of the Securities Exchange Act of 1934, as amended				X
32.1*	Certification of Principal Executive Officer Required Under Rule 13a-14(b) of the Securities Exchange Act of 1934, as amended, and 18 U.S.C. §1350				X
32.2*	Certification of Principal Financial Officer Required Under Rule 13a-14(b) of the Securities Exchange Act of 1934, as amended, and 18 U.S.C. §1350				X
101.INS	Inline XBRL Instance Document				Χ
101.SCH	Inline XBRL Taxonomy Extension Schema Document				Χ
101.CAL	Inline XBRL Taxonomy Extension Calculation Linkbase Document				Χ
101.DEF	Inline XBRL Taxonomy Extension Definition Linkbase Document				Χ
101.LAB	Inline XBRL Taxonomy Extension Label Linkbase Document				Χ
101.PRE	Inline XBRL Extension Presentation Linkbase Document				Χ
104	Cover Page Interactive Data File (formatted as Inline XBRL and contained in Exhibit 101)				Χ

^{*} The certifications attached as Exhibits 32.1 and 32.2 that accompany this Annual Report on Form 10-K are not deemed filed with the Securities and Exchange Commission and are not to be incorporated by reference into any filing of NovoCure Limited under the Securities Act of 1933, as amended, or the Securities Exchange Act of 1934, as amended, whether made before or after the date of this Form 10-K, irrespective of any general incorporation language contained in such filing.

This Annual Report on Form 10-K includes trademarks of NovoCure Limited and other persons. All trademarks or trade names referred to herein are the property of their respective owners.

ITEM 16. FORM 10-K SUMMARY

None.

[†] Confidential treatment has been granted for certain information set forth in this exhibit. Such information has been omitted and filed separately with the Securities and Exchange Commission.

[#] Compensation plans and arrangements for executive officers and others.

^{**} Portions of the referenced exhibit have been omitted pursuant to Item 601(b)(10) of Regulation S-K

SIGNATURES

Pursuant to the requirements of Section 13 or 15(d) of the Securities Exchange Act of 1934, the registrant has duly caused this report to be signed on its behalf by the undersigned, thereunto duly authorized.

Date: February 25, 2021

NovoCure Limited

By: /s/ Asaf Danziger

Asaf Danziger

Chief Executive Officer

Pursuant to the requirements of the Securities Exchange Act of 1934, this report has been signed below by the following persons on behalf of the Registrant and in the capacities and on the dates indicated.

Date:	Signature	Title
February 25, 2021	/s/ Asaf Danziger Asaf Danziger	Chief Executive Officer and Director (Principal Executive Officer)
February 25, 2021	/s/ Ashley Cordova Ashley Cordova	_ Chief Financial Officer (Principal Financial and Accounting Officer)
February 25, 2021	/s/ William F. Doyle William F. Doyle	Executive Chairman and Director
February 25, 2021	/s/ Jeryl L. Hilleman Jeryl L. Hilleman	Director
February 25, 2021	/s/ David T. Hung David T. Hung	_ Director
February 25, 2021	/s/ Kinyip Gabriel Leung Kinyip Gabriel Leung	_ Director
February 25, 2021	/s/ Martin J. Madden Martin J. Madden	Director
February 25, 2021	/s/ Sherilyn D. McCoy Sherilyn D. McCoy	Director
February 25, 2021	/s/ Timothy J. Scannell Timothy J. Scannell	Director
February 25, 2021	/s/ William A. Vernon William A. Vernon	_ Director